

## FINGER TIP INFORMATION-

OFFICE ADDRESS — 6116 North Central Expressway • Dallas, Texas 75206 OFFICE TELEPHONE — 369-3211 (Area Code 214) HOME FIELD — Cotton Bowl (Capacity: 72,132) COLORS — Royal Blue, Metallic Blue and White

### TICKET INFORMATION

Reserved Seats — \$7.00 General Admission — \$5.00 Student Tickets — \$1.00

## COWBOY TICKET OUTLETS

DALLAS — ALL JAS. K. WILSON STORES (1515 Main St., Downtown, Big Town Shopping Center, Highland Park Village, Northpark, Wynnewood Village). ALL REYNOLDS PENLAND STORES (1526 Main St., Downtown, Casa Linda, North Town Mall, Preston Center). GUS ROOS (Republic National Bank Bldg.).

COWBOYS TICKET OFFICE (6116 N. Central Expressway).

FORT WORTH - CENTRAL TICKET AGENCY (Texas Hotel Lobby).

IRVING - GARRETT CHEVROLET (503 E. Irving Blvd.).

RICHARDSON - SUN REXALL DRUGS (Richardson Hts. Village).

## - INDEX -

#### COWBOYS

Attendance
Coaches
Directory
Draft List (1961-1969)
Eastern Conference Playoff
History (Roster)
History (Team)
Honors; Cowboys
Longest Plays
Management
NFL Playoff Bowl75
Opponents, 1969
Players Biographies
Roster, All-Time
Roster, 1969 Center Spread
Source, Colleges
Pre-Season Results
Records
Results, By Year
Results, 1700
Road Itinerary
PHONE

Schedule,	1969														1	Ľ
Statistical	Hist	tory				਼						i.			.77	7
Statistical	Lea	ders,	1	All	-	Ti	m	ie.					8	0	-81	Ľ
Statistical																
Statistics,	196	8		ē.,			١.		 				7	2	-73	3
Television																
Training (																

### NATIONAL FOOTBALL LEAGUE

Alignment,	1969																				.45
All-League	Team.	1	96	8			2	Ç.		2		1		2				2	2	5	103
All-Star Ga	me	0			d,	Č.	ŝ	2		i.		3		2		ŝ	ā	ŝ	į.	ŝ,	102
Championsh	ip Game	S				1	Ĩ			2											102
Draft, No.	1 Choir	09	e S			Ċ	ċ	ŝ	8	ĵ,	Ì.	3		1	į.	î	ľ	ŝ	1	ŝ	95
NFL-AFL C	hampion	sh	ip	G	a	'n	ie	ſ							1	J		j	Ĵ		102
Playoff Boy	NI					9		2	2	2	1	1	1	1	1	1	ſ	•	ì	1	102
Pro Bowl						Ċ	Ĵ	2		ŝ.	3	Ċ,	1		ĵ.	i.	1	0	î	î	102
Results, 19	968						ĩ	2	Ì	n	i	d	e	1	B	à	c	k	1	ċ	over
Schedule, 1	1969	0				1	0	0				7	5	s.	B	a	c	k		č	over
Standings,	1968											Ĵ.				7	ĩ			ũ	.86
Statistical	Leaders		1	96	8	Ê	1			i.	Č,	ŝ.	Ċ,	1	0	1	1	1	¢	Ŕ	-97
Statistical																					
	Constant and the second se																				

### PHONE NUMBERS -

Bears	(312) 332-5400	Forty-Niners (415) 771-1149	Saints (504) 524-1421
Browns	(216) 696-5555	Giants (212) 582-7272	Steelers (412) 391-1200
Cardinals	(314) 421-0777	Lions (313) 965-6644	Vikings (612) 866-3601
Colts	(301) 685-6400	Packers (414) 494-2351	NFL Office (212) 582-5265
Eagles	(215) 382-5000	Rams (213) 277-4700	Jets (212) 421-6600
Falcons	(404) 688-8684	Redskins (202) 296-1456	Oilers (713) 748-2780

12m

# 1969 Schedule

## **PRE-SEASON GAMES**

#### TIME LOCAL (DALLAS) DATE OPPONENT SITE Los Angeles at Los Angeles, 8:05 P.M. PDT (10:05 P.M.) Fri., Aug. 8 San Francisco at San Francisco, 1:05 P.M. PDT (3:05 P.M.) Sun., Aug. 17 Sat, Aug. 23 GREEN BAY at Dallas, 8:00 P.M. CDT Houston Oilers at Houston, 8:00 P.M. CDT Thurs., Aug. 28 NEW YORK JETS at Dallas, 8:00 P.M. CDT Sat., Sept. 6 Sun., Sept. 14 BALTIMORE at Dallas, 8:00 P.M. CDT LEAGUE GAMES S

'n

l

Sun., Sept. 21	ST. LOUIS at Dallas, 1:30 P.M. CDT
Sun., Sept. 28	New Orleans at New Orleans, 1:30 P.M. CDT
Sun., Oct. 5	Philadelphia at Philadelphia, 1:15 P.M. EDT (12:15 P.M.)
Sun., Oct. 12	Atlanta at Atlanta, 1:30 EDT (12:30 P.M.)
Sun., Oct. 19	PHILADELPHIA at Dallas, 1:30 P.M. CDT
Mon., Oct. 27	NEW YORK at Dallas, 8:30 P.M. CST
Sun., Nov. 2	Cleveland at Cleveland, 1:30 P.M. EST (12:30 P.M.)
Sun., Nov. 9	NEW ORLEANS at Dallas, 1:30 P.M. CST
Sun., Nov. 16	Washington at Washington, 1:15 P.M. EST (12:15 P.M.)
Sun., Nov. 23	Los Angeles at Los Angeles, 1:00 P.M. PST (3:00 P.M.)
Thurs., Nov. 27°	SAN FRANCISCO at Dallas, 5:00 P.M. CST
Sun., Dec. 7	Pittsburgh at Pittsburgh, 1:15 P.M. EST (12:15 P.M.)
Sat., Dec. 13	BALTIMORE at Dallas, 2:00 P.M. CST
Sun., Dec. 21	WASHINGTON at Dallas, 1:00 P.M. CST
*Thanksgiving Day	

## 1969 TRAINING CAMP DATA

LOCATION:	California Lutheran College, Mountclef Village, Thousand Oaks, California 91360
REPORTING DATES:	Rookies report July 11th Quarterbacks report July 13th Veterans report July 18th After August 17, at home in Dallas
PHONE NUMBERS:	July 11th to August 17 — Thousand Oaks, California         School Switchboard       (805) 495-2181         Tex Schramm       (805) 495-1903         Al Ward       (805) 495-1907         Curt Mosher       (805) 495-1901         Tom Hardin       (805) 495-1905         Gil Brandt       (805) 495-1912         Tom Landry       (805) 495-1914
TWX NO:	910-336-1268

## DALLAS COWBOYS CLUB DIRECTORY


CLINT W. MURCHISON, JR.	
TEXAS E. SCHRAMM (363-6665)	President & General Manager
AL WARD (231-2916)	Assistant General Manager
CURT MOSHER (231-2916)	Director of Public Relations
TOM HARDIN (369-6555)	Business Manager
KAY LANG (823-7849)	Ticket Manager
GIL BRANDT (352-6611)	Player Personnel Director
BOB GRIFFIN (279-3717) Assista	
BUCKO KILROY, RED HICKEY, DICK MAN	SPERGER,
BILL TAYLOR, JIM GARRETT	Player Scouts
DON COCHREN (231-2403)	Trainer
LARRY GARDNER (351-6376)	Trainer
JACK ESKRIDGE	
MRS. DEE BROCK	
JIM SKINNER	Halftime Entertainment
DR. MARVIN P. KNIGHT	Team Physician

## COACHING STAFF

TOM LANDRY, Head Coach ERMAL ALLEN, Offensive Backfield JIM MYERS, Offensive Line RAYMOND BERRY, Offensive End RAY RENFRO, Pass Offense BOBBY FRANKLIN, Defensive Backfield ERNIE STAUTNER, Defensive Line JERRY TUBBS, Linebacker

## **BOARD OF DIRECTORS**

Amon Carter, Jr. Leo F. Corrigan, Jr. J. Howard Edmondson W. R. Hawn James J. Ling Paul Middleton Clint Murchison, Jr. Texas E. Schramm Field Scovell Max Thomas Robert F. Thompson T. L. Wynne, Jr.



## THE MANAGEMENT



MURCHISON

SCHRAMM

The Dallas Cowboys are owned by a former 130-pound halfback for Massachusetts Institute of Technology.

The Cowboys are run by a former sports writer.

This combination has, while nursing along an expansion team until it became a division champion, proved to be a most effective combination.

The ex-halfback is Clint Murchison, Jr., the wealthy Dallas businessman, who originally served as president of the club. He is still chairman of the board.

Texas E. Schramm is the former sportswriter who served as vicepresident and general manager until being named president two years ago.

There are few better qualified club presidents than the California native, who has become recognized as one of the most progressive administrators in professional sports.

Schramm holds a BA degree in Journalism from the University of Texas, acquired between 1939 and 1947 with timeout for a fourvear hitch in the Air Transport Command where he made Captain.

While still in school, Schramm was a member of the sports staff of the Austin American Statesman and later sports editor.

In 1947 he joined the Los Angeles Rams as publicity director, and in a 10-year career there, rose to general manager.


He left the Rams to join Columbia Broadcasting System as Assistant Director of Sports in 1957 and was there until summoned by Murchison and Bedford Wynne to guide the Cowboys.

One of his major assets is to be a sound judge of men. It was Schramm who brought Pete Rozelle into pro football as publicity man for the Rams.

Aside from the development of the Cowboys, perhaps his major achievements have been his work with scouting systems, both with the Rams and Cowboys, and the merger of the NFL and AFL.

It was Schramm and Lamar Hunt, owner of the Kansas City Chiefs, who handled all of the preliminary negotiations for the merger.

## THE COACH



It is difficult to picture youthful, imaginative Dallas Cowboys coach Tom Landry as the elder statesman of the National Football League coaches.

But his nine-year tenure with the Cowboys, the first and only coach the club has had, earns him that title. There are two — Sid Gillman of San Diego and Hank Stram of Kansas City — who have the same billing in the American Football League.

And in these nine years Landry has turned an expansion team — a team without benefit of a first year draft — into one of the NFL's powers.

After the humble beginning, the Cowboys turned the corner in 1965 and finished 7-7. Since that time there have been two Eastern Conference championships and one Capitol Division title and twice the Cowboys have been to the brink of the NFL championship, losing by the narrowest of margins to Green Bay in title games of 1966 and 1967.

And he has accomplished this with basic defensive concepts which he helped refine himself while with the New York Giants, and with multiple offense techniques which stamp the Cowboys as the most explosive and exciting team in the league.

The Cowboys finished as high as second in team offense in 1962 and second in team defense in 1964, but it was last year the Cowboys enjoyed their finest total effort while winning 12 of 14 games. The offense ranked first and the defense third in the NFL.

Despite the success there are goals which must be reached before Tom can begin to enjoy the measure of satisfaction he deserves. The championship, of course, is the ultimate. Another is a statistical pebble in his shoe. The circumstance of expansion has made it difficult to become a plus .500 coach. Tom's regular season record is 56-63-5 and an 11-3 season would rectify that.

It would be fitting if this were the season as Landry will be celebrating his 20th anniversary in professional football. And it is even more fitting that when the Cowboys do win that Tom should be the field architect as he is a native Texan.

Tom was born in Mission, Texas, in 1924 and became an all-Regional fullback prior to enrolling at the University of Texas.

He was at Texas only one semester before going into the Air Force. He spent the bulk of his service time in England where he flew 30 missions as a B-17 pilot for the Eighth Air Force.

Following his discharge in November of 1945, Tom returned to Following his discharge in November of 1945, Tom returned to Texas where he carved out a solid scholastic and football career for the Longhorns. His stay there was marked by some of the strongest teams in Texas' history. He was co-captain his senior year and second team all-Southwest Conference his junior year. Landry was a mainstay on the Longhorn teams which whipped Alabama in the 1948 Sugar Bowl, 27-7, and Georgia in the 1949 Orange Bowl, 41-28.

In 1949 Landry joined the old New York Yankees, playing halfback, both offensively and defensively. When the two leagues merged in 1950, Landry began his long association with the Giants and began building the solid reputation he holds today.

He was an active player from 1950 through 1953 and player-coach in 1954 and 1955, handling the Giants' defense. As a player, he was a defensive halfback in Steve Owens' famed umbrella pass defense, and he played it well enough to be named to the All-Pro defensive team in 1954. In 1956 he retired as a player and became the fulltime defensive coach.

The Giants enjoyed some of their greatest successes during Landry's stay with them. They lost a playoff to Cleveland in 1950 for the Eastern Division championship. In 1956, Landry's first year as a full-time coach, the Giants won the world championship in a 47-7 rout over the Chicago Bears. They won the division title in 1958 and 1959, after which Giant head coach, Jim Lee Howell called Landry "the best defensive coach in the business." During Landry's tenure as full-time defensive coach, the Giants fashioned a 33-14-1 record in regular league play.

Before moving here, he lived in Houston during the off-season. Landry received an industrial engineering degree from University of Houston in 1952 and was employed there as an engineer.

Landry enters his 20th professional football season this year and the way his contract reads, he'll still be with the Cowboys when he enters his 25th season. On February 5, 1964, Cowboys' owner, Clint Murchison, Jr., announced he had signed Landry to a contract running through the 1974 season. It was the longest contract in the history of pro sports, as well as newsmen could determine.

"It's in line with my philosophy that when you get a good man you want to hold on to him," Murchison explained.

Tom devotes what little non football and family time he has in the off-season to work with the Fellowship of Christian Athletes.

At Texas Tom met his wife, Alicia, and they were married in January, 1949, four months before he received a bachelor of business administration degree. They have three children, Tom, Jr., Kitty and Lisa. Young Tom is attending Duke on a football scholarship.

## THE ASSISTANTS



ALLEN

BERRY

FRANKLIN

## ERMAL ALLEN Offensive Backfield Coach

Ermal Allen joined the Cowboys in 1962 after 14 years as a coach at his alma mater, Kentucky, and in his first Dallas season the Cowboys ranked second in the NFL in total offense, touchdowns and points scored.

He quarterbacked the Wildcats in his undergraduate days ('39-'41) and was a member of the Fort Benning and Army All-Star teams during World War II and a defensive back with the Cleveland Browns in 1947.

Returning to Kentucky, he worked under Bear Bryant from 1948 through 1953 and under Blanton Collier from 1954 through 1961.

Allen, 48, earned three letters each in football, basketball and golf in college. He won the Southern Amateur in 1938 and was Kentucky State Amateur champion in 1955 when he defeated Bobby Nichols in the semifinals, and again in 1958 when he defeated Frank Beard in the finals.

Allen and his wife, Allie, are grandparents, thanks to their son Ken, a former halfback for Georgia Tech. They have two other children, Mrs. Pat Cunningham, and Amy, 14.

## RAYMOND BERRY Offensive End Coach

The all-time great receiver in the NFL, Berry is in his second season as a Cowboys assistant. Prior to last year, his coaching experience had been assisting former head coach John Bridgers in Baylor's spring workouts for several seasons.

Berry, 35, grew up in Paris, Texas. He was a star at SMU before joining the Baltimore Colts where he was to team with Johnny Unitas to form the deadly passing duo. A three-time All-Pro, he caught 631 passes for 68 touchdowns.

In back-to-back seasons in 1960 and 1961 he caught 74 passes for 1298 yards and 75 passes for 873 yards.

Berry and his wife, Sally, have two children, Suzanne, 5 and Mark Raymond 3.

## **BOBBY FRANKLIN Defensive Backfield Coach**

Bobby, who came to the Cowboys in 1968 after one season of coaching experience as an assistant at Georgia Tech, now has a year of NFL coaching experience under his belt to go with an excellent playing background.

A native of Clarksdale, Mississippi, he was a multisport star as a prep. He attended Ole Miss where he was the regular quarterback under Johnny Vaught for his two final years. The Rebels played in

three bowls during his stay. Drafted 11th by Cleveland in 1960, he was a regular in the secondary for three years and a sometimes starter thereafter in a career that. went through the 1966 season.

He is married to the former Beth Koehler of Tunica, Mississippi. They have one son, Bobby Ray, Jr., 7.

## JIM MYERS

## **Offensive Line Coach**

A long-time coach in the collegiate ranks, Myers joined the Cowboys in 1962 after four years as head coach and athletic director at Texas A&M.

He was an assistant coach at Wofford College, Vanderbilt and

UCLA and head coach at Iowa State before going to Texas A&M. The 46-year-old Myers played his college ball at Tennessee ('41-'42 and '46) and Duke ('43). While at Duke in the Marine V-12 program, he was named All-Southern Conference guard.

Between his time at Duke and the return to Tennessee, Jim served in the Marine Corps and was discharged a captain. Jim and his wife, Carolyn, have three daughters and two grandchildren. Their daughters are Mrs. Harrison Jones, Mrs. Michael Daly, and Carol, 19, who attends North Texas.

## **RAY RENFRO**

## Pass Offense Coach

Ray brought with him a solid background of playing and coaching experience when he joined the Cowboys in 1968. Prior to joining the Cowboys he had last been with Washington as offense coach. The Redskins had the best passing game in the league that year.

He also coached at Detroit after wrapping up his 12-year playing career at Cleveland where he saw duty both as a running back and flanker, although he was used exclusively as a flanker after 1959. He was All-Pro six times.

The 39-year-old Whitesboro, Texas, native was a small college All-American at North Texas where he averaged 7.7 yards per carry and was a 9.5 sprinter.

Renfro and his wife, the former Sandra Clarke of Fort Worth. have three children, Mike 14, Mark 12 and Mitch 10. He makes his home in Fort Worth where he has a dry cleaning establishment.



## ERNIE STAUTNER

### Defensive Line Coach

Ernie Stautner joined the Cowboys staff in 1966 after a season with the Washington Redskins, preceded by two years as playercoach with the Pittsburgh Steelers.

One of the most honored and popular interior linemen of modern times, Ernie was voted into the Pro Football Hall of Fame this year immediately after becoming eligible. He played 15 years with the Steelers as a 235-pound defensive tackle and appeared in nine Pro Bowl games. He was All-Pro in 1958 and 1959, and, along with former roommate Bobby Layne, is something of a legend in Pittsburgh.

Stautner played four seasons with Boston College after completing a 1943-46 hitch with the Marines.

He and his wife, Helen, have three children: Joseph Robert, 14; Teresa Anne, 13; Carol Anne, 8.

## JERRY TUBBS

## Linebacker Coach

Jerry became a full time coach in 1968 after serving two seasons as a player-coach for the Cowboys. The 34-year-old Breckenridge, Texas, native spent 11 seasons as an active pro after an outstanding collegiate career at Oklahoma.

Tubbs was a three-year regular for Bud Wilkinson and the recipient of the Walter Camp Award as the nation's outstanding player following his senior season in 1956.

He was drafted No. 1 by the Chicago Cardinals, but went to the San Francisco 49ers on waivers a year later. He was one of the 36 original Cowboys and played as a regular for six seasons, making All-Pro in 1962.

Jerry and his wife, Marlene, have two children, Alan, 11, and Kayla Lynn, 6.

## GIL BRANDT — Player Scouting Director

Gil, who has headed the Cowboys scouting department since the formation of the club, is generally recognized to be leader in his field.

The 35-year-old Milwaukee native is moving into his 15th season of hunting professional football talent, his 11th year on a fulltime basis.

After his graduation from the University of Wisconsin in 1954, Gil scouted on a part-time basis for the Los Angeles Rams from 1955 until 1957. And part of that time he was a baby photographer in Milwaukee.

Under Brandt's direction the Cowboys have topped all clubs in the signing of free agents who made the grade, including some basketball players.

## DON COCHREN — Trainer

Don Cochren joined the Cowboys in June 1965 after one year as head trainer at the University of New Hampshire.

A graduate of Purdue University who gained his physical therapy certificate from Pennsylvania, the 37-year-old Cochren spent two years as trainer at Case Institute in Cleveland and four years as trainer of the Toronto Argonauts of the Canadian football league. He also spent two years as a physical therapy officer in the Air Force.

Don and his wife, Imogene, have three children, Diana, 12, Mickey, 10, and David, 9.

## LARRY GARDNER — Trainer

When Larry, 30, joined the Cowboys in 1965, it wasn't the first time he'd been in Texas. The McNeese State alum had graduated from the Hermann Hospital School of Physical Therapy at the Texas Medical Center in Houston in 1962.

He spent two years at the University of California, with time out for a six-month tour of duty in the Army, before becoming football trainer at Stanford University in 1964.

Larry was named secretary of the Professional Football Trainers Assn., during the off season.

Gardner was born in Lake Charles, La., and attended school in Sulphur, La. He is married to the former Carol Burden. They have one daughter, Mimi Carol, 3, and Matthew James, 1.

## JACK ESKRIDGE — Equipment Manager

A basketball player who holds one Kansas University scoring record that even Wilt Chamberlain never bettered, Jack Eskridge has been in most every phase of athletics since graduating from high school in Independence, Mo.

The 43-year-old Kansas City, Kan., native played pro basketball for two seasons (1949-50) with the Chicago Stags and Indianapolis Jets of the NBA, after playing at Kansas in 1946-47-48. He also coached five years in Iowa and Kansas high schools and five years at Kansas University. He joined the Cowboys for their first season in 1960.

Eskridge's KU basketball record: He scored 30 points in a half.



ANDRIE, GEORGE

**Defensive End** 

Marquette

### Ht: 6-7 Wt: 250 Born: 4-20-40 8th Year (D-6 for '62)

**PRO:** Andrie, along with sidekick Bob Lilly, has opened a football school for kids. At the opening, Andrie was reflecting on his play as a youngster: "What I remember is how the little guys kept running around me. I always thought I was just as fast and quick as any of the other kids. What I was, was bigger, period." Times change. Now a seven-year veteran, Andrie is still altering that. Just last season Pittsburgh tackle John Brown said he had never seen Andrie as quick as he is now. The result is he and Lilly represent as tough a tandem as there is in the league. He played on the left side at first, then was moved along side Lilly. The response was immediate and effective. The Cowboys annually are close to the top in trapping the quarterback and Andrie is the leader. Andrie has excellent speed for his size which is considerable. In the 1967 championship in Green Bay, Andrie scored one of two Cowboys touchdowns when he picked up a ball knocked loose from Bart Starr and scored from the seven-yard line.

**COLLEGE:** Missed his entire senior season when Marquette dropped organized football, yet the Cowboys took him in the 6th round. Played end in college under Coaches Lisle Blackbourne and John Druze.

**PERSONAL:** Native of Grand Rapids, Michigan, where he attended Catholic Central. Married Mary Lou Lorscheider of Waukesha, Wisconsin. They have two boys — George, 5 and Michael, 4 and another baby is due just before the start of this season. George makes his home in Dallas where he is co-director of Lilly-Andrie School of Fundamental Football and board member of Professional Enterprises.

			- MIN	DAIL -		MDOID RECORDS					
Opponents	i' Fi	mble	Recov	eries			Inter	ceptio	ns		
Year 1	No.	Yds.	Avg.	Long	TD	Year	No.	Yds.	Avg. L	ona	TD
1962	2	0	0.0	0	0	1966	. I	6	6.Ō	6	ī
1963	2	0	0.0	0	0						
1964	0	0	0.0	-0							
1965	1	ŏ	0.0	ŏ							
1967	ż	ŏ	0.0	ŏ	ŏ						
1968	1	3	3.0	3	0						
TOTALS	10	3	0.3	3	1						

### BALES, LARRY

## Safety

Emory & Henry

### Ht: 6-0

Wt: 190 Born: 8-29-47

1st Year (D-7 for '69)

Larry played a major role in his team's establishing a NAIA offense record of over 5,000 yards this season. Larry rushed 96 times for 648 yards and four touchdowns and caught 61 passes for 1,202 yards and 12 TD's. A four-year regular, he started out as a quarterback in the freshman eligible school and as a sophomore moved to running back and flanker. He also plays basketball, track and baseball and boasts 4.65 speed. He grew up in Marion, Virginia. BAYNHAM, CRAIG

### Running Back

**Georgia Tech** 

## Ht: 6-1 Wt: 202 Born: 7-24-44 3rd Year (D-12 for '66)

PRO: Baynham, who says as a rookie two years ago, "I worried about the mistakes I might make and went right out and made them." gained considerable confidence in his second season last year. It came with being a regular for the bulk of the last two-thirds of the season after regular Dan Reeves was lost for the season in game No. 4 at St. Louis. In addition to the confidence he also gained something else — an ability to set up blockers — as guard John Wilbur explained. "I could see it in their (would be tacklers) eyes. Craig got them leaning the wrong way. That makes it so much easier for us."... They leaned the wrong way enough for 438 yards rushing last season for a 4.3 yard average. He also caught 29 passes (third most in the club) for three touchdowns, making eight total. His good year could have been due partially to the fact foes weren't looking for him. "It's a peculiar thing about the league," says Tom Landry. "A fellow has to put in a full good season before the defenses really start taking him into account." But his year was also due to speed (4.6), size (6-1 and 206) and good hands. Baynham does not hide the fact he wants Reeves' job when Reeves is healthy, too. "My ambition is to make the Pro Bowl every year and you can't do that unless you start," he says simply. Baynham scored three TD's in the Eastern Playoff game in 1967.

**COLLEGE:** An outstanding sprinter at Georgia Tech, his 9.6 stood as a school record until last year. A two-year regular as a wingback, he caught 30 passes and set school record of seven touchdowns as a junior. He captained the track team and was a student leader during his stay. He played in both the Gator and Orange Bowls. Injuries hampered his senior season.

**PERSONAL:** Craig and his wife, Marti, live in Dallas where he is employed by Financial Service Corporation. He is quite active in the Fellowship of Christian Athletes and other religious activities. The Baynhams have two children, Wade, born April 4, 1966 and Matt, born December 1, 1967.

	Ru	shing				<b>Opponents' Fumble Recoveries</b>									
Year	No.	Yds.	Avg.	Long	TD	Year			Avg.		TD				
1967	. 3	6	2.0	3	1	1967	I	0	0.0	0	0				
1968	.103	438	4.3	22	5	1968	1	0	0.0	0	0				
TOTALS	106	444	4.2	22	6	TOTALS	2	0	0.0	0	0				
	Rec	eiving					Kick-O	ff Ret	urns						
Year		eiving Yds.		Long	TD	Year			urns Avg.	Long	TD				
Year 1967		_		Long	TD 0	Year 1967				37	<b>TD</b> 0				
		Yds.	Avg.	Long 17 40	TD 0 3		No.	Yds.	Avg.		<b>TD</b> 0				

#### BAYNHAM'S COWBOYS RECORDS

BELDEN,	BOB	Quarterback	Notre Dame
Htt 6-2	Wt: 205	Born: 6-20-47	1st Year (D-12 for '69)

A reserve quarterback at Notre Dame for three seasons, Belden has size, intelligence and a strong arm going for him, plus the fact he's a capable drop back passer. Bob was an outstanding high school player, making All-Ohio at Canton. A member of the Blue Circle Honor Society, Bob played well when called upon and he had plus statistics in something of a mop-up role for the Irish.

BENHAR	DT, ELMER	Linebacl	ker	Missouri
Ht: 6-3	Wt: 223	Born: 2-10-47	lst Ye	ar (D-8 for '69)

Mobile and tough, Benhardt will face the test of conversion. He was a regular defensive end for three seasons for Missouri, but will be tried as a linebacker by the Cowboys. He was credited with 10 tackles behind the line his senior season and registered five traps in great effort against Alabama in the Gator Bowl. A Physical Therapy major, which caused Cowboys trainer Don Cochren to remark, "We've got to find a spot for this guy. We need help there, too," He has 5.05 speed.

#### **BURKETT. JACKIE** Linebacker Auburn Born: 12-16-36 Ht: 6-4 Wt: 228 9th Year (D-1 for '59) as future

PRO: Acquired in a trade with New Orleans for Jim Boeke, Burkett was brought in to supply much needed depth at linebacker. And no doubt he would have done that had he not been injured himself and missed the bulk of the season. It was a continuation of the misfortune which had plagued him since the beginning of his career. His ability is unquestioned and when at full speed can play with the best. He was a regular at one time for Baltimore and again in 1967 for New Orleans who took him from the Colts in the expansion draft.

COLLEGE: Burkett twice made All-America at Auburn and was drafted No. 1 as a future. He was also drafted by the New York Titans.

PERSONAL: A forestry major, Jackie now makes his home in New Orleans and is president of Saints Exterminators, Inc. and does some general construction work. He and his wife, Jacqueline, have three children — Jay, boin October 8, 1958, Jon, born February 5, 1961 and Jud, born January 20, 1968.

	WHILE A	T'S RECO AT BALTI rception	MORE		BURKETT'S RECORDS WHILE AT NEW ORLEANS Interceptions								
Year 1961	No.	Yds. 23	Avg. 23.0	TD 0	Year 1967 BURKI		Yds. 57 OWBOYS ception	Avg. 19.0 RECORDS	TD 0 5				
TOTALS	3	21 44	10.5 14.7	0	<b>Year</b> 1968 CAREER	No. 0	Yds.	Avg.	TD 0				
					TOTAL	6	101	16.3	0				

PRO: The first Aggie to play for the Cowboys, Mike came to the club during training camp last season from Pittsburgh in a trade for center Mike Connelly. After three years of learning, Mike developed into one of the league's finest place kickers in 1966. Mike had one bad day last season and still finished with 17 of 29 field goals while leading all but Leroy Kelly in scoring with 105 points. Mike has kicked well over 50 yards in practice, but more important, has a 50-yard kick in competition at St. Louis. "Anytime we get to midfield," says Landry, "we'll let Clark go for it, unless there is a hurricane blowing in his face."

COLLEGE: Mike had never tried to kick a field goal until he went to college. He tried it on freshman team and after one game had the job. He says that was when the guy who was kicking ahead of him was knocked cold breaking up a wedge.

PERSONAL: Mike's hometown is Marshall, Texas. Mike and his wife, Darlena, have one son, Michael Kyle, born October 13, 1967. Mike is a representative for A. H. Robins Company and also sells airplanes in the off-season.

WF	IILE AT	S RECO	RDS ELPHIA	
	S	coring		
Year	TD	PAŤ	FG	PTS
1963	0	29	. 7	50
	CLARK	S RECO	RDS	
w	HILE A	T PITTSB	URGH	
Year	TD	PAT	FG	PTS
1964	0	28	13	67
1965		19	iī	52
1966	0	34	21	97
1967	0	35	īż	71
TOTALS	0	116	57	287

CLARK		Scoring	RECORDS	
Year 1968 CAREER	<b>TD</b>	<b>PAT</b> 54	FG 17	<b>PTS</b> 105
TOTAL	0	199	81	442

# CLARK, PHILCornerbackNorthwesternHt: 6-2Wt: 207Born: 4-28-453rd Year (D-3 for '67)

**PRO:** Except for a stint during his rookie season when he filled in for Mel Renfro at safety, Phil's first two seasons have been mostly a learning process. But perhaps his time is not far away, at least the coaches think so: "We believe that Phil is a much improved player," Landry says. "I'd like to see him force us to find a place for him." Clark has size and speed to be a good one.

**COLLEGE:** The fastest man on the Northwestern team, he was an all-Big Ten selection and made second team All-America. Big, he played roving linebacker as a junior before moving into deep spot for senior year. He intercepted three passes as senior. Played in East-West game and Hula Bowl.

**PERSONAL:** A native of Cincinnati, Clark spent part of the off-season in Evanston, Illinois, where he was a sales representative for a manufacturing concern and a wholesale distributor for Automotive Performance, Inc. The rest of the summer he spent in officer training school.

### **Defensive End**

### Ht: 6-4 Wt: 255 Born: 11-15-46 2nd Year (D-16 for '68)

**PRO:** Aside from being the only player ever drafted from the University of Hawaii, Larry has a couple of other distinctions. For one, he played more than any other 16th round selection. For another, he drew considerable comment from Landry, difficult for a rookie to do. "He's no Bob Lilly, of course. But he is so strong," says Landry. "The combination you seldom find is strength and quickness. Cole isn't all that quick. But he may be quick enough. He also has an instinct you can't coach. He moves on the ball in mysterious ways. This is a thing you don't see a lot. When a youngster has it, that's good. Because the only substitute for those who don't is playing experience." Cole got his chance to play last year when veteran Willie Townes injured his leg and was pretty much unfit from game No. 3 on. On one play at Minnesota, his pass rush forced an interception by Cornell Green. Cole then picked himself up and made over to the sidelines to throw the key block for Green to run all the way back with a TD. Cole also scored two TD's, one on an interception and one with a fumble.

**COLLEGE:** Larry was one of the better traveled collegians. After a strong high school career, he enrolled at Air Force. But during the cribbing scandals he failed to turn in a classmate and was forced to leave. He tried Houston for less than a semester and then wound up at Hawaii.

**PERSONAL:** Larry is a native of Granite Falls, Minnesota, also the home of Les Josephson. Larry answers to the name of Joe Palooka for obvious reasons. He attended University of Minnesota in the offseason and married Linda Kleinert shortly before camp opened.

COLE'S COWBOYS RECOR	DS
----------------------	----

	Pass	Interc	eptions			<b>Opponents' Fumble Recoveries</b>					
Year 1968	No. I	Yds. 5	<b>Avg.</b> 5.0	Long 5	TD I	<b>Year</b> 1968	No.		Avg. 10.5		

## CONRAD, BOBBY JOEFlankerTexas A&MHt: 6-2Wt: 200Born: 11-7-3512th Year (D-5 for '58)

**PRO:** The seventh all-time pass receiver in the NFL with 418 catches, Conrad came to the Cowboys shortly before training camp opened in a trade for a draft choice with St. Louis. Conrad had spent his entire career there and, in fact, has a string of 148 consecutive games alive. Conrad went into the league as a defensive back, played there one season and moved into the backfield for three more before becoming a fixture at flanker. He caught at least one pass in 93 consecutive games, missing the record of 94 held by Don Hutson. Conrad played in the Pro Bowl in 1965. His biggest season came in 1963 when he caught 78 passes.

**COLLEGE:** Bobby Joe played for Bear Bryant at Texas A&M where he was a collegiate quarterback, halfback and end. And he was a good kicker. In fact, he set the College All-Star game scoring record with 15 points, three conversions and four field goals.

**PERSONAL:** Conrad and his wife, Betty, have two children and make their home in Clifton, Texas, where he owns a farm and, until recently, had a store. He was a prep star at Clifton.

		CONRAD'S	RECORDS	WHILE AT ST. L	OUIS			
	Recei	ving			Sc	oring		
Year	No.	Yds.	TD	Year	TD	PAT	FG	Pts.
1959	. 14	142	3	1958	0	33	6-17	51
1960		103	0	1959	6	30	6-9	84
1961		499	2	1960	0	28	2-5	34
1962		954	4	1961	3	4	0- I	22
1963		967	10	1962	4	0	0-1	24
1964		780	6	1963	10	—	<u> </u>	60
1965		909	5	1964	6	-	_	36
1966		388	2	1965	5	—	—	30
1967 1968		637	2	1966	2			12
TOTALS		449	4	1967	2 Z	-	—	12
101AL3		5828	38	1968			14 77	24
	Rush			TOTALS	42	95	14-33	389
Year	A <del>H</del> .	Yds.	TD					
1959	74	328	3					
1960		91	0					
1961	20	22	0					
1963		0	0					
TOTALS		441	3					

# DANIELS, DICKSafetyPacific U. (Oregon)Ht: 5-9Wt: 180Born: 10-19-444th Year (FA for '66)

**PRO:** Daniels, a free agent and the last man signed in 1966, matured in the 1968 training camp and before the season was out was a regular. A specialty teamer, only, for two seasons Daniels was, in Landry's view, "the highlight of training camp." He was injured in the pre-season, however, and out for faur weeks. But when he returned he was a factor in the moving of Mel Renfro to cornerback as he took over the free safety role. He also used his speed as an asset in running back kickoffs.

**COLLEGE:** Was two-year All-Northwest Conference halfback choice at Pacific and made the All-District NAIA team . . . Majored in P. E.

**PERSONAL:** A native of Portland, Oregon, Dick is single and lives in Dallas in the off-season where he is a partner of Mel Renfro in Mel Renfro Enterprises.

				DA	NIELS	. CO	WRO I:	S REC	OKD2					
	K	ickof	f Retu	rns						Inter	ceptio	ns		
Year		No.	Yds.	Avg.	Long	TD	)	fear		No.	Yds.	Avg.	Long	TD
1968		9	193	21.5	32	0	1	968 .	• · · · · · · · · · · · · · · · · · · ·	2	25	12.5	17	0
				0	ppone	nts' F	umble	Recov	ries					
			١	Геаг		No.	Yds.	Avg.	Long	TD				
			1	968		1	4	4.0	4	0				

## DANIELS' COWBOYS RECORDS

17

## DITKA, MIKE

Pittsburgh

### Ht: 6-3 Wt: 228 Born: 10-18-39

9th Year (D-1 for '61)

PRO: Once upon a time Mike Ditka was the most feared tight end in football. The Cowboys not only know that story to be true, but also believe it can be continued. That's why they brought the rugged stockbroker in from Philadelphia to battle Pettis Norman, an equally rugged banker, for the tight end job. In the trade the Cowboys gave up youthful David McDaniel, the No. 2 draft pick of 1968. Ditka, No. 1 draft choice for the Chicago Bears in 1961, made All-Pro his first four seasons while catching 56, 58, 59 and 75 passes. But after that he slumped to 36 and 32 and the Bears dealt him to the Eagles for Jack Concannon. Ditka's years at Philadelphia were not happy ones. He was injured most of the time, played little and caught only 26 and 13 passes. The injury problems were a complete turn around as Ditka had played in 86 straight games before the jinx came. That's why the Cowboys feel that if he remains healthy he can contribute. The trade to the Cowboys did not upset him. "I'm only 29 and my legs feel great," he says. "I've got the best attitude in years. I played on one championship team (Chicago in 1963) and I know a little bit about what it takes to win. Along with everything else, you have to be lucky. For a couple of years the Cowboys have been just plain unlucky — injuries, bad breaks at critical times. I figure their luck is about due to change. On our championship team at Chicago we had a great defense, a veteran quarterback, a pretty good offense - but almost no injuries and no bad breaks." Ditka played in the Pro Bowl from 1962 through 1966.

COLLEGE: A great collegian at Pittsburgh, Ditka was an All-America in 1960. He played in the College All-Star game. Eight of 10 Pitt foes his senior year picked All-Opponent teams and Mike made all eight. He also played some basketball at Pitt.

**PERSONAL:** A native of Aliquippa, Mike now lives in Downers Grove, Illinois, and works as a stockbroker for Shearson-Hammill & Company. The Ditkas have four children — Michael 7, Mark 6, Megan 4 and Matthew 2.

	WHILE	S RECOR	AGO		DITKA'S RECORDS WHILE AT PHILADELPHIA Pass Receiving						
Year 1961 1962	Pass No. 56 58 59	Receiving Yds. 1,076 904 794	Avg. 19.2 15.6 13.5	12 5 8	Year 1967 1968 TOTALS	No. 26 13 39	Yds. 274 111 385	Avg. 10.5 8.5 9.8	TD 2 2 4		
1963 1964 1965 1966 TOTALS	75 36 32 316	897 454 378 4,503	12.0 12.6 11.8 14.3	5 2 2 34	CAREER	355	4,888	13.8	38		



# EAST, RONDefensive TackleMontana StateHt: 6-4Wt: 242Born: 8-26-433rd Year (FA for '67)

**PRO:** In the last two seasons, the Cowboys have brought in two rookie defensive linemen — Ron East and Larry Cole. And each has gotten off to a fast start. In his first season in 1967 East was a free agent who got his opportunity when Willie Townes was injured in the pre-season. He played a lot and performed well. But as Landry says, the second year is a different matter. This season will tell for East. He would be hard to count out. His major assets are aggressiveness and hustle.

COLLEGE: As a 212-pound collegiate lineman, East didn't have too much chance of playing. But he went on a heavy work and eat diet and moved up to 247 pounds. A Cowboys scout who had discounted him earlier, decided he should be looked at again. He stuck.

**PERSONAL:** Worked as a salesman in the off-season in Montana. Married to the former Marcia Moen and they have one daughter, Erica Ann, born March 9, 1969.

## EDWARDS, DAVELinebackerAuburnHt: 6-1Wt: 228Born: 12-14-397th Year (FA for '62)

**PRO:** Edwards is involved in a slight alteration of the Cowboys defense this season. He'll be playing on the strong side at all times. "We like this," Landry says. "For Dave is one of our most solid performers." Edwards has been a regular for four seasons, but it wasn't until the 1967 season he began to exhibit the star qualities he does now. His explanation is a simple one: "Everything started to come clear to me. So much of the time I knew what was going to happen." Edwards came to the Cowboys as a free agent receiver after a good career at Auburn. But he flunked his first try on offense, but made it a year later on defense. Edwards has good speed and is extremely strong.

COLLEGE: All-SEC end at Auburn in '61, Dave played under Ralph Jordan . . . has a degree in physical education.

PERSONAL: Born in Columbia, Alabama, grew up in Abbeville, Alabama. Married Gail Toomey of Miami, Florida, in 1967. Dave lives in Dallas where he has gone into partnership in a class beauty salon called House of the Turtle. Dave and his wife have one son, Chris, born April 11, 1969.

			ED۱	NARD:	5' CC	WBOYS RECORDS					
Opponent	s' Fi	ımble	Recov	eries		Pa	ss In	tercep	tions		
Year	No.	Yds.	Avg.	Long	TD	Year	No.	Yds.	Avg.	Long	TD
1963	1	0	0.0	0	0	1963	. 1	17	17.Ō	17	0
1965	2	0	0.0	0	0	1964	. 1	I	1.0	1	Ō
1966	2	23	11.5	19	0	1965	. 2	0	0.0	Ó	Õ
1967	3	0	0.0	0	0	1966	. 1	12	12.0	12	Ō
TOTALS	8	23	2.9	19	0	1967	. 3	34	11.3	26	ī
						TOTALS	. 8	64	8.0	26	i
			ear	Field (		Attempt Returns Yds. Avg. Long	TD				
		1	965		1	0 0.0 0	0				

# FLOWERS, RICHMONDSafety-WRTennesseeHt: 6-0Wt: 183Born: 6-13-471st Year (D-2 for '69)

"Now," says Cowboys coach Tom Landry, "we'll see how fast Hayes is. That's one of the reasons we drafted Flowers. Hayes has never had to run before." There were, of course, other reasons. For instance, as a sophomore, Flowers caught 35 passes for 407 yards and five TD's. As a junior he caught 41 for 585 and four TD's. His senior season he caught only 25 for 180 and seven TD's. But that was because he was switched his final season from a wide receiver to tailback. He rushed 111 times for 375 yards. And all three seasons, he had good kickoff return averages. During his three seasons at Tennessee under Doug Dickey had 8-3, 9-2 and 8-2-1 records. Flowers' track records are also outstanding. He runs the low hurdles in 13.3, the 60-yard dash in 6.0, the 100 in 9.3 and the high hurdles indoors in 6.9. A liberal arts major, Flowers is the son of the Richmond Flowers who was the former attorney general of Alabama. He was one of the most heralded prep stars to ever come out of the South, having been an outstanding athlete at Sidney Lanier High in Montgomery, Alabama.

GAECHTER,	MIKE	Safety	Oregon
Ht: 6-0	Wt: 190	Born: 1-9-40	8th Year (FA for '62)

**PRO:** There is little doubt, but what Mike will be the No. 1 booster for all clubs to use the artificial turf. He has what could best be described as an occupational hazard: he is allergic to grass. That he has overcome this to become an NFL star would be enough, but he has overcome other things, too. Perhaps the biggest thing was a small war with the Cowboys no farther back than 1965. The super fast, strong safety who lost his job in 1965 was mad, and told club brass he wanted to be traded. It was discussed and decided he would go to camp once more. It is undeterminable who is more the delighted with the decision: the Cowboys or Gaechter. Because of the system of defense, Mike for the most part does not share in the spotlight as he should and as a result is perhaps the most underrated player on the club. Not to all, however. Says Eagles General Manager

20



COLE

CONRAD

DANIELS

DITKA

EAST

Pete Retzlaff of the rugged hitter: "If I had him on me every Sunday, I would have gotten out of this business a long while ago."

**COLLEGE:** Lettered only as a senior at Oregon, where he was more noted as trackman...won "Most Improved Player" award as senior halfback... in track was a 9.5 sprinter and 14.1 high hurdler... ran leg on 40 flat sprint relay team and was member of NCAA championship track team of '62... majored in education.

NCAA championship track team of '62 . . . majored in education. PERSONAL: Born in Santa Monica, Calif., but grew up in Lancaster, Calif., where he was 150-pound halfback and track standout . . . married to the former Barbara Clarke of Columbia, S. Carolina . . . lives in Dallas where he is a stock broker for Walston & Co.

GAECHTER'S COWBOYS RECORDS

Pass In	tercep	tions		Punt Returns
Year No.	Yds.	Avg. Long	TD	Year No. Yds. Avg. Long TD
1962 5	136	27.2 100	1	1962
1963	140	46.7 86	0	1963 2 2 1.0 2 0
1964 0			_	1964 5 24 4.8 16 0
1965	21	10.5 19	0	TOTALS 14 58 4.1 16 0
1966 3	28	9.3 23	Ō	<b>Opponents' Fumble Recoveries</b>
1967 2	0	0.0 0	0	Year No. Yds. Avg. Long TD
1968 3	23	7.7 17	0	
TOTALS	348	19.3 100	1	1963 1 0 0.0 0 0 1965 I 0 0.0 0 0
Kicko	ff Retu	rns		1965 I 0 0.0 0 0 1966 I 0 0.0 0 0
Year No.	Yds.	Avg. Long	TD	1967 1 0 0.0 0 0
			ID	TOTALS 4 0 0.0 0 0
1962	16	16.0 16	0	
1964	31	31.0 31	0	Field Goal Attempt Returns
TOTALS 2	47	23.5 31	0	Year No. Yds. Avg. Long TD
				1965 2 60 30.0 60 I

### GARRISON, WALT Ht: 6-0 Wt: 205

Running Back Born: 7-23-44

### Oklahoma State 4th Year (D-5 for '66)

**PRO:** Like many of the better rookies, the year Walt came up he played in the College All-Star game. When he got to camp, he noted it would take a full day just to thumb through a playbook, let alone read it. "Football is fun, but I'm gonna like it a lot more after I learn all them damn plays," Walt allowed. Walt has learned all them dammed plays, plus a lot more. And now that Don Perkins has ended his career, Walt is expected to step in and be a better fullback than most people realize. "Garrison has made a tremendous improvement in his blocking," says backfield coach Ermal Allen. "You know, he's already got that quick start and he breaks tackles well and he's an excellent receiver, great hands. Now he's blocking well, too." Walt has two hobbies. One is rodeoing which everyone thought was dangerous. The other is magic which all agreed was not. One day last summer Walt was doing his "trick" which calls for him to blow fire out of his mouth. He wound up in the hospital. "Tell me, Walt," said a caller. "Just what exactly is that trick you do?" "I don't do it anymore!" Walt said.

**COLLEGE:** All-time star at Oklahoma State . . . two-time all-Big Eight selection . . . rushed for 730 yards as junior and 924 as senior, including 121 against unbeaten Nebraska and 173 against Kansas State . . . played in East-West and Senior Bowl games.

**PERSONAL:** A native Texan from Lewisville, Walt returned to school in the off-season. Married Dallasite Pam Phillips and they have one son, Phillip Martin, born in June.

#### GARRISON'S COWBOYS RECORDS

R	eceiving					Ru	shing			
	. Yds.		Long	TD	Year		Yds.	Avg.	Long	TD
1966 2	18	9.0	17	0	1966	. 16	62	3.9	13	
1967 2	17	8.5	14	. 0	1967	24	146	6.1	26	õ
1968	111	15.9	53	. 0	1968	45	271	6.0	22	5
TOTALS II	146	13.3	53	0	TOTALS	85	478	5.6	26	6
				Kicko	ff Returns					
Year No	. Yds.	Avg.	Long	TD	1967	20	366	18.3	36	0
1966 20	445	22.3	35	0	TOTALS	40	811	20.3	36	0

GREEN, CORNELL

Cornerback

Utah State

Ht: 6-3 Wt: 205 Born: 2-10-40 8th Year (FA for '62)

PRO: Late in the 1968 season some fan at a luncheon asked Cornell who were the toughest receivers he'd faced. Green started rattling off the list: "Carroll Dale, Charley Taylor, Gary Collins, Jerry Smith, Clif McNeil, Henry Schultz . . " "Henry Schultz?" the fan interrupted. "I never heard of him." "Me neither." said Cornell, "but right now he'd be tough, too." The exchange came at the end of what has to be described as a slump, which in the All-Pro's case means only that a couple of passes were completed on him. The cause, it was determined, by Green and the coaches, was that he had become a little heavy, about nine pounds. Also, he was getting more action what with Mel Renfro on the other side. "I do get a bit more business," he says. "You know, if you haven't had any work in three years you do get a bit rusty." A slight exaggeration, but not much. Green's great career has been a product of his tremendous quickness, concentration, confidence and pain tolerance which makes it hard to get him out of there. Green has been All-Pro for three years and in the Pro Bowl for four in a row. Green was a great basketball player for Utah State and came into football as a free



EDWARDS

FLOWERS

GAECHTER

GARRISON

GREEN

agent, making him one of the great bargains of all time. "I don't think basketball was any hindrance," he says. "You come into the league and everybody has it all to learn anyway, whether they know it or not. And basketball may have helped my quickness." Teams with Mike Gaechter to make excellent rush team against kicks.

**COLLEGE:** Skipped collegiate football to concentrate on basketball, averaging over 20 points a game in each of 3 seasons . . . basketball All-America selection in 1960, his soph season . . . 3-year All-Skyline Conference choice . . . studied business and social science.

**PERSONAL:** Born in Oklahoma City, he grew up in Richmond, California, where he was all-star cager . . . played football (full-back) only as a senior and made several all-star selections . . . one of five boys, a brother being major league baseballer Pumpsie Green . . . married to former Betty Jones and they have two boys — Randy, 5, and Ronnie,  $2\frac{1}{2}$ .

#### GREEN'S COWBOYS RECORDS

	Pass	In	tercep	tions			Opponent	s' Fi	mble	Recov	eries	
Year	N	lo.	Yds.	Avg.	Long	TD	Year	No.	Yds.	Avg.	Long	TD
1962		0	_	_	_	-	1962	0	-	-	_	
1963		7	211	30.1	55	0	1963	1	20	20.0	20	1
1964	******	0	-		-	_	1964	0	_			-
1965		3	49	16.3	43	0	1965	2	9	4.5	5	1
1966		4	88	22.0	41	1	1966	1	0	0.0	0	0
1967		7	52	7.4	28	0	TOTALS	4	29	7.3	20	2
1968		4	74	18.5	55	i						
TOTA	LS	25	474	19.0	55	2						

### HAGEN, HALVOR Ht: 6-5 Wt: 250

Defensive End Born: 2-4-47 Weber State 1st Year (D-3 for '69)

"All of his football is ahead of him," says coach Tom Landry. Hagen played only one season at Ballard High in Seattle, one season at Shoreline Community Junior College and two seasons at Weber State. From spring ball until the start of the season his junior year, Hagen went from 210 pounds to 240. He added 10 more for his senior year. He has good speed at 5.0 and is recognized as a "hitter". He's a business administration major, likes to ski, and has a private pilot's license. He's single.

Florida A&M

### Ht: 5-11 Wt: 185 Born: 12-20-42 5th

5th Year (D-7 for '65)

PRO: Sam Huff, as a player, once discussed Hayes: "Sure we can stop Haves by overloading our defenses on him. Say the Cowboys have 63 plays. We can stop him on 60. On the other three he's liable to beat you. Now suppose we put the outside linebacker on him at the line of scrimmage to knock him down. The cornerback covers him on the outside, and maybe he bumps him a little more. The free safety takes him if he comes across the middle deep. Unfortunately, in this case, there are other Cowboys who can score." Teammate Dan Reeves put it differently: "If he never catches a pass, he's worth a couple of touchdowns." Said Tex Schramm: "The remarkable thing about Hayes is that he does something outstanding in every game. Something different each time." This is the picture of Hayes, who has scored — on pass receptions — 12, 13, 10 and 10 touchdowns in his four years in the league. In addition, he's scored one rushing and three on punt returns, two of them last season. As a receiver, only Don Hutson caught more in his first four seasons. He bagged 47 to Haves' 45 in the first four years. But what Hayes has also done to Hayes 45 in the first four years. But make hayes has also done is force so much double coverage that flanker Lance Rentzel has also been right at the top among NFL receivers the last two years. Hayes has been All-Pro once and missed the Pro Bowl only once in his time in the league. "Hayes is our game breaker," says Landry. "Even if most teams double team Bobby, we still have to hit him."

COLLEGE: Mixed football with track at Florida A&M where he became famous as "World's Fastest Human", set world records in both 100-yard and 100-meter dashes . . . won 1964 Olympic 100 meters. He was drafted as future in 1963, he signed after 1964 Olympics, was named to College All-Star game.

**PERSONAL:** Born in Jacksonville, Florida, where he grew up and played football (halfback) and track (best sprint time 9.6 . . . one of three children. Married to former Altamease Martin of New Brunswick, New Jersey. Partners with Pete Gent in National Graphics Printing Service. Bob and his wife have one adopted daughter, Adrienne LaRori, born December 31, 1968.

### HAYES' COWBOYS RECORDS

R	Ishina		1	Receiving	1	
	Yds. Avg. Lon	q TD		o. Yds.	Avg. Long	TD
1965	<u>—8 —0.2   </u>	- I		6 1003	21.8 82	12
1966	_1 _1.0 _1	0		4 1232	19.3 95	13
1967		· —	1967 4		20.4 64	iŏ
1968	2 0.5 6	0	1968 5		17.2 54	iō
TOTALS 13	75.4 10	1	TOTALS 21	2 4142	19.6 95	45
Punt	Returns		Kic	off Retu	rns	
Year No.	Yds. Avg. Lon	q TD	Year N	o. Yds.	Avg. Long	TD
Year No. 1965 12	Yds. Avg. Lon 153 12.8 47		1965 1		Avg. Long 26.5 66	TD 0
			1965 1 1967			<b>TD</b> 0 0
1965	153 12.8 47	0	1965 1 1967 1968	7 450 ! 17 I 20	26.5 66	<b>TD</b> 0 0
1965 12 1966 17	153 12.8 47 106 6.2 18	0 0 1	1965 1 1967	7 450 ! 17 I 20	26.5 66 17.0 17	TD 0 0 0

Wt: 230

Wt: 181

H+: 6.3

## **Running Back**

Bora: 1-2-47

1st Year (D-1 for '69)

"Hill is a great athlete and certainly has a chance to be a super star," says coach Tom Landry. "I'm very, very excited. When you pick as late as we did (24th) and get a guy in this category I think it's tremendous." Landry says Hill, who has 4.6 speed, has three shots — running back, tight end or linebacker. He rushed for 1,512 yards during his career, caught passes for 858 and threw for 298. A native of Baltimore, he attended Riverdale Country School in the Bronx where he was a T-formation guarterback. As a freshman he scored five touchdowns against Princeton. He kicked in high school and once in practice kicked a 52-vard field goal. The History major holds the Yale records for broad jump (25-11/2) and the triple jump (51-5¼). During his career Yale enjoyed 4-5, 8-1 and 8-0-1 records. He is interested in the ministry. "Hill hits three times as hard as Jimmy Brown did when he was at Syracuse," says former Columbia coach Buff Donelli. "He can do everything and his blocking is outstanding," says Colgate coach Neil Wheelwright.

#### HOMAN, DENNIS Flanker Alabama Born: 1-9-46

Ht: 6-1

PRO: Homan played in the College All-Star game and lost considerable ground last year. As a result he was used sparingly and caught only four passes. Homan shows great promise, however, and should be solid back-up for Lance Rentzel. He was also looked at as a kick return man. Alabama coach Bear Bryant called him a "truly great receiver," adding: "If he can touch it, he can catch it." He can run a 4.6 40.

COLLEGE: Played on three straight bowl teams - Orange, Sugar and Cotton. He teamed one year with Ray Perkins of Baltimore. In his three seasons, excluding bowls. he caught 87 passes for 1,495 vards and 18 touchdowns.

PERSONAL: From Muscle Shoals, Alabama, Dennis is married to the former Charlotte Tomlinson of Jackson. Alabama. They have one child, Dennis Matthew born November 20. 1968. Dennis spent the off-season in basic training for the Air National Guard at San Antonio.

	Rec	eiving							Punt	Return	15		
Year	No.	Yds.	Avg.	Long	TD	Y	ear		No.	Yds.	Avg.	Long	TD
1968	 . 4	92	23.0	36	1	1	968 .		. 1	0	0.0	0	0
					Kickof	f Retu	rns						
		)	'ear		No.	Yds.	Avg	. Long	TD				
		1	968		2	21	10.5	21	0				

### HOMAN'S COWBOYS RECORDS

25

2nd Year (D-1 for '68)

### HOWLEY, CHUCK

### Linebacker

West Virginia

### Ht: 6-2 Wt: 225 Born: 6-28-36

11th Year (D-1 for '58)

**PRO:** After several years of wearing his hair in a crew cut, Chuck has decided to wear it long. Presumably it is so people will not consider him so young. After all, he is 33 and the Cowboys vet of vets in point of NFL time. But anyone watching him would not know it. Last year he scampered around like a small boy, picking off six passes and making big plays everywhere. "I feel younger, quicker and faster," he says. "People . . . writers and everybody . . . keep telling me I'm older. I keep telling them I don't agree. They say I'm losing speed and I just try to show them I'm not." Cotton Bowl fans cannot erase the memory of Howley catching Leroy Kelly from behind a season back. Once he returned a fumble 97 yards for a TD. In 1969 he will be playing the weak side on every play, alternating as necessary with Dave Edwards. This career is not bad considering he was about through before he started. Injured shortly after being drafted by the Chicago Bears, he went home and got into the service station business. But the Cowboys gave a second round choice for him and he has become a Pro Bowl fixture.

**COLLEGE:** Was a rarity of rarities—a five-sport letterman—at West Virginia, where as a junior in '56 he won letters in football, track, swimming, gymnastics and wrestling . . . Was a 10.1 sprinter in track and one-meter Southern Conference diving champ . . . 3-year All-Conf. as guard, center, and linebacker and All-America center in '57.

**PERSONAL:** Born in Wheeling, W. Va., and grew up in Warwood, where he was all-state fullback . . . Married childhood friend Nancy Welch in 1958 . . . they have two children, 7-year-old Scott and 3-year-old Robin . . . owns his own dry cleaning center in Dallas.

### HOWLEY'S RECORDS WHILE WITH CHICAGO

	Interce	ptions		
Year	No.	Yds.	Avg.	TD
1958	. 1	4	4.0	0
1959	None			
1960	Injured			
TOTALS	. T	4	4.0	0

#### HOWLEY'S COWBOYS RECORDS

	Pass Interceptions Tear No. Yds. Avg. Long TD					<b>Opponents' Fumble Recoveries</b>	
Year	No.	Yds.	Avg.	Long	TD	Year No. Yds. Avg. Long	TD
1961	1	5	5.0	5	0		0
1962		33	16.5	21	0	1963 1 0 0.0 0	0
1963		3	1.5	3	0	1965 2 58 29.0 58	0
1964	2	27	13.5	21	0	1966 1 97 97.0 97 1967 1 0 0.0 0	!
1967		28	28.0	28	ī	10/0	0
1968		115	19.2	58	i	TOTALS 7 155 22.1 97	9
TOTALS .		211	15.0	136	ż	Punt Returns	1
	P	unting			-	Year No. Yds. Avg. Long	TD
Year		Yds.	A	Long	70	1964 1 0 0.0 0	0
	140.	145.	17.0	Long	10	1966	Ó
1964		3/	57.0	37	0	TOTALS 2 30 15.0 30	ō



HAYES

HILL

HOMAN

HOW! FY

JOHNSON

899.00 - 21-01990 1990

JOHNSON	Cornerback				Kansas			
Ht: 5-11	Wt: 184	Born:	10-7-43	4th	Year	(FA	for	'66)

**PRO:** After coming on strong to take a starting job in 1967, Mike was the victim of an over-all change in the Cowboys secondary midway in the 1968 season. Free safety Mel Renfro was moved to the right cornerback job and Dick Daniels was made safety. As a result, Mike was back on the bench, but the question might be for how long. He is a genuine "hitter" and has tremendous recovery speed (4.7). A free agent, the youthful Kansan has a strong future as he moves into his fourth season, as his five interceptions in 1967 will attest. He took three more in 1968. Said Fran Tarkenton after an encounter with Johnson: "They said work on Mike Johnson. In my opinion Johnson is first rate and fixin' to be one of the best in the league."

**COLLEGE:** Played with Gale Sayers at Kansas for Jack Mitchell . . . scored final two points to enable KU to defeat Oklahoma, 15-14 . . . tough two-way player in college.

**PERSONAL:** Born in Denver, Colorado, but played high school ball at Garden City, Kansas, and was much sought after prep . . . majored in jewelry and design and works at it professionally. Works as a salesman for Earl Hayes in the off-season.

Opponents' Fumble Recoveries Pass Interceptions	TD
Year No. Yds. Avg. Long TD Year No. Yds. Avg. Lon	10
1966	0
1967 2 0 0.0 0 0 1968 3 3 1.0 3	0
1968 1 0 0.0 0 0 TOTALS 8 91 11.4 49	•

### JOHNSON'S COWBOYS RECORDS

JORDAN, LEE ROY

## Linebacker

Alabama

### Ht: 6-1 Wt: 218 Born: 4-27-41 7th )

7th Year (D-1 for '63)

**PRO:** Dallas partisans find it most frustrating, this idea of watching their middle linebacker go unnoticed because of the Nobises and the Butkuses. "There is no one playing it any better than Lee Roy," his teammates say. Trouble is, he weighs 218 pounds and there is a theory a guy that size can't play it as well as a bigger guy. Now the defensive signal caller, the aggressive hitter has reached the same heights in the NFL he achieved in college under Bear Bryant of Alabama. "Lee Roy takes it mighty personal when anybody comes at him with a football," the Bear said. "I mean downtown, in the backyard or in your living room." Jordan has played in two straight Pro Bowls and likely will become a fixture just as his running mate Chuck Howley has. Aside from being a striker, Lee Roy possesses excellent speed and most of all, football instinct.

**COLLEGE:** Named nation's outstanding lineman his senior year at Alabama . . . capped All-America season by making 31 tackles vs. Oklahoma in '63 Orange Bowl . . . went on to College All-Star game . . . Bear Bryant called him the best linebacker he had ever coached.

**PERSONAL:** Born in Excel, Alabama, one of 7 children ... grew up as Excel farmboy and excelled as high school fullback ... married to the former Mary Banks of Tuscaloosa and they have a 3 year old boy, David and Patrick Lee, born May 23, 1968. Lee Roy lives in Dallas and is in the restaurant business in Tuscaloosa and Dallas.

Pa	ss In	tercep	tions			<b>Opponents'</b> Fumble Recoveries						
Year	No.	Yds.	Avg.	Long	TD	Year No. Yds. Avg. Long 1	D					
1963	. 3	41	13.6	23	0	1963	0					
1964	. 1	3	3.0	3	0	1964 1 0 0.0 0	0					
1966	. 1	49	49.0	49	1	1966	Ó					
1967	. 3	85	28.3	40	1	1968	Ô					
1968	. 3	17	5.7	7	0	TOTALS 5 37 7.4 28	ñ					
TOTALS	. 11	195	17.7	49	2		•					

#### JORDAN'S COWBOYS RECORDS

## KMIEC, KEN

Safety

Illinois

Ht: 6-2 Wt: 197 Born: 1-14-46 1st Year (D-9 for '68)

Ken is back for a second try after working on the taxi squad last season. A strong hitter, Ken played some defensive end in college. A co-captain, he was All-Big Ten and was voted the most courageous player. He played in the Hula Bowl. His hometown is Chicago.



KYLE. CHUCK Linebacker Purd

## KYLE, CHUCK Linebacker Purdue Ht: 6-1 Wt: 220 Born: 9-25-47 1st Year (D-5 for '69)

A three-year regular for the Boilermakers, Chuck was a UPI All-America as a middle guard and played in the East-West and Hula Bowl games. He was a good shot putter in high school at Highlands High in Ft. Thomas, Kentucky, where he also won a state high school diving championship. The Cowboys also have another diving champion at linebacker in Chuck Howley. Kyle has 4.95 speed. He's married and a B student in industrial economics. He wears a special order helmet size 8½. He was born in Covington, Kentucky.

## LILLY, BOB Defensive Tackle TCU Ht: 6-5 Wt: 260 Born: 7-26-39 9th Year (D-1 for '61)

PRO: "Nobody" says Tom Landry "is as quick as Lilly. A Lilly comes along once in a lifetime. The hardest combination to find in a defensive lineman is quickness and strength. You're talking about Lilly and Deacon Jones." Similar statements have been issued by friend and foe alike for sometime now and there appears no reason to believe it will change for Lilly who has made All-Pro five straight times. In fact the maturity of Jethro Pugh, the other tackle, and the stabilizing of the left end position should make it all the better. Somewhere there has to be a slowing of the double and triple teaming. As much as his play impresses Landry, there is something even more impressive: "Although he's been an outstanding tackle for a long time," says Landry, "Bob does nothing but get better every year." Perhaps the explanation comes from his view of the game: "You know I really like football. I mean I really LIKE it, if you know what I mean. I like the challenge that's there every week." He understands the game in other ways, too. "Your moves or nothing else are going to work until you run over a few people first. You've got to stomp your guys into the ground a few times to get their respect. Then the moves may work." A first round draft choice who started his career as an end and moved to tackle after a season, Lilly has no problems except not winning the championship. "Right now, the only thing I dread is getting too old to play," he says.

**COLLEGE:** All-American tackle at TCU, where he was two-time all-SWC choice, with defense his specialty . . . played in College All-Star game . . . Abe Martin called him the best tackle he had coached . . . nicknamed "Purple Cloud" at TCU.

PERSONAL: Born in Throckmorton, Texas, and lived there all his young life except as high school senior when the family moved to Pendleton, Oregon . . . Made All-State teams in both football (end) and basketball for Pendleton . . . married to the former Katharine Waltman of Fort Worth and they have three children — Bob, Jr., born July 19, 1962, Katharine, born March 22, 1964 and Christienne, born July 21, 1965. Bob lives in Dallas in the off-season and is a Director in Professional Enterprises Corporation of Arlington.

#### LILLY'S COWBOYS RECORDS **Opponents' Fumble Recoveries** Year No. Yds. Avg. Long TD Pass Interceptions 1961 0 0.0 0 0 Year No. Yds. 1962 ..... Avg. Long TD 0 0.0 0 õ 1965 1963 1964 1 17 17.0 42.0 42 42 L 3 4 1.3 4 Ó 1965 ..... 20.5 2 41 41 õ 1966 1 ..... 0 0.0 0 ŏ

I.

## LISCIO, TONY

TOTALS ...... 10

1 Ō

87

1968

Ht: 6-5

## Tackle

#### Wt: 264 Born: 7-2-40

0 Ō

42

0.0

8.7

## 6th Year (D-3 for '63)

Tulsa

17

PRO: "Tony is one of the strongest, most effective and consistent players we have," Landry says, leaving out another word which must accompany the Tulsa vet: underrated. While there has been action at most positions in the offensive line, Tony has quietly taken over one each of the last three years and handled it well. Originally taken by the Packers in the third round of the 1963 draft, Tony was tried on defense and barely missed, going on last cut. Dallas picked him up and made an offensive player out of him. He played some in 1963 and in 1964 was as good an offensive lineman as the Cowboys had. But he was hurt late in the season and had surgery. Complications kept him out the entire 1965 season. But in 1966, playing at guard, he was runner-up in the voting for the Comeback Player of the year behind Dick Bass. A strong pass blocker, he has good speed.

COLLEGE: A three-year regular as a two-way tackle at Tulsa. Tony made All-Missouri Valley the last two years and was team captain as a senior. Tony majored in industrial psychology and played for Bobby and Glenn Dobbs. Played basketball as a freshman.

PERSONAL: Tony was a 13-pounder at birth in Pittsburgh. Pennsylvania, where he went on to stardom at Westinghouse High (All-East in football and All-City in basketball). Tony has five brothers and one sister and is married to Annette Nail of Shreveport. They have two children, Tony II, born April 26, 1964 and Michele, born March 8, 1966 and a baby is due just before the start of this season. Tony lives in Dallas and works for KVIL radio as a salesman.

## LOGAN, OBERT Wide Receiver Trinity (Texas)

### Ht: 5-10 Wt: 180 Born: 12-6-41 4th Year (FA for '65)

**PRO:** Although he was on the taxi squad last year, Obert was back home in Dallas where he played in 1965 and 1966 before going to New Orleans in the expansion draft. Signed as a defensive player, Obert had a fling at offense, went to defense and will give offense another try this season. He was the Saints regular safety in 1967.

COLLEGE: A four-year regular for Trinity, playing two as a halfback and two as a flanker. A three-time All-Texas college pick.

**PERSONAL:** Obert is a bachelor and makes his home in Dallas where he works for Independent American Life Insurance Company. A math major, he was born in Yoakum, but was an all-around sports star at Gonzales.

WHILE /	I'S RECO AT COWE rceptions	BOYS		LOGAN'S RECORDS WHILE AT NEW ORLEANS Interceptions				
Year         No.           1965         3           1966         2           TOTALS         5	Yds. 5 44 49	Avg. 1.7 22.0 9.8	TD 0 0 0	Year 1967 CAREER TOTAL	No. 3	Yds. 21 70	Avg. 7.0 8.8	Т <b>D</b> 0 0

# MANDERS, DAVECenterMichigan StateHt: 6-2Wt: 250Born: 2-20-415th Year (FA for '62)

PRO: Mandy has four active seasons under his belt in the NFL, but he has had more highs and lows than most 10-year vets. We'll start with high which was the Pro Bowl berth after the 1966 season. Before and since are something else. A free agent he reported to the Cowboys camp, then in Michigan, in 1962 and became so distressed he hitch-hiked home. After that there were two minor league seasons before he made it with the Cowboys in 1964. In 1965 his quickness and blocking ability made him a regular and in 1966 he was about to make believers of everyone. Then after his big year, he was hurt in a pre-season game in San Francisco and sat out the entire 1967 season. In 1968, a foot infection delayed his start at training camp and he lost his job to Malcolm Walker. So a comeback is in order. But it would be hard to count him out. "When we're trying to tell if a player is really putting out," says backfield coach Ermal Allen, "we compare him with Manders, because we know Manders is always giving you 100 per cent."

**COLLEGE:** A top two-way lineman at Michigan State under Duffy Daugherty . . . played center and was named honorable mention All-America as senior.

**PERSONAL:** Native of Milwaukee, he was schoolboy star at Kinsford, Michigan . . . Married to the former Betty Ashenbrenner in '61 and has two children — Mark, 7, and Mike, 4 . . . lives in Dallas in the off-season and sells time for KBOX radio.

MORTON,	CRAIG	Quarterback			Calif	ornia
Ht: 6-4	Wt: 215	Born: 2-5-43	5th	Year	(D-1 for	r '65)

PRO: "A true athlete is ready to meet any challenge. I'm confident I can handle it." This was Morton's view after the 11th hour decision by Don Meredith to retire and leave the quarterbacking duties in the hands of Morton and Roger Staubach. But even before Meredith had decided to retire, Morton had said: "Don is one of my favorite people, but I'm going to camp with an entirely different attitude. I'm going to camp to win the job. I want it. I think I'm ready for it. I thought I was last season." If there was one word which wrapped up the Morton feeling going into camp it was "excited". "Morton is in his fifth year and is greatly improved," says Landry. "He should make a good one." "I think the big recent improvement in Craig is that he's now gained leadership qualities," says pass offense coach Ray Renfro. "Morton takes over." "I have no doubt he'll do a first class job like Don has done for us in the past," says Pettis Norman. Big and strong Morton possesses the super arm, is durable and hard to bring down. An adequate scrambler, he can be effective both as a roll out and drop back man. In almost all instances he has acquitted himself well in regular season games. His only real test last season came in the Chicago Bears game and the Cowboys, in that first half, generated a ton of offense, piling up 362 yards. Morton threw for 181 yards. Morton was a No. 1 draft choice and wooed heavily by Al Davis of Oakland who also drafted him.

COLLEGE: All-American QB at California in '64, Morton was three-year regular for Bears under Coaches Marv Levy and Ray Willsey... As senior, he hit 185 of 308 for 2,121 yards and 13 TDs ... ranked second to Jerry Rhome in NCAA passing ... spurned big baseball bonus to go pro football ... played in All-Star game of '65.

**PERSONAL:** Raised in Campbell, Calif., where he developed into an all-state schoolboy in basketball, football and baseball . . . he was offered major college scholarships in all three sports . . . owns two bookstores—one at Berkeley—and a sporting goods company in California. Lives in Dallas in off-season, but spends considerable time on coast . . . bachelor.

		MORTON	4'S (	COWBC Passing		ORDS	<b>i</b>		
Year	Att.	Comp.	,	rds.	Pct.		Int.	Avg. Gn.	
1965 1966 1967 1968	34 27 137 85	17 13 69 44		173 225 787 752 137	50.0 48.1 50.4 51.8 50.5		4 1 10 6 21	5.1 8.3 7.1 8.9	<b>TD</b> 2 3 10 4
TOTALS	283	143					21	7.5	19
				Rushing	l i				
		Year	No.	Yds.	Avg.	Lg.	TD		
		1965 1966 1967 1968	3 7 15 4 29	8 50 42 28 112	-2.7 9.1 2.8 7.0 3.8	5  2  1  2  2	0 0 2 2		

32



# NEELY, RALPH Tackle Oklahoma Ht: 6-6 Wt: 265 Born: 9-12-43 5th Year (D-2 for '65)

PRO: "Neely," says teammate Bob Lilly, "is the only player I've seen who was never a rookie. He moved right in and did the job." There have been few one-man additions who have meant more to a club than Neely did in 1965. Since he played in the College All-Star game he arrived in camp only a week prior to the first pre-season game. He started playing immediately and hasn't stopped despite the lengthy court proceedings with Houston which also drafted him, along with Baltimore. Dallas traded Baltimore for the rights to Neely. Ultimately, the squabble with Houston was settled after game nine, but Dallas surrendered a first, second and two fifth round draft choices among other considerations. "If I had it to do over, I'd do the same thing," Tex Schramm said. He has become the symbol of our offensive line. Neely, All-Pro the last three seasons, has all the ingredients. "Neely is the finest offensive tackle I've ever played against," Willie Davis of the Packers said after the 1966 title game.

**COLLEGE:** A two-time All-America tackle at Oklahoma, including consensus selection as a '64 senior . . . Lettered three years, started in all 20 of his games as junior and senior . . . played at 6-5, 245 . . . double-majored in financing and accounting.

**PERSONAL:** Born in Little Rock, Arkansas, but raised in Farmington, New Mexico, where he was standout high school tackle and center in basketball . . . married to the former Dianne Forte of Farmington and has one son, Dale, age 2 and a daughter, Dedra Ann, born June 23rd of this year. Lives in Dallas in the off-season where he runs Ralph E. Neely Enterprises, an oil and real estate investment firm.

#### NEELY'S COWBOYS RECORDS Kickoff Returns

Year	No.	Yds.	Avg. Long	TD
1966	2	18	9.0 13	0
1968	3	17	5.7 9	0
TOTALS	5	35	7.0 13	0

### Guard

lowa

### Ht: 6-3 Wt: 245 Born: 2-29-44

4th Year (D-1 for '66)

**PRO:** Shortly after the 1968 season ended John was walking in the downtown area when he spotted one man chasing another, the trailing one shouting, "Stop that man!" John set out in hot pursuit and did in fact "stop that man" who turned out to be a jewelry thief. As the jewelry thief discovered, it was not a year to mess with Niland. For in that third season, which, as they say, turned out to be a charm, the No. 1 draft choice of 1966 realized in part his potential. He became a star and was a Pro Bowl selection. "The way he played much of the time indicates he'll be an all-pro before long," Landry says. A mild mannered sort, John has it all. He's big enough, fast enough, quicker than enough and he has the proper approach to the game. In a hammed up version of chasing the jewelry thief John noted that he would have caught the guy sooner, but had to stop in a phone booth and change into his super man clothes. This he did in 1968.

**COLLEGE:** Three-year regular for Jerry Burns at Iowa . . . all-America as senior, playing guard final two seasons after working at fullback as sophomore . . . played in East-West and Hula Bowls . . . was Iowa school heavyweight weightlifting champion.

PERSONAL: Born in Quincy, Massachusetts, grew up in Amityville, New York, majored in Political Science at Iowa. Married Iree Van Cleve of Little Rock, Arkansas, in February 1967. John lives in Dallas in the off-season and is a public relations man for KDTV-TV.

# NORDGREN, GEORGERunning BackHoustonHt: 6-0Wt: 200Born: 12-12-441st Year (D-17 for '68)

Served on the taxi squad last season and is expected to make a run at it. He has good hands and quickness. George and his wife have two girls, Greer 9-22-64 and Greta 3-8-69.

## NORMAN, PETTIS Tight End Johnson C. Smith

## Ht: 6-3 Wt: 225 Born: 1-4-39 8th Year (FA for '62)

**PRO:** Tom Landry, defensive players from throughout the NFL and all who sit in the first rows are aware that Pettis blocks the way blocking is supposed to be done. But, enough is enough, says Pettis. "Being recognized as a good blocking end is a nice compliment, but I'd like to be recognized as the best tight end, period. I'd hate to have that blocking reputation embedded in everybody's mind so much that they get the impression I'm not a receiver also." The problem confronting Pettis is not of his doing. Partly, it is the fact that the Cowboys possess an outside tandem as good as there is and as a result, throwing to the tight end is infrequent. And, in Dan Reeves the Cowboys have a back who catches a few, also. Partly, too, it came from sharing duties with Frank Clarke prior to the 1968 season. Not only can Pettis catch the ball and block, he can also run with it. The Cowboys use the end around frequently and last year, he broke once for 55 yards in a pre-season game against the Colts.

**COLLEGE:** A standout as end at little-known Johnson C. Smith, where he was also top student . . . in one '61 game, he caught 5 passes for 133 yards and two TDs and made 14 tackles . . . also clocked a 9.7 time in the 100 in track.

**PERSONAL:** Born in Lincolnton, Georgia, and grew up in Charlotte, North Carolina . . . married to former Margaret Clinkscales of Charlotte and they have two daughters, Sharneen, 5, and Sedonna, 2. Pettis lives in Dallas in the off-season where he is a vice president in the loan department of South Oak Cliff State Bank.

		NO	RMAN	's co	WBOYS RECORDS					
	ceiving						shing			
	Yds.	Avg.	Long	TD	Year	No.	Yds.	Avg.	Long	TD
1962 2	34	17.Ő	29	0	1967	. 9	91	10.1	28	0
1963 18	341	18.9	49	3	1968	4	51	12.8	26	0
1964	311	13.0	37	ž	TOTALS	. 13	142	10.9	28	0
1965 11	110	10.0	21	3		Kickof	f Retu	rns		
1966 12	144	12.0	31	õ	Year	No.	Yds.	Avg.	Long	TD
1967 20	220	11.0	39	ž	1962	. 2	5	2.5	5	0
1968	204	11.3	34	ī	1968		0	0.0	0	0
TOTALS	1364	13.0	49	1i	TOTALS	. 3	5	1.7	5	0
				Punt	Returns					
	Y	ear		No.	Yds. Avg. Long	TD				
		963		1	0 0.0 0	0				

# NYE, BLAINE Guard Stanford Ht: 6-4 Wt: 255 Born: 3-29-46 2nd Year (D-5 for '68)

**PRO:** Rookie year in 1968 was mostly a learning process as he had played his final two years in college as a defensive player. A competitor with size, Nye has a chance to see more action in 1969.

**COLLEGE:** Nye had been an offensive player as a sophomore, but four days before season opened his junior year he moved to defense and immediately won a job. Nye has good size and speed.

PERSONAL: A physics major, Nye spent the last off-season as a teaching assistant and graduate student in the physics department at the University of Washington. From Santa Ana, California, Nye and his wife, Annabelle, have one child, Melissa Madeline, born February 6, 1968.

# PUGH, JETHRODefensive TackleEliz. City St. (N. C.)Ht: 6-6Wt: 260Born: 7-3-445th Year (D-11 for '65)

PRO: Jethro is the classic example of patience. When the 11th round pick from Elizabeth City State arrived in camp four years ago he had size and little else. Today it is hard to find a better tackle once you get past his running mate, Bob Lilly. Jethro is the first to confirm that his rise to stardom has been enhanced tremendously by Lilly's presence and the double and even triple teaming which goes on there. Someone mentioned to Pugh last year that Lilly might someday retire and he would draw what Lilly does. "Don't you know I have ulcers?" Pugh asked. "Please don't mention anything to me about Bob not being there." Pugh does have ulcers but seems to be getting better now that his main concern is how quick he'll get to the quarterback and not if he will. Ernie Stautner has proved a good prophet: "He'll get aroused one of these days," Ernie has said, "and then you'll see a great one." Jethro divided time with Jim Colvin in 1966 and has been a regular the past two seasons.

**COLLEGE:** A two-year All-CIAA tackle at Elizabeth City State College, he was also the team's most valuable lineman his senior season . . . was first rookie to sign with Cowboys after '64 draft (11th round).

**PERSONAL:** A native of Windsor, North Carolina, where he was a schoolboy football star... Jethro married Dallasite Beverly Etter in June of 1966 and they have one son, Jethro, III. Jethro is employed by Ryan Mortgage Company.

REEVES,	DAN	Running Back	South Carolina
Ht: 6-1	Wt: 200	Born: 1-19-44	5th Year (FA for '65)

PRO: In the off-season in Dallas, the Cowboys type talk was of the competition there would exist at many of the positions. One of them was the running back spot Reeves had held from early in 1966 until he was knocked out of the 1968 season in game four at St. Louis. Reeves shrugged. Competition was not new to him. A free agent who had played quarterback in college, Dan was tried everywhere secondary, as a receiver and as a running back. He made it big and it is difficult to figure out the exact reason why. He is not particularly big nor is he particularly fast. "Reeves' great quality is one of the intangibles of football," Landry says. "He just simply has the knack for doing the right thing at the right time. It's a gift. Doak Walker had it. Paul Hornung had it. But they were college All-Americans. I had never heard of Reeves until he came to camp that year." He has ordinary speed, but he does have, as Don Perkins says, "fantastic body control — whether he's running wide or straight into the line." In running parlance, he is a glider, but in people parlance Landry says: "He has a heart for the game." A major plus is his strong knowledge of the total offense. And Reeves believes that his playing at quarterback in college was a major asset to him learning the game.

36



COLLEGE: Second team All-ACC choice in 1962 and '64 as quarterback under Marvin Bass... Set 10 school offensive records and threw for 348 yards against Big Eight champ Nebraska in '64.

PERSONAL: Native of Rome, Georgia, he grew up in Andersonville, Georgia . . . Married to Pamela Ann White in 1964, has two children, a girl, Dana, 3½, and a boy, Michael Leon, 1½. Dan spent off-season in school and is a stockbroker for Rausher & Pierce. Partners with Mel Renfro in Renfro-Reeves Enterprises.

REEVES' CO	OWROYS	RECORDS

Rushing			Receiving	
Year No. Yds.	Avg. Long	TD Year	No. Yds. Avg. Long	TD
1965	3.1 13	2 1965	9 210 23.3 47	1
1966 175 757	4.3 67		41 557 13.6 51	8
1967 173 603	3.5 32	F 10/7	39 490 12.6 60	6
1968	4.5 25	4 1968	7 84 12.0 21	1
TOTALS 421 1640	3.9 67	19 TOTALS	96 1341 14.0 60	16
Kickoff Ret			Punt Returns	
Year No. Yds.		TD Year	No. Yds. Avg. Long	TD
1965	22.5 24	0 1966	2 -1 -0.5 2	0
1966	18.7 21	õ		
TOTALS	20.2 24	õ		
		Passing		
Year Att.	Comp.	Yds. Pct.	Int. Avg. Gn.	TD
1965 2		11 50.0	0 5.5	0
1966	à	48 50.0	0 8.0	0
1967 7	4	195 57.1	1 27.9	2
1968 4	2	43 50.0	0 10.8	0
TOTALS 19	10	297 52.6	I 15.6	2

# RENFRO, MELCornerbackOregonHt: 6-0Wt: 190Born: 12-30-416th Year (D-2 for '64)

**PRO:** In game No. 8 last year at New Orleans, Renfro who had established himself as a super safety and, who might have done the same as a running back had he not been bugged by injuries, was moved to cornerback where he now teams with Cornell Green. He may become the best in the league. "Now they are going to have a problem knowing where to throw," says Landry. "Now they must decide — Renfro or Green." It will not be an easy matter as Renfro proved down the stretch and in the Pro Bowl last season. "When Renfro's in there," says 49'ers coach Dick Nolan, "the opponent doesn't only have to worry about him getting the ball, they have to be very concerned with what he does with it when he gets it." The risk of injury likely will prevent his return to kick return duties, but in his career he has scored five touchdowns running kicks and pass interceptions back. He has a 100-yard return against the 49'ers, that on an opening kickoff.

COLLEGE: One of the all-time performers at Oregon as an All-America halfback, also standout trackman with bests of 9.6 in 100, 13.8 in high hurdles and 25-1134 in the broad jump . . . Played in the 1964 All-Star game.

**PERSONAL:** Born in Houston but grew up in Portland where he was a legendary schoolboy athlete — all-state halfback and versatile trackman who set state records in both hurdle races and broad jump. Married to former Patricia Burch of Portland and has two boys, Mel, Jr., born January 25, 1964, Tony, born March 29, 1965 and a girl, Cindy, born March 14, 1968. Mel lives in Dallas in the off-season where he owns a record shop and is partners with Dan Reeves in Renfro-Reeves Enterprises which books various Cowboys players for television and radio commercials and personal appearances.

RENFRO'S COWBOYS RECORDS

Pass Interceptions		Punt Returns
Year         No. Yds.         Avg. Long           1964         7         110         15.7         39           1965         2         92         46.0         90           1966         2         57         28.5         33           1967         7         38         5.4         30           1968         3         5         1.7         5	TD     0 0	Year         No.         Yds.         Avg.         Long         TD           1964         32         418         13.1         69         1           1965         24         145         6.0         35         0           1966         21         123         5.9         38         0           1967         3         -1         -0.3         7         0           TOTALS         80         865         8.6         69         1
TOTALS	2	Opponents' Fumble Recovert
Year         No. Yds.         Avg. Long           1964         40         1017         25.4         64           1965         21         630         30.0         100           1966         19         487         25.6         87           1967         5         112         22.4         30           TOTALS         85         2246         26.4         100	TD 0 1 1 0 2	Year         No. Yds.         Avg. Long         TD           1965         2         1         0.5         0           1967         1         0         0.0         0           1968         1         6         6.0         0           TOTALS         4         5         1.3         6           Receiving         Receiving         Receiving         Receiving
Rushing           Year         No. Yds. Avg. Long           1966         8 52 6.5 27	TD 0	Year No. Yds. Avg. Long TD 1966 4 65 16.3 42 0

#### RENTZEL, LANCE Ht: 6-2 Wt: 205

#### Flanker Born: 10-14-43

# Oklahoma

5th Year (D-2 for '65)

**PRO:** Funding team parties has always been easy for the Cowboys. First Willie Townes had weight problems. And when Willie solved these, Lance was having clock problems. An austerity program may be necessary, now, however, for Lance has taken himself a wife, namely Joey Heatherton. Presumably the curfew bending will slacken. At one time Ernie Stautner, the Cowboys night watchman, suggested that Rentzel just fork over \$1,000 in advance and draw on it for his fine money. As it turned out that nice round figure was about how many yards he gained, too. Rentzel, for the second year in as many tried with the Cowboys, led the club in catches (54) and for the first time in yards (1,009). For the second straight year Rentzel has teamed with Hayes to give the Cowboys one of the league's finest outside receiving sets. Rentzel is quick to give a lot of the credit to Hayes, who continues to draw the double coverage. Rentzel is primarily a moves receiver and relies more on quickness and a great flare for running not have Hayes' speed," says Herb Adderly, "but he knows how to get open." Rentzel came to the Cowboys from Minnesota two years

ago in exchange for a third round draft choice. Rentzel holds the Cowboys record of 13 catches for 223 yards against Washington.

**COLLEGE:** All-Big Eight halfback at Oklahoma . . . broke into college football in Cotton Bowl against Texas as sophomore . . . came off injured list too late and hitchhiked to game, suited up and caught two long passes . . . caught TD pass against Cleveland in All-Star game.

**PERŠONAL:** An All-America high schooler at Casady in Oklahoma City where he grew up . . . born in Flushing, New York, he is making his home in Dallas . . math major and an accomplished pianist and organist who has played professionally . . . recording contract with Columbia Records, and pondering acting parts . . . has a younger brother at SMU . . . partner with Ralph Neely in a club called "Pearl Street Warehouse."

RENTZEL'S	RECORDS	WHILE	WITH	MINNESOTA

	Punt	Return	IS			Kickoff			
Year	No.	Yds.	Avg.	Long	TD	Year No.	Yds.	Avg. Long	TD
1965	4	9	2.3		0	1965 23	602	26.2 -	1
1966	11	16	1.5		0	1966	181	20.0 —	0
TOTALS	15	25	1.7		0	TOTALS	783	24.5 —	1

	P	ass I	Receivi	ng		
Year		No.	Yds.	Ävg.	Long	TD
1966		2	10	5.Ū	_	0
D	ENT7EL 'S	00	WROY		OPhs	

	Re	ceiving					Punt	Return	15		
		Yds.	Avg.	Long	TD	Yeat	No.	Yds.	Avg.	Long	TD
1967	58	996	17.2	74	8	1967	. 6	45	7.5	21	0
1968			18.7	65	6	1968		93	6.6	27	0
TOTALS 1	12	2005	17.9	74	14	TOTALS	20	138	6.9	27	0

SHY, LES		Running Back	Long Beach State
Ht: 6-1	W1: 206	Born: 4-5-44	4th Year (D-12 for '66)

**PRO:** Les logged considerably more playing time than he had in his first two seasons, sharing with Craig Baynham the role of filling in for Dan Reeves. Shy in fact had one terrific day, piling up 89 yards against St. Louis after Reeves was injured. Strong in the open field, Shy has the hands, size and speed to make a splash. 1969 figures as a key year for Shy as he moves into his fourth season.

figures as a key year for Shy as he moves into his fourth season. COLLEGE: Had outstanding collegiate career, rushing for 488 yards and seven TDs as senior despite being hobbled by injuries . . . picked up 354 and five TDs as junior . . . played for Don Reed, the team losing only three games in his two varsity seasons . . . honorable mention small college All-America.

**PERSONAL:** Born in Cleveland, Ohio . . . played his high school football at Ganesha High in Pomona, California . . . single . . . brother Don an outstanding hurdler and halfback, played for Pittsburgh last year. Les lives in Los Angeles in the off-season where he is planning to open a restaurant.

	Ru	shing						eiving:			
Year	No.	Yds.	Avg.	Long	TD	Year		Yds.	Avg.	Long	TD
1966	. 17	118	6.9	68	1	1967	. 3	36	12.0	19	0
1967	. 17	59	3.5	13	0	1968	10	105	10.5	41	0
1968		179	2.8	17	ĩ	TOTALS	13	141	10.9	41	0
TOTALS			3.6	68	2		Kickot	if Retu	rns		
			• • •	••	-	Year	No.	Yds.	Avg.	Long	TD
							. 5	96	19.2	35	0

**COLLEGE:** Roger must be rated as one of the outstanding collegiate players of all time and certainly as great a figure as ever played for Navy. He won the Heisman Trophy as a junior and still holds 13 of the 28 Naval Academy records he set as a midshipman. Some are phenomenal. He hit 67.3 per cent of his passes as a sophomore and his career total was 63.6. He averaged 9.9 yards per attempt in 1962 and 9.2 the following year. His career record for total offense was 4,253 yards. Some of his awards were AP and UPI Back of the Year, Maxwell Trophy, Sport's Top Performer in College and Football, etc. The list is lengthy. In addition, he won a basketball letter and was a regular in baseball, batting .420 one

PERSONAL: Roger completed a four-year hitch in the Navy, having spent one year in Vietnam and the bulk of the rest at Pensacola where he was able to play for the base team. He attended Purcell High in Cincinnati, but wasn't a quarterback until his senior season. He was twice All-City in basketball and once each in football and baseball. He was captain of the All-Star squad at Chicago. He is married to the former Marianne Hoobler and they have three girls, Jennifer 3, Michelle 1, and Stephanie Marie, born June 25 of this year.

# STERLING, ERNESTDefensive EndGramblingHt: 6-7Wt: 260Born: 3-20-461st Year (FA for '68)

Sterling is back for a second try after a year on the taxi squad and is what Ernie Stautner describes as "the kind of kid you like to work with. A young fellow like him could put it all together." Sterling lettered two years for Coach Eddie Robinson and was honorable mention NAIA All-America. The Baton Rouge, Louisiana, native also played basketball in college.

# STINCIC, TOM Linebacker Michigan Ht: 6-2 Wt: 226 Born: 11-24-46 1st Year (D-3 for '69)

From his time at John Marshall High in Cleveland until he completed his collegiate career at Michigan, Tom has shown not only excellent performance on the field, but also leadership qualities. He was recognized for this as a freshman defensive end by receiving an award given annually for leadership qualities. As a junior he was recognized as the team leader without being captain. He was captain his senior season and called defensive signals. He made All-Big Ten his last two seasons. He has 4.95 speed. He's single.

# TOWNES, WILLIEDefensive EndTulsaHt: 6-4Wt: 260Born: 7-21-434th Year (D-2 for '66)

**PRO:** Willie, all would agree, was dealt a cruel blow in 1968. After having trouble making reporting weights for two years, Willie came into the '68 camp right on the dot, ran his Landry mile and was ready to achieve what had been forecast for him. "Willie," Ernie Stautner has said, "has a chance to be a great one. Willie just needs to apply himself." The season was barely underway when trouble flared up in his leg. He didn't play again and Larry Cole filled in while Willie went on the injured reserve list. Now there has been surgery and something of a comeback is in order if he is to regain his job back. Willie, a Cotton Bowl favorite, expects to do it. He worked hard in the off-season. He has exceptional quickness and good upper body strength. And he has a goal: "I want to make All-Pro and help the Cowboys win a championship."

**COLLEGE:** All-American and two-time Missouri Valley All-Conference choice . . . outstanding lineman in Bluebonnet Bowl against Mississippi as a sophomore . . . enrolled originally at Indiana, but transferred to Tulsa after freshman season.

**PERSONAL:** One of 10 children (seven sisters and two brothers), grew up in Hattiesburg, Miss. . . prep whiz at end, tackle and fullback, playing at 6-3 and 220 . . . worked hurdles and weights in track and averaged 14 points per game in basketball . . . Willie and his wife, DeeDee, make their home in Dallas.

TOWNES	' CO'	WBOY	S REC	ORDS	
Oppone Year			Recov		TD
966	2	0	0.0	ິດັ	0
967	1	17	17.0	17	0
968	1	20	20.0	20	1
TOTALS	. 4	37	9.3	20	1

# WALKER, MALCOLM

Center

Rice

## Ht: 6-4 Wt: 250 Born: 5-24-43 4th Year (D-2 for '65)

**PRO:** Patience paid off in 1968 as Malcolm, a No. 2 draft choice in 1965, became a regular, the third regular center for the Cowboys in three years. He followed Dave Manders and Mike Connelly and faces a battle with Manders for the job in 1969. Walker's story, until he took the center job last year, was not a happy one. He was injured practicing for the All-Star game in Chicago and missed all of his rookie year following surgery. Still not sound, he didn't make his debut until late in 1966 on specialty teams. He also had some weight problems and worked hard at a better distribution of weight. He trimmed three inches off his thighs for instance.

**COLLEGE:** One of all-time great linemen at Rice where he was three-year two-way regular . . . twice all-Southwest Conference . . . made all-Academic team as math major.

**PERSONAL:** A Dallas native, he was a much-sought schoolboy player at South Oak Cliff, where he also played basketball . . . was All-City in both. Lives in Dallas during the off-season, working as an accountant for Evens, Steenson & Tudor. He is also attending SMU for a Master's in Accounting and CPA Certification. Married to former Mary Jo Holder of Houston and they have one son, Joel Wyane, born December 13, 1968.

# WELCH, CLAXTON Running Back Oregon Ht: 5-11 Wt: 203 Born: 7-3-47 1st Year (D-9 for '69)

A first rate inside runner, Welch piled up 525 yards rushing last season despite missing three of the last four games with injuries. As a junior he gained 474 yards rushing and caught seven passes for 109 yards. That junior season Welch was second only to O. J. Simpson in the All-Conference balloting. Blessed with 4.7 speed, Welch was an All-State football and basketball player for David Douglas High in Portland. A strong blocker, Welch is a sociology major. He is single.

# WIDBY, RON Punter Tennessee

### Ht: 6-4 Wt: 210 Born: 3-9-45

**PRO:** Drafted originally by New Orleans, Ron spent a season on the Cowboys taxi squad and punting for Oklahoma City in a minor league, but in 1968 became the punter and was good enough to finish fifth in the NFL. And he had the longest kick in the league, an 84yarder at New Orleans. The same day he kicked one 56 yards against the wind. Widby was working with new techniques that rookie year and expects to challenge for the No. 1 spot in the NFL this fall. He also became the holder for place kicking buddy Mike Clark

2nd Year (D-4 for '67)

COLLEGE: Widby was the NCAA punting champion as a senior at Tennessee with a 43.8 yard average and was also a collegiate All-America as a basketball player.

**PERSONAL:** With the possible exception of coach Ermal Allen, Widby holds one distinction among the Cowboys family: he is the best golfer. He plays to a two handicap and is considering a professional career as a teaching pro. Ron also played pro basketball with New Orleans in the ABA after the 1967 season. Ron and his wife, Joan, have one son, Ronald Scott, born November 5, 1968.

 WIDBY'S COWBOYS RECORDS

 Punting

 Year
 No. Yds. Avg. Long TD

 1968
 59 2415 40.9 84 0

# WILBUR, JOHNGuardStanfordHt: 6-3Wt: 251Born: 5-21-434th Year (FA for '66)

**PRO:** Before the reporting date for veterans at training camp in 1968 John came to the California Lutheran Campus with two purposes in mind: one, he was still talking contract, and, two, he wanted to demonstrate that he could now touch his toes. Wilbur, aggressive, competitive and fast (5.0) had worked on weights to the point his body was stiff. Offensive line coach Jim Myers had sought to add to these characteristics a little more agility. Voila, Wilbur could touch his toes, a difficult feat before this. It came at a good time as Leon Donohue did not respond as quickly as hoped



TOWNES

WALKER

WIDBY

WILBUR

WRIGHT

for to his surgery and was slow coming around. Wilbur, who had done a good job on specialty teams, was now ready to become the starter. He was the starter throughout and should do nothing but improve. "Wilbur," says Myers, "would attack Hell with a bucket of water." Wilbur is one of several free agents in key Cowboys positions. "I'm grateful for the break the Cowboys gave me," says John.

COLLEGE: Was three-year regular for Stanford . . . as junior in 1963, made 13 tackles playing defensive end against Notre Dame on national TV . . . also played rugby and wrestled. pERSONAL: Married Carole Halsey in January, 1967 . . . lives

**pERSONAL:** Married Carole Halsey in January, 1967 . . . lives in Los Angeles (his hometown) during off-season where at UCLA he took his Master's in Finance with a 3.8 average.

> WILBUR'S COWBOYS RECORDS Opponents' Fumble Recoveries Year No. Yds. Avg. Long TD 1968 1 0 0.0 0 0

# WRIGHT, RAYFIELD Tackle Ft. Valley State (Ga.) Ht: 6-7 Wt: 250 Born: 8-23-45 3rd Year (D-7 for '67)

**PRO:** Everyone's heard the yelling to "take it off." Rayfield's heard that one and also to "put it on." What they're talking about is weight and it's happened to him three different times while the decision was being made whether he should be an interior lineman or a tight end. "I'm glad they're settled on one position," Rayfield says. "With my frame it isn't easy to lose all of that weight." Originally, the thought was defensive line. Then it was tight end or offensive line, and now it is settled: tackle on offense. None of the thoughts were bad ones and it should be just a matter of time until he becomes a strong player.

**COLLEGE:** From Ft. Valley State in Georgia, "Big Tom" was all-Conference football and basketball player as well as track man. He logged 50 flat quarter.

**PERSONAL:** From Griffin, Georgia, Wright now makes his home in Dallas and was married in 1968 to long-time sweetheart, Andrea Joyce Lampkin in Atlanta.

			WRIGHT	2 001	WBOTS RECORDS					
		shing				Rec	eiving			
Year	No.	Yds.	Avg. Long	TD	Year	No.	Yds.	Avg.	Long	TD
1968	I -	-10 -	-10.0 -	0	1968	. 1	15	15.0	15	1

43

# **Cowboys All-Time Roster**

Andrie, George, DE, Marquette, 1962-68 Babb, Gene, LB-FB, Austin College, 1960-61 Baker, Sam, Kicker, Oregon State, 1962-63 Barnes, Gary, OE, Clemson, 1963 Baynham, Craig, RB, Georgia Tech, 1967-68 Bercich, Bob, DHB, Michigan State, 1960-61 Bielski, Dick, OE, Maryland, 1960-61 Bishop, Don, DHB, City College of Los Angeles, 1960-65 Boeke, Jim, OT, Heidelberg, 1964-67 Borden, Nate, DE, Indiana, 1960-61 Braatz, Tom, LB, Marquette, 1960 Braafute, Byron, OT, Southern Mississippi, 1960-61 Brock, Clyde, DT, Utah State, 1962-63 Bullocks, Amos, OHB, Southern Illinois, 1962-64 1962-64 Burkett, Jackie, LB, Auburn, 1968 Butler, Bill, DHB, Chattanooga, 1960 Clark, Mike, K, Texas A&M, 1968 Clark, Monte, OT, USC, 1962 Clark, Phil, DB, Northwestern, 1967-68 Clarke, Frank, OE, Colorado, 1960-67 Cole, Larry, DE, Hawaii, 1968 Colvin, Jim, DT, Houston, 1964-66 Cone, Fred, PAT-FG, Clemson, 1960 Connelly, Mike, C, Utah State, 1960-67 Cronin, Gene, DE, COP, 1960 Cvercko, Andy, G, Northwestern, 1961-62 Daniels, Dick, DB, Univ. of Pacific {Ore.}, 1966-68 1966-68 1766-68 Davis, Donnie, OE, Southern, 1962 Davis, Sonny, LB, Baylor, 1961 Deters, Harold, K, No. Carolina St., 1967 Dial, Buddy, OE, Rice, 1964-66 Dickson, Paul, OT, Baylor, 1960 Diehl, John, DT, Virginia, 1965 Doelling, Fred, DHB, Penn, 1960 Donohue, Leon, OG, San Jose State, 1965-57 1965-67 Doran, Jim, OE, Iowa State, 1960-61 Doran, Jim, OE, Iowa State, 1960-61 Dowdle, Mike, FB-LB, Texas, 1960-62 Dugan, Fred, OE, Dayton, 1960 Dunn, Perry Lee, OHB, Mississippi, 1964-65 Dupre, L. G., OHB, Baylor, 1960-61 East, Ron, DT, Montana State, 1967-68 Edwards, Dave, LB, Auburn, 1963-68 Falls, Mike, G, Minnesota, 1960-61 Fisher, Ray, OT, Eastern Illinois, 1960 Folkins, Lee, OE, Washington, 1962-64 Franckhauser, Torm, DHB, Purdue, 1960-61 Frank, Bill, OT, Colorado, 1964 Frost, Ken, DT, Tennessee, 1961-62 Fry, Bob, OT, Kentucky, 1960-64 Gaechter, Mike, DHB, Oregon, 1962-68 Garrison, Walt, FB, Oklahoma State, 1966-68 1964-65 1966-68 Gent, Pete, OE, Michigan State, 1964-68 Gibbs, Guy, QB, TCU, 1963 Gonzaga, John, DE, no college, 1960 Granger, Charlie, OT, Southern, 1961 Green, Allen, K, Mississippi, 1961 Green, Cornell, DHB, Utah State, 1962-68

Gregory, Glynn, OE-DHB, SMU, 1961-62 Grottkau, Bob, G, Oregon, 1961 Guy, Buzz, G, Duke, 1960 Hansen, Wayne, LB, Texas Western, 1960 Harris, Jim, DHB, Oklahoma, 1961 Hayes, Bob, OE, Florida A&M, 1965-68 Hayes, Wendell, OHB, Humboldt State, 1963 Hays, Harold, LB, Southern Mississippi, 1963-67 1963-67 Healy, Don, DT, Maryland, 1960-61 Heinrich, Don, QB, Washington, 1960 Herchman, Bill, DT, Texas Tech, 1960-61 Homan, Dennis, FL, Alabama, 1968 Houser, John, C-G, Redlands, 1960-61 Howley, Chuck, LB, West Virginia, 1961-68 Howton, Bill, OE, Rice, 1960-63 Hoyem, Lynn, C-G, Long Beach State, 1962 (2000) 1962-63 Humphrey, Buddy, QB, Baylor, 1961 Husmann, Ed, DT, Nebraska, 1960 Isbell, Joe Bob, G, Houston, 1962-65 Johnson, Mitch, OG, UCLA, 1965 Jordan, Lee Roy, LB, Alabama, 1963-68 Kowalczyk, Walt, FB, Michigan State, 1960 Kupp, Jake, G, Washington, 1964-65 LeBaron, Eddie, QB, COP, 1960-63 Lewis, D. D., LB, Mississippi State, 1968 Lewis, Woodley, OE, Oregon, 1960 Lilly, Robert, DE-DT, TCU, 1961-68 Liscio, Tony, OT, Tulsa, 1963-64, 66-68 Livingston, Warren, DHB, Arizona, 1961-66 Lockett, J. W., FB, Central (Okla.) State, 1961-62 1962-63 1961-62 Logan, Obert, DHB, Trinity (Texas), 1965-66 Long, Bob, LB, UCLA, 1962 Lothridge, Billy, P-QB, Georgia Tech, 1964 Maegle, Dick, DHB, Rice, 1961 Manders, Dave, C, Michigan State, 1964-66, 68 Marsh, Amos, FB, Oregon State, 1961-64 Marshews, Ray, OE, Clemson, 1960 McCreary, Bob, OT, Wake Forest, 1961 McDaniels, David, FL, Mississippi Valley, 1968 McDonald, Tommy, OE, Oklahoma, 1964 McDinald, Tommy, OE, Oklahoma, 1964 McIlhenny, Don, FB, SMU, 1960-61 Memmelaar, Dale, G, Wyoming, 1962-63 Meredith, Don, QB, SMU, 1960-68 Meyers, John, DT, Washington, 1962-63 Mooty, Jim, DHB, Arkansas, 1960 Morton, Craig, QB, California, 1965-68 Murchison, Ola Lee, OE, Pacific U., 1961 Neely, Ralph, OT, Oklahoma, 1965-68 Niland, John, OG, Iowa, 1966-68 Nolan, Dick, DHB, Maryland, 1962 Norman, Pettis, OE, J. C. Smith, 1962 Norman, Pettis, OE, J. C. Smith, 1962-68 Norton, Jerry, DHB, SMU, 1962 Nutling, Ed, OT, Georgia Tech, 1963 Nye, Blaine, G, Stanford, 1968 Overton, Jerry, DHB, Utah, 1963 Patera, Jack, LB, Oregon, 1960-61 Perkins, Don, OHB, New Mexico, 1961-68

Poimboeuf, Lance, K. Southwestern La., 1963

A DESCRIPTION OF THE OWNER.

5

Porterfield, Garry, DE, Tulsa, 1965 Pugh, Jethro, DT, Elizabeth City State, 1965-68 Putnam, Duane, G, COP, 1960 Randle, Sonny, E, Virginia, 1968 Reese, Guy, DT, SMU, 1962-63 Reeros, Dan, OHB, South Carolina, 1965-68 Renfro, Mel, DHB, Oregon, 1964-68 Rentrel, Lance, FL, Oklahoma, 1967-68 Rhome, Jerry, QB, Tulsa, 1965-68 Ridgway, Colin, K, Lamar Tech, 1965 Ridgway, Colin, K, Lamar Tech, 1965 Ridgway, Colin, K, Lamar Tech, 1965-68 Ridgway, Colin, K, Lamar Tech, 1965-68 Ridgway, Colin, K, Lamar Tech, 1965-68 Schoenke, Ray, OT, SMU, 1963-64 Schoenke, Ray, OT, SMU, 1960 Shy, Les, HB, Long Beach St., 1966-68 Simmons, Dave, LB, Georgia Tech, 1968 Smith, J. D., OHB, North Carolina A&T, 1965-66

FACT

Smith, Jim Ray, G-OT, Baylor, 1963-64 Stephens, Larry, DE, Texas, 1963-67 Stiger, Jim, OHB, Washington, 1963-65 Stokes, Sims, FL, No. Arizona, 1967 Stynchula, Andy, DE, Penn State, 1968 Talbert, Don, OT-DE, Texas, 1962, 65 Townes, Willie, DE, Tulsa, 1966-68 Tubbs, Jerry, LB, Oklahoma, 1960-67 Van Raaphorst, Dick, FG, Ohio State, 1964 Villanueva, Danny, K, New Mexico State, 1965-67 Walker, Malcolm, C, Rice, 1966-68 Wayt, Russell, LB, Rice, 1965 Whitfield, A. D., OHB, North Texas St., 1965 Wilbur, John, OT, Stanford, 1966-68 Wisener, Gary, DHB, Baylor, 1960 Wright, Rayfield, TE, Ft. Valley State, 1967-68 Youmans, Maury, DE, Syracuse, 1964-65

# Honor Roll by Colleges

Alabama' 2; Arizona 1; Arkansas 1; Auburn 2; Austin College 1; Baylor 6; California 1; Central (Okla.) State 1; Chattanooga 1; City College of Los Angeles 1; Clemson 3; College of the Pacific 3; Colorado 2; Dayton 1; Duke 1; Eastern Illinois 1; Elizabeth City State 1; Florida A&M 1; Fort Valley State 1;

Georgia Tech 4; Hawaii 1; Heidelberg 1; Houston 2; Humboldt State 1; Indiana 1; Iowa State 1; Iowa 1; Johnson C. Smith 1; Kansas 1; Kentucky 1; Lamar Tech 1; Long Beach State 2; Marquette 2; Maryland 3; Michigan State 4; Minnesota 1; Mississippi 2; Mississippi State 1; Mississippi Valley 1; Montana State 1; Nebraska 1; New Mexico State 1; New Mexico 1;

North Carolina A&T 1; North Carolina State 1; North Texas State 1; Northern Arizona 1; Northwestern 2; Ohio State 1; Oklahoma State 1; Oklahoma 5; Oregon State 2; Oregon 5; Pacific Univ. (Calif.) 2; Pacific Univ. (Ore.) 1; Penn State 1; Pennsylvania 1; Purdue 1; Redlands 1; Rice 5; San Jose State 1; South Carolina 1; Southern Illinois 1; SMU 8; Southern Mississippi 2; Southern University 2;

Southwestern Louisiana 1; Stanford 2; Syracuse 2; TCU 2; Tennessee 2; Texas 3; Texas A&M 1; Texas Tech 1; Texas Western 1; Trinity (Texas) 1; Tulsa 4; UCLA 2; University of Southern California 1; Utah State 3; Utah 2; Virginia 2; Wake Forest 1; Washington 5; West Virginia 1; Wyoming 1.

# Saints In Capitol Division

For the 1969 season, the last under the current NFL-AFL alignment, the New York Giants have moved back to the Century Division and the New Orleans Saints will be playing in the Capitol Division with the Cowboys.

EA	21	WEST			
Capitol	Century	Central	Coastal		
Dallas	Cleveland	Chicago	Atlanta		
New Orleans	New York	Detroit	Baltimore		
Philadelphia	Pittsburgh	Green Bay	Los Angeles		
Washington	St. Louis	Minnesota	San Francisco		

# **Cowboys All-Time Draft**

# 1961

1. (a) Choice traded along with sixth choice to Washington for Eddie LeBaron, qb. College of Pacific, 5-7, 160; (b) Choice from Cleveland for first round pick in 1962: Bob Lilly, t, Texas Christian University, 6-5, 242; 2. E. J. Holub, lb, Texas Tech, 6-4, 218 (went to AFL); 3. Stew Barber, g, Penn State, 6-3, 230 (went to AFL); 4. Sonny Davis, e, Baylor, 6-2, 210; 5. Choice traded to San Francisco for Gene Babb, fb, Austin College, 6-3, 220; 6. Choice traded, along with first choice, to Washington for LeBaron; 7. Art Gilmore, hb, Oregon State, 6-0, 200; 8. Don Talbert, t, Texas, 6-5, 220; 9. Glenn Gregory, hb, SMU, 6-2, 195; 10. Choice traded to Green Bay for Fred Cone, fb-k, Clemson, 5-11, 198; 11. Norris Stevenson, hb, Missouri, 6-1, 205; 12. Lowndes Shingler, qb, Clemson, 6-1, 205; 13. Don Goodman, hb, Florida, 6-0, 200; 14. Bill Show, t, Georgia Tech, 6-3, 222, (went to AFL); 15. Julius Varnado, t, San Francisco State, 6-4, 220, (went to AFL); 16. Jerry Steffen, hb, Colorado, 6-0, 190; 17. Everett Cloud, hb, Maryland, 6-0, 190; 18. Randy Williams, hb, Indiana, 6-3, 208; 19. Lynn Hoyem, c, Long Beach State, 6-4, 225; 20. Jerry Morgan, qb, Iowa State, 6-3, 195.

### 1962

1. Choice traded to Cleveland for first round pick in 1961 when Cowboys picked Bob Lilly; 2. Sonny Gibbs\*, qb, SMU, 6-7, 225; 3. (a) Choice to Chicago for **Don Meredith**, gb, SMU, 6-3, 200; (b) Choice from Cleveland for Duane Putnam, g, College of Pacific, 6-0, 221: Bobby Plummer, g, TCU, 6-2. 235: 4. Choice to San Francisco for Bill Herchman. dt. Texas Tech. 6-1. 249: 5. Choice to Los Angeles for Jimmy Harris, db, Oklahoma, 6-1, 184: 6. (a) Donnie Davis, e, Southern University, 6-2, 235; (b) Choice and Allen Green from New York for Fred Dugan: George Andrie, e. Marquette. 6-7, 247; 7. Choice to Los Angeles for John Houser, g. Redlands U. 6-4. 245; 8. Ken Turecud, b. Michigan, 6-1, 198; 9. Choice to Baltimore for Don Perkins, rb. New Mexico, 5-10, 200; 10. John M. Longmeyer, g. Southern Illinois, 6-3, 230; 11. Larry Hudas, e, Michigan State, 6-4, 208; 12. Choice to Green Bay for Steve Meilinger, e, Kentucky, 6-2, 230; 13. Robert Moses, e. Texas, 6-3, 211; 14. Harold Hays\*, g. Southern Mississippi, 6-3, 218; 15. Guy Reese, t. SMU, 6-5, 238; 16. Robert Johnston, t. Rice, 6-4, 215: 17. Ray Jacobs, t, Howard Payne, 6-3, 265 (went to AFL); 18. Dave Cloutier\*, b, Maine, 6-0, 195, (went to AFL); 19. Paul Holmes, t, Georgia, 6-5, 220; 20. Amos Bullocks, b, Southern Illinois, 6-1, 197.

#### 1963

1. Lee Roy Jordan, Ib, Alabama, 6-2, 210; 2. Choice traded, along with ninth choice, to Chicago for Chuck Howley, Ib, West Virginia, 6-2, 225; 3. Jim Price, Ib, Auburn, 6-3, 225; 4. Whaley Hall\*, g, Mississippi, 6-3, 230; 5. Choice traded to New York for Dick Nolan, db, Maryland, 6-1, 185; 6. Choice traded to Green Bay for John Sutro, 6-4, 245; 7. Marv Clothier, g, Kansas, 6-4, 220; 8. Choice traded to Green Bay for Lee Folkins, e, Washington, 6-5, 220; 9. Choice traded to Chicago; 10. Rod Scheyer, t, Washington, 6-2, 220; 11. Ray Schoenke, c, SMU, 6-3, 225; 12. Bill Perkins, b, Iowa, 6-2, 218; 13. Paul Wicker\*, t, Fresno State, 6-5, 248; 14. Lou **Cioci**, Ib, Boston College, 6-2, 225; **15.** Jerry Overton, b, Utah, 6-2, 192; **16.** Dennis Golden, t, Holy Cross, 6-4, 235; **17.** Ernest Parks\*, g, McMurry, 6-4, 230 (went to AFL); **18.** Bill Frank, t, Colorado, 6-4, 250; **19.** Jim Stiger, b, Washington, 5-11, 195; **20.** Tommy Lucas, e. Texas, 6-3, 218.

# 1964

1. Choice traded to Pittsburgh for Buddy Dial, fl, Rice, 6-1, 195; 2. Mel Renfro, b, Oregon, 6-0, 195; 3. Choice traded to Los Angeles for Bob Long and John Meyers: 4. Perry Lee Dunn, b, Mississippi, 6-2, 205; 5. Choice traded to Green Bay for Gary Barnes, Clemson, 6-4, 210; 6. (a) Billy Lothridge, qb, Georgia Tech, 6-1, 188; (b) Choice from Cleveland for Andy Cvercko: Jim Curry, e, Cincinnati, 6-4, 215; (c) Choice from Green Bay for Jerry Norton: Jimmy Evans, e, Texas Western, 6-1, 194; 7. Bob Hayes\*, wr, Florida A & M, 5-11, 189; 8. Al Geverink, b, UCLA, 6-2, 190; 9. Jake Kupp, e, Washington, 6-3, 215; 10. Roger Staubach\*, qb, Navy, 6-2, 190; 11. Bobby Crenshaw, g, Baylor, 6-3, 230 (went to AFL); 12. Johnny Norman, e, Northwestern Louisiana, 6-1, 185; 13. Jerry Rhome, qb, Tulsa, 6-0, 185; 14. Jim Worden, Ib, Wittenberg, 6-1, 230; 15. Bill Van Burkleo, b, Tulsa, 5-11, 185; 16. Paul Cercel, c, Pittsburgh, 6-2, 222; 17. Harry Abell, e, Missouri, 6-3, 212 (went to AFL); 18. No selection (player chosen not eligible); 19. H. D. Murphy, b, Oregon, 6-0, 190; 20. John Hughes, Ib, SMU, 6-2, 220.

¢

#### 1965

1. Craig Morton, qb, California, 6-4, 215; 2. Malcolm Walker, lb, Rice, 6-4, 245; 3. Choice traded to Green Bay (who traded it to New York) for John Roach, qb, SMU, 6-3, 205; 4. (a) Jim Sidle, b, Auburn, 6-2, 215; (b) Choice from Detroit for Sonny Gibbs: Bob Svihus, t, USC, 6-4, 240 (went to AFL); 5. Roger Pettee, lb, Florida, 6-4, 230; 6. Sonny Utz, rb, VPI, 5-11, 215; 7. Brig Owens, b, Cincinnati, 5-11, 183; 8. Russell Wayt, lb, Rice, 6-4, 235; 9. Jim Zanios, fb, Texas Tech, 6-0, 215; 10. Gaylon McCollough, c, Alabama, 6-3, 215; 11. Jethro Pugh, t, Elizabeth City State, 6-6, 255; 12. Ernie Kellerman, qb, Miami (Ohio), 6-0, 175; 13. Jack Schraub, e, California, 6-6, 210; 14. Gary Porterfield, e, Tulsa, 6-3, 235; 15. Gene Foster, b, Arizona State, 6-0, 195 (went to AFL); 16. Doug McDougal, e, Oregon State, 6-4, 228; 17. Mitch Johnson, t, UCLA, 6-4, 245; 18. Martin Amsler, t, Evansville, 6-5, 250; 19. Marv Rettenmund, hb, Ball State, 5-10, 195 (did not play); 20. Ron Barlow\*, t, Kansas State, 6-2, 230.

### 1966

1. John Niland, g, Iowa, 6-3, 245; 2. Willie Townes\*, de, Tulsa, 6-5, 265; 3. Choice to San Francisco for Leon Donohue, g, San Jose State, 6-4, 252; 4. Choice to Baltimore for Ralph Neely, t, Oklahoma, 6-6, 252; 5. (a) Choice to San Francisco for J. D. Smith, rb, North Carolina A & T, 6-1, 206; (b) Choice from Baltimore thru Detroit for Amos Marsh: Walt Garrison, rb, Oklahoma State, 6-0, 209; 6. Bob Dunlevy, e, West Virginia, 6-4, 195; 7. Art Robinson, e, Florida A & M, 6-0, 208; 8. Don Kunit, .b, Penn State, 6-2, 200; 9. Darrell Elam, fl, West Virginia Tech, 6-2, 189; 10. Mason Mitchell, rb, Washington, 6-1, 170; 11. Austin Denney\*, e, Tennessee, 6-2, 225; 12. (a) Choice from Pittsburgh for Lee Folkins: Les Shy, rb, Long Beach State, 6-1, 200; (b) Craig Baynham\*, rb, Georgia Tech, 6-1, 200; 13. Ronnie Lamb, b, South Carolina, 6-2, 216; 14. Lewis Turner, rb, Norfolk State, 6-2, 183; 15. Mark Gartung\*, dt, Oregon State, 6-4, 255; 16. Tom

47

Piggee, rb. San Francisco State, 5-11, 200; 17. George Allen, t, West Texas State, 6-7, 245 (went to AFL); 18. Steve Orr, dt, Washington, 6-4, 230, 19. Byron Johnson, e, Central Washington State, 6-5, 255; 20. Lou Hudson, fl, Minnesota, 6-5, 220 (pro basketball).

### 1967

1. Choice given along with second and two fifths, to Houston for Ralph Neely, t, Oklahoma, 6-6, 265; 2. (Neely); 3. Phil Clark, db, Northwestern, 6-2, 207; 4. Curtis Marker, g, Northern Michigan, 6-2, 253; 5. (a) Choice and Jim Steffen from Washington for Brig Owens, Mitch Johnson & Jake Kupp: (Neely); (b) Choice from Cleveland for Joe Bob Isbell: (Neely); (c) Choice to Green Bay for Henry Gremminger; 6. Sims Stokes, e, Northern Arizona, 6-1, 198; 7. Rayfield Wright, t, Ft. Valley State, 6-7, 235; 8. Steve Laub, qb, Illinois Wesleyan, 6-1, 190; 9. Byron Morgan, db, Findlay (Ohio), 6-3, 212; 10. Eugene Bowen, rb, Tennessee A&I, 5-8, 210; 11. Pat Riley, e, Kentucky, 205 (pro basketball); 12. Harold Deters, k, North Carolina State, 6-0, 200; 13. Al Kerkian, de, Akron, 6-6, 235; 14. Tom Boyd, g, Tarleton State, 6-3, 250; 15. Leavie Davis, db, Edward Waters College (Florida), 6-4, 210; 16. Paul Brothers, hb, Oregon State, 6-1, 195 (went to Canada); 17. George Adams, lb, Morehead State (Kentucky), 6-2, 218.

### 1968

1. Dennis Homan, fl, Alabama, 6-1, 181; 2. David McDaniels, e, Mississippi Valley, 6-4, 200; 3. (a) Choice to Minnesota for Lance Rentzel, Oklahoma; (b) Choice from Chicago for Austin Denney and Mac Percival; Ed Harmon, Ib, Louisville, 6-4, 246; 4. (a) Choice to New Orleans for Larry Stephens, Texas; (b) Choice from New York for Jim Colvin, Houston: John Douglas, Ib, Missiouri, 6-2, 215; 5. Blaine Nye, g, Stanford, 6-4, 255; 6. D. D. Lewis, Ib, Missiouri, 6-2, 215; 5. Blaine Nye, g, Stanford, 6-4, 255; 6. D. D. Lewis, B, Missiouri, 6-2, 216; 7. Bob Taucher, t, Nebraska, 6-4, 251; 8. Frank Brown, de, Albany (Ga.) State, 6-3, 249; 9. Ken Kmiec, db, Illinois, 6-2, 187; 10. Ben Olison, fl, Kansas, 6-1, 170; 11. Ron Shotts, rb, Oklahoma, 6-0, 206 (did not play); 12. Wilson Whitty, Ib, Boston University, 6-3, 224; 13. Carter Lord, te, Harvard, 6-2, 214; 14. Ron Williams, db, West Virginia, 6-2, 190 (pro basketball); 15. Tommy Lunceford, p, Auburn, 6-2, 202; 16. Larry Cole, de, Hawaii, 6-5, 250; 17. George Nordgren, rb, Houston, 6-0, 200.

### 1969

1. Calvin Hill, rb, Yale, 6-3, 230; 2. Richmond Flowers, wr, Tennessee, 6-0, 183; 3. (a) Tom Stincic, 1b, Michigan, 6-2, 226; (b) Choice from San Francisco for Harold Hays: Halvor Hagen, de, Weber State, 6-5, 250; 4. Choice to New Orleans for Dave Simmons; 5. (a) Choice to Baltimore for Andy Stynchula; (b) Choice from Los Angeles for Coy Bacon: Chuck Kyle, 1b, Purdue, 6-1, 220; 6. Rich Shaw, fl, Arizona State, 6-4, 205; 7. Larry Bales, wr, Emory & Henry, 5-11, 185; 8. Elmer Benhardt, 1b, Missouri, 6-2, 200; 9. Claxton Welch, rb, Oregon, 5-11, 200; 10. Stuart Gottlieb, g, Weber State, 6-5, 250; 11. Clarence Williams, dt, Prairie View A & M, 6-5, 250; 12. Bob Belden, qb, Notre Dame, 6-2, 210; 13. Rene Matison, wr, New Mexico, 6-0, 185; 14. Gerald Lutri, t, Northern Michigan, 6-4, 256; 15. Bill Justus, db, Tennessee, 6-1, 180; 16. Floyd Kerr, db, Colorado State, 6-3, 195; 17. Bill Bailey, dt, Lewis & Clark, 6-4, 260.

\*Drafted as future.

# **Historical Highlights**

# 1960

NFL FRANCHISE—Clint Murchison, Jr., and Bedford Wynne were awarded an expansion franchise in the NFL at the annual league meeting in Miami Beach, Fla. The Cowboys were to play as a "swing" team, playing every other team one time during their first season, although listed in the Western Conference standings (January 28).

COWBOYS STOCKED—A player pool was set up in a league meeting at L.A., with each of 12 NFL teams freezing 25 names on its roster and the Cowboys allowed to pick three from each team for a total of 36 veterans. Dallas, once given the list, had to select its 36 players within 24 hours (March 13).

ŗ

ı

TRAINING STARTS—Rookies report to first Cowboys camp at Pacific U., in Forest Grove, Oregon (July 9).

FIRST PRE-SEASON GAME—The Cowboys, less than six months in existence, get their first test and drop a 10-16 pre-season game to San Francisco in Seattle (August 6).

FIRST HOME GAME—In their Dallas debut, in the Salesmanship Club pre-season game, the Cowboys led the World Champion Baltimore Colts into the final minute before a 71-yard pass from Johnny Unitas to Lenny Moore gave the Colts a 14-10 victory (August 19).

FIRST VICTORY—In a pre-season game at Louisville, Ky., the Cowboys beat New York's Giants, 14-3, with Frank Clarke catching touchdown passes of 73 yards (Eddie LeBaron) and 74 yards (Don Meredith). (August 27).

FIRST LEAGUE GAME—In their first league game, Dallas fell to Pittsburgh, 35-28, with Bobby Layne leading a fourth period Steeler rally (Sept. 24, Saturday night).

STREAK SNAPPED—Dallas snaps a 10-game loss streak by tying New York, 31-31, at Yankee Stadium (Dec. 4).

## 1961

TRAINING STARTS — Rookies launch training at new campsite — St. Olaf College in Northfield, Minn. (July 9).

FIRST LEAGUE WIN — Scoring ten points in the final 56 seconds, the Cowboys score their first NFL victory, 27-24, over Pittsburgh in the '61 league opener in the Cotton Bowl. Allen Green's 27-yard field goal on the game's final play won it before 23,500 (Sept. 17).

# 1962

TRAINING STARTS — Team begins training at new campsite — Northern Michigan College in Marquette, Mich. (July 13).

**PENALTY HISTORY** — For the first time in anyone's memory in an

NFL game, points were awarded for a penalty. The Cowboys were detected holding in the end zone on a 99-TD pass from LeBaron to Clarke, and Pittsburgh was awarded a safety. The Steelers eventually won, 30-28 (Sept. 23).

100-YARD FIRSTS — Cowboys Amos Marsh returned a kickoff 101 yards and Mike Gaechter returned a pass interception 100 yards, both plays for fourth quarter TD's in a 41-19 win over Philadelphia in Dallas. It was the first time in NFL history that two 100-yard runs had been made in the same game, much less by the same team in the same quarter (Oct. 14).

### 1963

SHIFT TO KANSAS CITY—The rival Dallas Texans of the AFL announce they are moving the franchise to Kansas City (Feb. 8).

CALIFORNIA TRAINING SITE - The Cowboys open training at California Lutheran College in Thousand Oaks, Calif. (July 12).

HOWTON SETS RECORD — Bill Howton broke Don Hutson's alltime receiving mark with a 14-yard catch against Washington (there). Hutson's record was 7,991 yards and the catch gave Howton an even 8,000 yards (Sept. 29).

ANOTHER HOWTON MARK — Howton breaks another Hutson mark by catching his 490th NFL pass, against NY in Yankee Stadium (Oct. 20). Howton went on to stretch his career total to 503 for 8,459 yards during 1963, then retired.

## 1964

LANDRY CONTRACT — With one year to go on his original contract, Tom Landry is signed to a ten-year extension, in effect giving him an 11-year pact, possibly the longest in major pro sports history (Feb. 5).

## 1965

NEELY AWARDED TO COWBOYS — A U.S. District Court Judge ruled the contract of Oklahoma tackle Ralph Neely with Houston invalid. Neely had signed with Houston before the Gator Bowl game; Dallas signed Neely on Jan. 1 (June 22).

FIRST SELLOUT — An overflow crowd of 76,251 jams the Cotton Bowl for the Cleveland game, notching the team's first home sellout. Cleveland won, 24-17 (Nov. 21).

# 1966

**PLAYOFF BOWL** — After defeating New York, 38-20, in the season finale (and winning five of their last seven games) to get into the Playoff Bowl at Miami, the Cowboys fall to Baltimore, 35-3 (Jan. 15).

NEELY DECISION REVERSED - U. S. Circuit Court of Appeals in

Denver reverses District Court decision, awards tackle Ralph Neely to Houston (May 18).

MERGER — Peace comes to pro football with Cowboys GM Tex Schramm completing two months of negotiations with AFL's Lamar Hunt, resulting in merger of the two leagues under the NFL banner (June 8).

SCHRAMM ELEVATED — Texas E. Schramm, Vice-President and General Manager of the Cowboys from the beginning, was named President of the club by owner Clint Murchison, Jr., who retained the title of Chairman of the Board.

NEELY CASE SOLVED — Dallas and Houston reached agreement in the Ralph Neely case. Neely remained with Dallas with Houston receiving the Cowboys Nos. 1, 2 and two fifth place picks in the 1967 draft (Nov. 17).

THE CHAMPIONSHIP — The Cowboys won their first championship, capturing the Eastern Conference title with a 10-3-1 record, but lost the NFL Championship Game to Green Bay, 34-27.

# 1967

TEXAS STADIUM — On Dec. 23, owner Clint Murchison, Jr., formally announced plans to build Texas Stadium in suburban Irving. The stadium, to be financed through a bond-option plan, would be ready for the 1970 season. The stadium would seat a minimum of 58,000.

SECOND CHAMPIONSHIP — Under the NFL's new format, the Cowboys easily won the Capitol Division and defeated Cleveland, Century Division winner, 52-14, in the Cotton Bowl for the Eastern conference championship. However, on Dec. 31 in Green Bay, the Cowboys lost their second bid for an NFL title, falling to the Packers, 21-17, in the 13 degree below weather.

# 1968

**TEXAS STADIUM** — On December 26th, the Tecon Corporation bid of \$17,964,000.00 was accepted by the Irving City Council and it was full speed ahead.

WIN CAPITOL — For the second straight year the Cowboys won the Capitol Division, but for the first time in three years the Cowboys did not win the Eastern Championship, being upset at Cleveland, 31-20, on December 21st. Dallas won the Runner-Up Bowl over Minnesota, 17-13.

## 1969

TEXAS STADIUM — On June 29th, Bert Rose was named general manager of Texas Stadium.

# **Dallas Cowboys 1969 Veteran Roster**

j

						NFL	
NC		POS.	HT.	WT.	AGE	YR.	COLLEGE
66	Andrie, George	DE	6-7	250	29	8	Marquette
46	Baynham, Craig	RB	6-1	206	25	3	Georgia Tech
60	Burkett, Jackie	LB	6-4	228	32	9	Auburn
83			6-1	205	28	7	Texas A & M
37	Clark, Phile.	DB	6-2	210	23	3	Northwestern
63			6-4	255	23	2	Hawaii
40	Conrad, Bobby Joe	FL	6-2	200	33	12	Texas A&M
21	Daniels, Dick	DB	5-9	180	24	4	Pacific (Oregon)
89	Ditka, Mike		6-3	225	29	9	Pittsburgh
77	East, Ron	DT	6-4	242	26	3	Montana State
52	Edwards, Dave	LB	6-1	228	29	7	Auburn
27	Gaechter, Mike	DB	6-0	1 <del>9</del> 0	29	8	Oregon
32	Garrison, Walt	RB	6-0	205	25	4	Oklahoma State
34	Green, Cornell	DB	6-3	208	29	8	Utah State
22	Hayes, Bob		5-11	185	26	5	Florida A & M
24	Homan, Dennis	. FL	6-1	181	23	2	Alabama
54	Howley, Chuck		6-2	225	33	11	West Virginia
23	Johnson, Mike		5-11	184	25	4	Kansas
55	Jordan, Lee Roy		6-1	219	28	7	Alabama
74	Lilly, Bob	DT	6-5	260	30	9	T. C. U.
72	Liscio, Tony		6-5	255	29	6	Tulsa
44	Logan, Obert*		5-10	180	27	4	Trinity (Texas)
51	Manders, Dave	. C	6-2	250	28	5	Michigan State
14	Morton, Craig	QB	6-4	214	26	5	California
73	Neely, Ralph		6-6	265	25	5	Okiahoma
76	Niland, John		6-3	248	25	4	lowa
84	Norman, Pettis	TE	6-3	220	30	8	J. C. Smith
61	Nye, Blaine	G	6-4	251	23	2	Stanford
75	Pugh, Jethro	DT	6-6	260	25	5	Eliz. City St.
30	Reeves, Dan		6-1	200	25	5	South Carolina
20	Renfro, Mel		6-0	190	27	6	Oregon
19	Rentzei, Lance		6-2	200	25	5	Oklahoma
25	Shy, Les		6-1	200	25	4	Long Beach St.
71	Townes, Willie		6-4	265	26	4	Tulsa
57	Walker, Malcolm		6-4	249	26	4	Rice
10	Widby, Ron	P	6-4	210	23	2	Tennessee
65	Wilbur, John Wright, Rayfield	G	6-3	240	26	4	Stanford
85			6-7	250	23	3	Fort Valley St.
~ •							

\* Logan on taxi squad entire '68 season

# Dallas Cowboys 1969 Rookie Roster

				ном	
NAME POS.	HT.	WT.	AGE	ACQ'D.	COLLEGE
Albery, Vernon K	6-0	200	22	FÅ	Muskingum
Bailow Rill DT	6-5	255	22		
Bailey, Bill				D17-{69}	Lewis & Clark
Bailey, Nolan TE	'6-2	240	24	FA	Prairie View A&M
Bales, Larry S	6-0	190	22	D7-(69)	Emory & Henry
Belden, Bob QB	6-2	205	22	D12-(69)	Notre Dame
Benhardt, ElmerLB	6-3	223	22	D8-(69)	Missouri
Brooks, Carson LB	6-2	225	21	FA	Illinois
Brown, Otto S-CB	6-1	188	-22	FA	Prairie View A&M
Burton, Ron WR-CB					
		180	21	FA	Colgate
Carlson, Richard TE	6-4	210	22	FA	Maryland
Casey, RandyT	6-6	260	22	FA	George Fox
Davidson, Ron	5-10	177	23	FA	Virginia Tech
Dickey, David	6-1	208	23	FA	Arkansas
Docks Wayman RB	6-0	190	24	FA	Clark College
Edmonds, Kenneth K	6-2	235	23	FA	Norfolk
Emmerich, Richard RB	6-0	208	22	FA	Northwestern
Fee, Tom	6-4	255	22	FA	Portland State
Flowers, Richmond S-WR	6-0	183	22	D2-(69)	Tennessee
Gilmore, Vernon S-CB	6-0	181	22	FA	Willamette
Gottlieb, Stuart G	6-5	258	22	D10-(69)	Weber State
Gottlieb, Stuart. G Griffin, Larry	6-3	195	22	FA	Oregon Tech
Hagen, Halvor DE	6-5				Weber State
		253	22	D3b-(69)	
Harmon, Ed. LB	6-4	240	22	D3-{68}	Louisville
Hendrix, David RB	6-1	203	22	FA	Livingstone
Hews, Charles	6-5	260	23	FA	Maine
Hill, Calvin RB	6-3	230	22	DI-(69)	Yale
Howard, Isaac S-CB	6-2	197	22	FA	Colorado
Huckel, Wayne S-CB	6-2	195	22	FA	Davidson
loffeter laws SCP	6-3				Trinity
Jeffries, LarryS-CB Jenkins, TonyK		199	22	FA	West Texas State
Jenkins, Iony	6-0	190	22	FA	
Jones, Henry	6-1	185	22	FA	Tuskegee Inst.
Jones, Stephen	6-0	205	22	FA	Oregon
Jonsson, Robert T	6-5	245	23	FA	Los Angeles St.
Justus, Bill	6-1	180	21	D15-169)	Tennessee
Kerr, Floyd S-CB	6-3	195	21	D16-(69)	Colorado State
Kmiec, Ken S	6-2	225	22	D9-(68)	Illinois
Kyle, Chuck LB	6-1	223		D5b-(69)	Purdue
			22		Rocky Mt. State
Leggett, Edward S-CB	6-3	200	22	FA	
Litten, Charles	6-3	215	22	FA	Minnesota
Lutri, Gerald	6-4	253	22	D14-(69)	N. Michigan
Mason, LeroyWR	6-1	185	24	FA	Jackson State
Matison, Rene WR	5-11	188	23	D13-(69)	New Mexico
McLoud, Eddy C	6-2	240	23	FA	Michigan State
Murphy, James K-P	6-0	195	25	FA	Utah State
	6-3				Colgate
Nagle, Peter		237	22	FA	
Nordgren, George RB Odom, Bob WR	6-0	200	24	D17-(68)	Houston
Odom, Bob	6-3	205	23	FA	Idaho State
Pappas, Nick	6-0	195	22	FA	Memphis State
Pomykacz, Joe LB	6-2	230	23	FA	North Dakota
Reichl, Tom DE	6-6	255	22	FA	St. Norbert
Rucker, Reggie	6-2	190	22	FA	Boston
	6-4			FA	Idaho
Salesky, Ken DT		250	24		
Smith, Greg	6-3	250	21	FA	Livingstone
Spaziani, Frank LB	6-2	225	22	FA	Penn State
Staubach, Roger	6-2	200	27	D10-(64)	Navy
Sterling, Ernest DE Stincic, Tom LB	6-7	250	23	FA	Grambling
Stincic, Tom LB	6-2	230	23	D3a-(69)	Michigan
Swain, Eric	6-4	234	23	FA	Pomona
Swanson, Bruce K	6-1	185		FA	North Park
			22		J. C. Smith
Tate, Ivory	6-2	198	22	FA	
Veeder, Mike DE	6-4	220	23	FA	Colorado
Webb, Russ C	6-2	234	22	FA	American Inst.
Welch, Claxton RB	5-11	203	22	D9-(69)	Oregon
Williams, Clarence DT	6-5	253	23	D11-(69)	Prairie View A&M
Wortley, George QB	6-4	205	21	FA	Indiana
Zody, Merle K	6-2	230	21	FA	(no college)
	- A	200	÷.		

# **Cowboys on the Road**

3

# (Team and Publicist's Itinerary)

# (Subject to Slight Changes)

LOS ANGELES (Fri., Aug. 8, 8:00 P.M. PDT) Arrive at Coliseum via bus from Thousand Oaks. Return to Thousand Oaks after game.

Publicist-Available upon request, but will work out of Thousand Oaks.

SAN FRANCISCO (Sun., Aug. 17, 1:05 P.M. PDT) Arrive from Thousand Oaks training camp site via United charter Saturday, stay at Hotel Mark Hopkins (phone: 415-392-3434), departing after game for Dallas via American charter. (This game concludes training camp at Thousand Oaks. Remainder will be at Holiday Inn Central in Dallas). Publicist—Arrives Tuesday at Hotel Mark Hopkins.

HOUSTON (Thurs., Aug. 28, 8:00 P.M. CDT) Arrive via Braniff charter Thursday, stay at Sheraton-Lincoln (phone: 713-224-9041). Club will work out in Astrodome upon arrival Thursday afternoon.

Publicist-Arrives Monday at Sheraton-Lincoln.

NEW ORLEANS (Sun., Sept. 28, 1:30 P.M. CDT) Arrive via Braniff charter Saturday, stay at Fontainebleau Motor Hotel (phone: 504-486-6111).

Publicist - Arrives Tuesday at Fontainebleau.

PHILADELPHIA (Sun., Oct. 5, 1:15 P.M. EDT) Arrive via Braniff charter Saturday, stay at Sheraton Hotel (phone: 215-568-3300).

Publicist - Arrives Tuesday at Sheraton.

- ATLANTA (Sun., Oct. 12, 1:30 EDT) Arrive via Braniff charter Saturday, stay at Marriott (phone: 404-688-6500). Club will work out upon arrival Saturday afternoon. Publicist-Arrives Wednesday (A.M.) at Marriott.
- CLEVELAND (Sun., Nov. 2, 1:30 P.M. EST) Arrive via Braniff charter Saturday, stay at Sheraton-Cleveland (phone: 216-861-8000).

Publicist-Arrives Tuesday at Sheraton-Cleveland.

WASHINGTON (Sun., Nov. 16, 1:15 P.M. EST) Arrive via Braniff charter Saturday, stay at Washington Hilton (phone: 202-483-3000).

Publicist-Arrives Tuesday at Washington Hilton.

LOS ANGELES (Sun., Nov. 23, 1:00 P.M. PST) Arrive via Braniff charter Saturday, stay at Sheraton West (phone: 213-382-7171).

Publicist—Arrives Monday at Sheraton.

PITTSBURGH (Sun., Dec. 7, 1:15 P.M. EST) Arrive via Braniff charter Saturday, stay at Pittsburgh Hilton (phone: 412-391-4600).

Publicist-Arrives Tuesday at Hilton.

COWBOYS OPPONENTS

# **ST. LOUIS CARDINALS**

Sept. 21 at Dallas 200 Stadium Plaza St. Louis, Missouri 63102 President — Charles W. Bidwill, Jr. Publicity — Joe Pollack Office Phone — GA 1-0777 (314) Home Phone — JE 5-3321 (314) Colors — Cardinal Red and White Busch Stadium 49,818 Cap.



1968 Record — Won 9, Lost 4, Tied 1; All-Time Record — Won 223, Lost 300, Tied 31.

Coaching Staff — Charley Winner (fourth season), John Cochran, Chuck Drulis, Harry Gilmer, Bob Miller, Ken Shipp, Don Shroyer and Dick Voris.

		(JI. E	buis icaus	series	0-0-13		
Year	Site	Winner-Score	Att.	Year	Site	Winner-Score	Att.
1960	St. Louis	St. Louis, 12-10	23,128	1964	Dailas	St. Louis, 16-6	36,605
1961	Dallas	St. Louis, 31-17	20,500	1964	St. Louis	Dallas, 31-13	28,253
1961	St. Louis	St. Louis, 31-13	15,384	1965	St. Louis	St. Louis, 20-13	32,034
1962	Dallas	St. Louis, 28-24	16,027	1965	Dallas	Dallas, 27-13	38,499
1962	St. Louis	St. Louis, 52-20	14,201	1966	St. Louis	Tie, 10-10	50,673
1963	Dallas	St. Louis, 34-7	36,432	1966	Dallas	Dallas, 31-17	76,965
1963	St. Louis	Dallas, 28-24	12,695	1967	Dallas	Dallas, 46-21	68,787
				1968	St. Louis	Dallas, 27-10	48,296

### **1968 TEAM LEADERS**

RUSHING—Willis Crenshaw, 813 yards on 203 carries for 4.0 avg., 6 TD's; Johnny Roland, 455 yards on 121 carries for 3.8 avg., 2 TD's; Cid Edwards, 214 yards on 31 carries for 6.9 avg., 1 TD; Roy Shivers, 184 yards on 44 carries for 4.2 avg., 4 TD's.

PASSING—Jim Hart, 140 of 316 for 2,059 yards, 15 TD's, 18 interceptions; Charles Johnson, 29 of 67 for 330 yards, 1 TD, 1 interception.

RECEIVING—Jackie Smith, 49 for 789 yards, 2 TD's; Dave Williams, 43 for 682 yards, 6 TD's; Bobby Joe Conrad, 32 for 449 yards, 4 TD's; Willis Crenshaw, 23 for 232 yards, 1 TD; Roy Shivers, 9 for 103 yards, 3 TD's.

# 

# NEW ORLEANS SAINTS

Sept. 28 at New Orleans Nov. 9 at Dallas 944 St. Charles New Orleans, Louisiana 70130 President — John Mecom, Jr. Publicity — Ed Staton Office Phone — 524-1421 (504) Home Phone — 888-6392 (504) Colors — Old Gold, Black & White Tulane Stadium 80,997 Cap.

COWBOYS OPPONENTS



1968 Record — Won 4, Lost 9, Tied 1; All-Time Record — Won 7, Lost 20, Tied 1.

Coaching Staff — Tom Fears (third season), Billy Barnes, Ed Biles, Brad Ecklund, Jack Faulkner, Don Heinrich, Eddie Khayat and Jerry Smith.

# - SERIES HISTORY -

## (Dallas leads series 3-0)

Year	Site	Winner-Score	Att.	Year	Site	Winner-Score	Att.
1967	Dallas	Dallas, 14-10	64,128	1967	N. Orleans	Dallas, 27-10	83,437
				1968	N. Orleans	Dallas, 17-3	84,728

1	968 Results		1969 Schedule
	(4-9-1)		Sept. 21-Wash.
10	*Cleveland	24	Sept. 28-Dallas
37	*Washington	17	Oct. 5-@ L. A.
20	St. Louis	21	Oct. 12-Cleve.
21		38	Oct. 19-Balt.
20		17	Oct. 26-@ Phila.
16		12	
17			Nov. 2-@ St. L.
3	*Dallas	17	Nov. 9-@ Dallas
17		35	Nov. 16-@ N. Y.
7	G. B. (Mil)	29	Nov. 23-S. F.
20	Detroit	20	Nov. 30-Phila.
17	*Chicago	23	
17	Philadelphia	29	Dec. 7—@ Atlanta
24	<ul> <li>Pittsburgh</li> </ul>	14	Dec. 14-@ Wash.
246	TOTALS	327	Dec. 21-Pitts.

### 1968 TEAM LEADERS


RUSHING—Don McCall, 637 yards on 155 carries for 4.1 avg., 4 TD's; Tony Lorick, 344 yards on 104 carries for 3.3 avg., 0 TD; Bob Schultz, 152 yards on 43 carries for 3.5 avg., 0 TD; Tom Barrington, 111 yards on 45 carries for 2.5 avg., 0 TD.

PASSING—Bill Kilmer, 167 of 315 for 2,060 yards, 15 TD's, 17 interceptions; Carl Sweetan, 27 of 78 for 318 yards, 1 TD, 9 interceptions; Ronnie South, 14 of 38 for 129 yards, 1 TD, 3 interceptions.

RECEIVING—Dan Abramowicz, 54 for 890 yards, 7 TD's; Tony Lorick, 26 for 272 yards, 3 TD's; Don McCall, 26 for 270 yards, 2 TD's; Dave Parks, 25 for 258 yards, 0 TD.

# COWBOYS OPPONENTS PHILADELPHIA EAGLES

Oct. 5 at Philadelphia Oct. 19 at Dallas 30th & Market Streets Philadelphia, Pennsylvania 19104 President — Leonard H. Tose Publicity — Jim Gallagher Office Phone — EV 2-5000 (215) Home Phone — 279-7989 (215) Colors — Kelly Green and White Franklin Field 60,658 Cap.



1968 Record — Won 2, Lost 12, Tied 0; All-Time Record — Won 184, Lost 236, Tied 17.

Coaching Staff — Jerry Williams (first season), Dick Stanfel, Charlie Gaueh, Ike Cross, Joe Moss, and Mahi Levy.

		JERIES	113101			
	(Philad	delphia le	ads ser	ies 10-7	6	
Site	Winner-Score	Att.	Year	Site	Winner-Score	Att.
Dallas	Phil., 27-25	18,500	1964	Phil.	Phil., 24-14	60,671
Dallas	Phil., 43-7	25,000	1965	Dallas	Phil., 35-24	56,249
Phil.	Phil., 35-13	60,127	1965	Phil.	Dallas, 21-19	54,714
Dallas	Dallas, 41-19	18,645	1966	Dallas	Dallas, 56-7	69,372
Phil	이 집에 있는 것이 같이 집에 집에 있는 것이 없다.	ALC: NO. OF STREET, DOI: 10.00	1966	Phil.	Phil., 24-23	60,658
			1967	Phil.	Phil., 21-14	60,740
	the second se		1967	Dallas	Dallas, 38-17	55,834
				Phil.	Dallas, 45-13	60,858
Dunuo		00,012	1968	Dallas	Dallas, 34-14	72,083
	Dallas Dallas Phil.	(PhilasSiteWinner-ScoreDallasPhil., 27-25DallasPhil., 43-7Phil.Phil., 35-13DallasDallas, 21-19Phil.Phil., 24-14Phil.Phil., 24-21DallasDallas, 27-20	(Philadelphia le           Site         Winner-Score         Att.           Dallas         Phil., 27-25         18,500           Dallas         Phil., 43-7         25,000           Phil.         Phil., 35-13         60,127           Dallas         Dallas, 41-19         18,645           Phil.         Phil., 28-14         58,070           Phil.         Phil., 24-21         60,671           Dallas         Dallas, 27-20         23,694	(Philadelphia leads ser           Site         Winner-Score         Att.         Year           Dallas         Phil., 27-25         18,500         1964           Dallas         Phil., 43-7         25,000         1965           Phil.         Phil., 35-13         60,127         1965           Dallas         Dallas, 41-19         18,645         1966           Phil.         Phil., 28-14         58,070         1965           Phil.         Phil., 24-21         60,671         1967           Dallas         Dallas, 27-20         23,694         1967           Dallas         Phil., 17-14         55,972         1968	Site         Winner-Score         Att.         Year         Site           Dallas         Phil., 27-25         18,500         1964         Phil.           Dallas         Phil., 43-7         25,000         1965         Dallas           Phil.         Phil., 35-13         60,127         1965         Phil.           Dallas         Dallas, 41-19         18,645         1966         Dallas           Phil.         Phil., 28-14         58,070         1966         Phil.           Phil.         Phil., 24-21         60,671         1967         Phil.           Dallas         Dallas, 27-20         23,694         1967         Dallas           Dallas         Phil., 17-14         55,972         1968         Phil.	(Philadelphia leads series 10-7)           Site         Winner-Score         Att.         Year         Site         Winner-Score           Dallas         Phil., 27-25         18,500         1964         Phil.         Phil., 24-14           Dallas         Phil., 43-7         25,000         1965         Dallas         Phil., 35-24           Phil.         Phil., 35-13         60,127         1965         Phil.         Dallas, 21-19           Dallas         Dallas, 41-19         18,645         1966         Dallas         Dallas, 56-7           Phil.         Phil., 28-14         58,070         1966         Phil.         Phil., 24-23           Phil.         Phil., 24-21         60,671         1967         Phil.         Phil., 24-23           Phil.         Phil., 24-21         60,671         1967         Phil.         Phil., 21-14           Dallas         Dallas, 27-20         23,694         1967         Dallas         Dallas, 38-17           Dallas         Phil., 17-14         55,972         1968         Phil.         Dallas, 45-13

1	968 Results		1969 Schedule
	(2-12-0)		Sept. 21-Cleve.
13	Green Bay	30	Sept. 28-Pitts.
25	*New York	34	Oct. 5-Dallas
13	° Dallas	45	0ct. 12-@ Balt.
14	Washington	17	
14	Dallas	34	Oct. 19-@ Dallas
16	° Chicago	29	Oct. 26-N. 0.
3	Pittsburgh	6	Nov. 2-@ New York
17	*St. Louis	45	Nov. 9-@ Wash.
10	*Washington	16	Nov 16-L A
6	New York	7	
13	Cleveland	47	Nov. 23—@ St. L.
12	Detroit	0	Nov. 30—@ N. O.
29	*New Orleans	17	Dec. 7-Wash.
17	*Minnesota	24	Dec. 14—Atlanta
202	TOTALS	351	Dec. 21-@ S. F.

### **1968 TEAM LEADERS**

RUSHING—Tom Woodeshick, 947 yards on 217 carries for 4.4 avg., 3 TD's; lzzy Lang, 235 yards on 69 carries for 3.4 avg., 0 TD; Cyril Pinder, 117 yards on 40 carries for 2.9 avg., 0 TD; Gary Ballman, 30 yards on 1 carry for 30.0 avg., 0 TD.

PASSING—Norm Snead, 152 of 291 for 1,655 yards, 11 TD's, 21 interceptions; King Hill, 33 of 71 for 531 yards, 3 TD's, 6 interceptions (also at Minnesota); John Huarte, 7 of 15 for 110 yards, 1 TD, 2 interceptions.

RECEIVING—Ben Hawkins, 42 for 707 yards, 5 TD's; Tom Woodeshick, 36 for 328 yards, 0 TD; Fred Hill, 30 for 370 yards, 3 TD's; Gary Ballman, 30 for 341 yards, 4 TD's.

# 

Oct. 12 at Atlanta 521 Capitol Avenue, S.W. Atlanta, Georgia 30312 President — Rankin Smith Publicity — Jan Van Duser Office Phone — 688-8684 (404) Home Phone — 451-9486 (404) Colors — Red & Black, Gold & White Atlanta Stadium 58,850 Cap.



VAN BROCKLIN

NOBIS

1968 Record — Won 2, Lost 12, Tied 0; All-Time Record — Won 6, Lost 35, Tied 1.

Coaching Staff — Norm Van Brocklin (first season), Marion Campbell, Bob Griffin, Duane Putnam and Walt Yowarsky.

# -SERIES HISTORY -

# (Dallas leads series 2-0)

Year	Site	Winner-Score	Att.	Year	Site	Winner-Score	Att.
1966	Atlanta	Dallas, 47-14	56,990	1967	Dallas	Dallas, 37-7	54,751

	1968 Results	1	1969 Schedule
	(2-12-0)		Sept. 21-S. F.
7	Minnesota	47	Sept. 28-@ L. A.
20	*Baltimore	28	Oct. 5-Balt.
13	San Francisco	28	Oct. 12-Dallas
7	*Green Bay	38	
24	*New York	21	0ct. 19—@ S. F.
14	Los Angeles	27	Oct. 26-@ G. B.
7	Cleveland	30	Nov. 2-L. A.
21	*Pittsburgh	41	Nov. 9-@ Detroit
10	*Los Angeles	17	Nov. 16-Chicago
16	Chicago	13	Nov. 23-@ Wash.
12	St. Louis	17	
0	Baltimore	44	Nov. 30-@ Balt.
7	*Detroit	24	Dec. 7-N. 0.
12	*San Fran.	14	Dec. 14-@ Phila.
170	TOTALS 3	189	Dec. 21-Minn.

### 1968 TEAM LEADERS

RUSHING—Jim Butler, 365 yards on 94 carries for 3.9 avg., 2 TD's; Perry Lee Dunn, 219 yards on 72 carries for 3.0 avg., 3 TD's; Harmon Wages, 211 yards on 59 carries for 3.6 avg., 0 TD; Bill Harris, 144 yards on 53 carries for 2.7 avg., 0 TD.

PASSING—Bob Berry, 81 of 153 for 1,433 yards, 7 TD's, 13 interceptions; Randy Johnson, 73 of 156 for 892 yards, 2 TD's, 10 interceptions; Bruce Lemmerman, 3 of 15 for 40 yards, 0 TD, 1 interception.

RECEIVING—Jerry Simmons, 28 for 479 yards, 0 TD; Ray Ogden, 25 for 452 yards, 2 TD's; Bob Long, 22 for 484 yards, 4 TD's; Paul Flatley, 20 for 305 yards, 0 TD.

### COWBOYS OPPONENTS

# **NEW YORK GIANTS**

Oct. 27 at Dallas Coliseum Tower 10 Columbus Circle New York, New York 10019 Gen. Mgr. — Ray Walsh Publicity — Don Smith Office Phone — JU 2-7272 (212) Home Phone — 886-2720 (212) Colors — Red, White & Blue Yankee Stadium 64.892 Cap.



SHERMAN

TARKENTON

1968 Record — Won 7, Lost 7, Tied 0; All-Time Record — Won 306, Lost 199, Tied 29.

Coaching Staff — Allie Sherman (ninth season), Ken Kavanaugh, Rosey Brown, Alex Webster, Norb Hecker, Jim Trimble and Emlen Tunnell.

			SERIES	HISTOR	Y —		
(Dallas leads series 8-6-2)							
Year	Site	Winner-Score	Att.	Year	Site	Winner-Score	Att.
1960	New York	Tie, 31-31	55.033	1964	New York	Dallas, 31-21	63,031
1961	Dallas	New York, 31-10	41,500	1965	Dallas	Dallas, 31-2	59,366
1961	New York	Dallas, 17-16	60,254	1965	New York	Dallas, 38-20	62,871
1962	Dallas	New York, 41-10	45,668	1966	Dallas	Dallas, 52-7	60,010
1962	New York	New York, 41-31	62,694	1966	New York	Dallas, 17-7	62,735
1963	New York	New York, 37-21	62,889	1967	Dallas	Dallas, 38-24	66,209
1963	Dallas	New York, 34-27	29,635	1968	Dallas	New York, 27-21	72,163
1964	Dallas	Tie, 13-13	33,225	1968	New York	Dallas, 28-10	62,617

1	1968 Results	1	1969 Schedule
	(7-7-0)		Sept. 21-Minn.
34	Pittsburgh	20	Sept. 28-@ Detroit
34	Philadelphia	25	Oct. 6-Chicago
48	*Washington	21	Oct. 12 -Pitts.
38	*New Orleans	21	Oct. 19-@ Wash.
21	Atlanta	24	Oct. 27-@ Dallas
10	*San Francisco	26	Nov. 2-Phila.
13	Washington	10	Nov. 9-@ St. Louis
0		26	Nov. 16-N. 0.
27		21	
	* Philadelphia	6	Nov. 23-Cleve,
21	Los Angeles	24	Nov. 30-@ G. B.
10	Cleveland	45	(Milwaukee)
21	*St. Louis	28	Dec. 7—St. Louis
10	*Dallas	28	Dec. 14-@ Pitts.
294	TOTALS 3	325	Dec. 21-Cleve.

#### **1968 TEAM LEADERS**

RUSHING — Tucker Frederickson, 486 yards on 142 carries for 3.4 avg., 1 TD; Ernie Koy, 394 yards on 89 carries for 4.4 avg., 3 TD's; Bob Duhon, 362 yards on 101 carries for 3.6 avg., 3 TD's; Fran Tarkenton, 301 yards on 57 carries for 5.3 avg., 3 TD's.

PASSING—Fran Tarkenton, 182 of 337 for 2,555 yards, 21 TD's, 12 interceptions; Gary Wood, 9 of 24 for 123 yards, 0 TD, 4 interceptions; Bob Duhon, 2 of 2 for 24 yards, 0 TD's, 0 interceptions.

RECEIVING—Homer Jones, 45 for 1057 yards, 7 TD's; Joe Morrison, 37 for 425 yards, 6 TD's; Bob Duhon, 37 for 373 yards, 1 TD; Aaron Thomas, 29 for 449 yards, 4 TD's.

# CLEVELAND BROWNS

Nov. 2 at Cleveland Municipal Stadium Cleveland, Ohio 44114 President — Art Modell Publicity — Nate Wallack Office Phone — 696-5555 (216) Home Phone — 464-1685 (216) Colors — Seal Brown, Orange and White

**Cleveland Stadium** 





COLLIER

KELLY

1968 Record — Won 10, Lost 4, Tied 0; All-Time Record — Won 170, Lost 68, Tied 6.

79,282 Cap.

Coaching Staff — Blanton Collier (seventh season), Howard Brinker, Fritz Heisler, Dick Modzelewski, Bob Nussbaumer, Nick Skorich and Eddie Ulinski.

Year	Site	Winner-Score	Att.	Year	Site	Winner-Score	Att.
1960	Dallas	Cleve., 48-7	28,500	1964	Dallas		
						Cleve., 20-16	37,456
1961	Cleve.	Cleve., 25-7	43,638	1965	Cleve.	Cleve., 23-17	80,451
1961	Dallas	Cleve., 38-17	23,500	1965	Dallas	Cleve., 24-17	76,251
1962	Cleve.	Cleve., 19-10	44,040	1966	Cleve.	Cleve., 30-21	84,721
1962	Dallas	Dallas, 45-21	24,226	1966	Dallas	Dallas, 26-14	80,259
1963	Dallas	Cleve., 41-24	28,710	1967	Cleve.	Dallas, 21-14	81.039
1963	Cleve.	Cleve., 27-17	55,096	1967 <sup>‡</sup>	Dallas	Dallas, 52-14	70,786
1964	Cleve.	Cleve., 27-6	72,062	1968	Dallas	Dallas, 28-7	68,733
* East	ern Confe	rence Championsh	ip Game	1968*	Cleve.	Cleve., 31-20	81.497

1968 Results	1969 Schedule
(10-4-0)	Sept. 21-@ Phila.
24 New Orleans 10	Sept. 28-Wash.
7 Dallas 28	Oct. 5-Detroit
6 *Los Angeles 24	
31 °Pittsburgh 24	0ct. 12—@ N. 0.
21 °St. Louis 27	Oct. 18—Pitts.
30 Baltimore 20	Oct. 26-St. Louis
30 °Atlanta 7	Nov. 2-Dallas
33 San Francisco 21	Nov. 9-@ Minn.
35 °New Orleans 17	Nov. 16-@Pitts.
45 Pittsburgh 24	
47 ° Philadelphia 13	Nov. 23—New York
45 °New York 10	Nov. 30-@ Chicago
24 Washington 21	Dec. 7-Green Bay
16 St. Louis 27	Dec. 14-@ St. L.
394 TOTALS 273	Dec. 21-@ N. Y.

# 1968 TEAM LEADERS

RUSHING—Leroy Kelly, 1239 yards on 248 carries for 5.0 avg., 14 TD's; Charley Harraway, 334 yards on 91 carries for 3.7 avg., 0 TD; Ernie Green, 152 yards on 41 carries for 3.7 avg., 0 TD; Charles Leigh, 144 yards on 23 carries for 6.3 avg., 1 TD.

PASSING—Bill Nelsen, 152 of 293 for 2,366 yards, 19 TD's, 10 interceptions; Frank Ryan, 31 of 66 for 639 yards, 7 TD's, 6 interceptions; Leroy Kelly, 1 of 4 for 34 yards, 1 TD, 0 interceptions.

RECEIVING—Paul Warfield, 50 for 1067 yards, 12 TD's; Milt Morin, 43 for 792 yards, 5 TD's; Leroy Kelly, 22 for 297 yards, 4 TD's; Eppie Barney, 18 for 189 yards, 1 TD; Gary Collins, 9 for 230 yards, 0 TD.

# WASHINGTON REDSKINS

Nov. 16 at Washington Dec. 21 at Dallas

COWBOYS OPPONENTS

Connecticut Avenue at "L" Street, N.W. Washington, D. C. 20036 President — Edward Bennett Williams

Publicity — Joe Blair

Office Phone - 296-1456 (202)

Home Phone - WA 7-0479 (301)

Robert F. Kennedy Stadium 50,000 Cap.

Colors — Burgundy and Gold

1968 Record — Won 5, Lost 9, Tied 0; All-Time Record — Won 174, Lost 192, Tied 18,

Coaching Staff — Vince Lombardi (first season), Bill Austin, Lew Carpenter, George Dickson, Don Doll, Sam Huff, Mike McCormick and Harland Svare. — SERIES HISTORY —

(Dallas leads series 8-7-2)							
Year	Site	Winner-Score	Att.	Year	Site	Winner-Score	Att.
1960	Wash.	Wash., 26-14	21,142	1964	Wash.	Wash., 28-16	49,219
1961	Dallas	Tie, 28-28	17,500	1965	Dallas	Dallas, 27-7	61,577
1961	Wash.	Wash., 34-24	21,451	1965	Wash.	Wash., 34-31	50,205
1962	Dallas	Tie, 35-35	15,730	1966	Wash.	Dallas, 31-30	50,927
1962	Wash.	Dallas, 38-10	49,888	1966	Dallas	Wash., 34-31	64,198
1963	Wash.	Wash., 21-17	40,101	1967	Wash.	Dallas, 17-14	50,566
1963	Dallas	Dallas, 35-20	18,838	1967	Dallas	Wash., 27-20	75,538
1964	Dallas	Dallas, 24-18	25,158	1968	Wash.	Dallas, 44-24	50,816
				1968	Dallas	Dallas, 29-20	66,076

1	968 Results	s - 1	1969 Schedule
	(5-9-0)		Sept. 21-@ N. O.
38	Chicago	28	Sept. 28-@ Cleve.
17	New Orleans	37	0ct. 5-@ S. F.
21 17	New York Philadelphia	48	Oct. 12-St. Louis
16	° Pittsburgh	13	Oct. 19-New York
14	St. Louis	41	0ct. 26-@ Pitts.
10	*New York	13	Nov. 2-@ Balt.
14		27	Nov. 9-Phila.
16	Philadelphia	10	Nov. 16-Dallas
24	°Dallas	44	Nov. 23—Atlanta
7	°Green Bay	27	
20	Dallas	29	Nov. 30-L. A.
21	° Cleveland	24	Dec. 7—@ Phila.
14	° Detroit	3	Dec. 14-N. 0.
249	TOTALS	358	Dec. 21-@ Dallas

### 1968 TEAM LEADERS

RUSHING—Gerry Allen, 399 yards on 123 carries for 3.2 avg., 4 TD's; Bob Brunet, 227 yards on 71 carries for 3.2 avg., 0 TD; Steve Thurlow, 184 yards on 51 carries for 3.6 avg., 0 TD; Pete Larson, 132 yards on 44 carries for 3.0 avg., 1 TD.

PASSING—Sonny Jurgensen, 167 of 292 for 1,980 yards, 17 TD's, 11 interceptions; Jim Ninowski, 49 of 95 for 633 yards, 4 TD's, 6 interceptions; Harry Theofiledes, 11 of 20 for 211 yards, 2 TD's, 1 interception.

RECEIVING—Charley Taylor, 48 for 650 yards, 5 TD's; Jerry Smith, 45 for 626 yards, 6 TD's; Pat Richter, 42 for 533 yards, 9 TD's; Gerry Allen, 21 for 294 yards, 1 TD.

JURGENSEN



LOMBARDI

# LOS ANGELES RAMS

Nov. 23 at Los Angeles 10271 West Pico Blvd. Los Angeles, Calif. 90064 Pres. & Gen. Mgr. — Dan Reeves Publicity — Jerry Wilcox, Jack Geyer Office Phone — 277-4700 (213) Home Phone — 537-0749 (714) Colors — Royal Blue and White Memorial Coliseum 76,000 Cap.

COWBOYS OPPONENTS



ALLEN

JONES

1968 Record — Won 10, Lost 3, Tied 1; All-Time Record — Won 180, Lost 181, Tied 16.

Coaching Staff — George Allen (fourth season), Tom Catlin, Ted Marchibroda, Ray Prochaska, Howard Schnellenberger, Joe Sullivan and LaVern Torgeson.

# - SERIES HISTORY -

## (Los Angeles leads series 2-1)

Year	Site	Winner-Score	Att.	Year	Site	Winner-Score	Att.
1960	Dallas	L.A. 38-13	16,000	1962	L.A.	Dallas, 27-17	26,907
				1967	Dallas	L.A., 35-13	75.229

1968 Results	1969 Schedule
(10-3-1)	Sept. 21-@ Balt.
24 St. Louis	13 Sept. 28—Atlanta
45 * Pittsburgh	10 Oct. 5-New Orleans
24 Cleveland	6
24 *San Fran.	10 Oct. 12—@ S. F.
16 G. Bay (Mil)	14 Oct. 19—Green Bay
27 °Atlanta	14   Oct. 26—@ Chicago
10 Baltimore	27 Nov. 2—@ Atlanta
10 *Detroit	7 Nov. 9—S. F.
17 Atlanta	10 Nov. 16—@ Phila.
20 San Francisco	20 Nov. 23—Dallas
24 *New York	21 1
31 Minnesota	3 Nov. 30—@ Wash.
16 *Chicago	17 Dec. 7—Minn.
24 *Baltimore	28 Dec. 14—@ Detroit
312 TOTALS 2	00 Dec. 21-Balt.

## 1968 TEAM LEADERS

RUSHING—Willie Ellison, 616 yards on 151 carries for 4.1 avg., 5 TD's; Dick Bass, 494 yards on 121 carries for 4.1 avg., 1 TD; Tommy Mason, 395 yards on 108 carries for 3.7 avg., 3 TD's; Roman Gabriel, 139 yards on 34 carries for 4.1 avg., 4 TD's.

PASSING—Roman Gabriel, 184 of 366 for 2,364 yards, 19 TD's, 16 interceptions; Milt Plum, 5 of 12 for 49 yards, 1 TD, 1 interception.

RECEIVING—Billy Truax, 35 for 417 yards, 3 TD's; Bernie Casey, 29 for 565 yards, 5 TD's; Jack Snow, 29 for 500 yards, 3 TD's; Dick Bass, 27 for 195 yards, 2 TD's. COWBOYS OPPONENTS

# SAN FRANCISCO 49'ERS

Nov. 27 at Dallas Suite 300, 1255 Post Street San Francisco, California 94109 President — Louis Spadia Publicity — George McFadden Office Phone — 771-1149 (415) Home Phone — 593-2744 (415) Colors — Forty Niner Gold and Scarlet Kezar Stadium 59,636 Cap.



1968 Record — Won 7, Lost 6, Tied 1; All-Time Record — Won 160, Lost 140, Tied 12.

Coaching Staff — Dick Nolan (second season), Mike Giddings, Ed Hughes, Joe Perry, Jim Shofner, Y. A. Tittle, Paul Wiggin and Ernie Zwahlen.

### - SERIES HISTORY -

# (San Francisco leads series 3-1)

Year	Site	Winner-Score	Att.	Year	Site	Winner-Score	Att.
1960	Dallas	San Fran., 26-14	10,000	1965	Dallas	Dallas, 39-31	39,677
1963	San Fran.	San Fran., 31-24	29,563	1967	San Fran.	San Fran., 24-16	27,182

1	968 Results		1969 Schedule
10 35 28 10	(7-6-1) Baltimore *St. Louis *Atlanta Los Angeles	27 17 13 24	Sept. 21—@ Atlanta Sept. 28—@ G. B. (Milwaukee) Oct. 5—Wash. Oct. 12—L. A.
14 26 14 21 19	<ul> <li>Baltimore</li> <li>New York</li> <li>Detroit</li> <li>Cleveland</li> <li>Chicago</li> </ul>	42 10 7 33 27	Oct. 19—Atlanta Oct. 26—@ Balt. Nov. 2—Detroit Nov. 9—@ L. A.
20 45 27	*Los Angeles Pittsburgh *Green Bay	20 28 20	Nov. 16—Balt. Nov. 23—@ N. O. Nov. 27—@ Dallas
20 14 303	°Minnesota Atlanta	30 12 310	Dec. 6—Chicago Dec. 14—@ Minn. Dec. 21—Phila.

### **1968 TEAM LEADERS**

RUSHING—Ken Willard, 967 yards on 227 carries for 4.3 avg., 7 TD's; Gary Lewis, 573 yards on 141 carries for 4.1 avg., 1 TD; Bill Tucker, 135 yards on 30 carries for 4.5 avg., 3 TD's; John Brodie, 71 yards on 18 carries for 3.9 avg., 0 TD.

PASSING-John Brodie, 234 of 404 for 3,020 yards, 22 TD's, 21 interceptions; George Mira, 4 of 11 for 44 yards, 1 TD, 1 interception.

RECEIVING—Clifton McNeil, 71 for 994 yards, 7 TD's; Dick Witcher, 39 for 531 yards, 1 TD; Ken Willard, 36 for 232 yards, 0 TD; John David Crow, 31 for 531 yards, 5 TD's.

# COWBOYS OPPONENTS PITTSBURGH STEELERS

Hotel R 139 Sixt Pittsburgh, Pent President — Publicity –	Pittsburgh oosevelt h Street sylvania 15222 Art Rooney – Ed Kiely 391-1200 (412)	125	
	이야 한 것 같은 것		
Home Phone —	242-0534 (412)		
Colors — Go	ld and Black		
Pitt Stadium	54,500 Cap.	NOLL	JEFFERSON

1968 Record — Won 2, Lost 11, Tied 1; All-Time Record — Won 211, Lost 325, Tied 32.

Coaching Staff — Chuck Noll (first season), John Bridgers, Max Coley, Dick Coury, Bob Fry, Walt Hackett and Charley Sumner.

- SERIES	HISTORY -
(Dallas lea	ds series 8-7)

Year	Site	Winner-Score	Att.	Year	Site	Winner-Score	Att.
1960	Dallas	Pitts., 35-28	30,000	1964	Pitts.	Pitts., 23-17	35,594
1961	Dallas	Dallas, 27-24	23,500	1964	Dallas	Dallas, 17-14	35,271
1961	Pitts.	Pitts., 37-7	17,519	1965	Pitts.	Pitts., 22-13	37,804
1962	Dallas	Pitts., 30-28	19,478	1965	Dallas	Dallas, 24-17	57,293
1962	Pitts.	Dallas, 42-27	23,106	1966	Dallas	Dallas, 52-21	58,453
1963	Pitts.	Pitts., 27-21	19,047	1966	Pitts.	Dallas, 20-7	42,185
1963	Dallas	Pitts., 24-19	24,136	1967	Pitts.	Dallas, 24-21	39,641
			0.000	1968	Dallas	Dallas, 28-7	55,069

1	968 Results		1969 Schedule
20		34	Sept. 21—Detroit Sept. 28—@ Phila.
10 7 24	°Baltimore	45 41 31	Oct. 5-St. Louis Oct. 12-@ N. Y.
13	Washington	16	Oct. 18-@ Cleve.
6	°New Orleans °Philadelphia	16 3	Oct. 26—Wash. Nov. 2—Green Bay
41 28	Atlanta St. Louis	21 28	Nov. 9—@ Chicago
24 28	*Cleveland *San Fran.	45 45	Nov. 16—Cleveland Nov. 23—@ Minn.
10 7	*St. Louis Dallas	20	Nov. 30—@ St. L. Dec. 7—Dallas
14	New Orleans	28 24	Dec. 14—N. Y.
44	TOTALS 3	397	Dec. 21-@ N. O.

## **1968 TEAM LEADERS**

RUSHING—Dick Hoak, 858 yards on 175 carries for 4.9 avg., 3 TD's; Earl Gros, 579 yards on 151 carries for 3.8 avg., 3 TD's; Don Shy, 106 yards on 35 carries for 3.0 avg., 1 TD; Roy Jefferson, 57 yards on & carries for 9.5 avg., 0 TD; Dick Shiner, 53 yards on 14 carries for 3.8 avg., 0 TD.

PASSING—Dick Shiner, 148 of 304 for 1,856 yards, 18 TD's, 17 interceptions; Kent Nix, 56 of 130 for 720 yards, 4 TD's, 8 interceptions; Dick Hoak, 7 of 16 for 188 yards, 0 TD, 1 interception.

RECEIVING—Roy Jefferson, 58 for 1074 yards, 11 TD's; J. R. Wilburn, 39 for 514 yards, 3 TD's; Dick Hoak, 28 for 253 yards, 1 TD; Earl Gros, 27 for 211 yards, 3 TD's.

# BALTIMORE COLTS

Dec. 13 at Dallas 600 North Howard Street Baltimore, Maryland 21201 President — Carroll Rosenbloom Publicity — Jim Walker Office Phone — 685-6400 (301) Home Phone — 665-3864 (301) Colors — Royal Blue, White and Silver Memorial Stadium 60,238 Cap.



1968 Record — Won 13, Lost 1, Tied 0; All-Time Record — Won 126, Lost 90, Tied 3.

Coaches — Don Shula (seventh season), Bill Arnsparger, Dick Bielski, Bob Boyd, Don McCafferty, Ed Rutledge, John Sandusky.

# - SERIES HISTORY -

## (Baltimore leads series 3-0)

Year	Site	Winner-Score	Att.	Year	Site	Winner-Score	Att.
1960	Dallas	Balt., 45-7	25,500	1966°	Miami	Balt., 35-3	65,569
			2010/07/07/02/22	1967	Balt.	Balt., 23-17	60,238

\* Runner-up Bowl

1	968 Results	8 - 1	1969 Schedule
27 28 41 28 42 20 27 26 27 27	(13-1-0) *San Fran. Atlanta Pittsburgh *Chicago San Fran. *Cleveland *Los Angeles New York Detroit *St. Louis	10 20 7 7 14 30 10 0 10	Sept. 21—L. A. Sept. 28—@ Minn. Oct. 5—@ Atlanta Oct. 12—Phila. Oct. 19—@ N. O. Oct. 26—S. F. Nov. 2—Wash. Nov. 9—Green Bay Nov. 16—@ S. F.
21	° Minnesota	9	
			Nov. 23—@ Chicago Nov. 30—Atlanta
16	Green Bay	3	Dec. 7—Detroit Dec. 13—@ Dallas
28 402		24 144	Dec. 21—@ L. A.

## 1968 TEAM LEADERS

RUSHING—Tom Matte, 662 yards on 183 carries for 3.6 avg., 9 TD's; Terry Cole, 418 yards on 104 carries for 4.0 avg., 3 TD's; Jerry Hill, 360 yards on 91 carries for 4.0 avg., 1 TD; Timmy Brown, 159 yards on 39 carries for 4.1 avg., 2 TD's.

PASSING—Earl Morrall, 182 of 317 for 2,909 yards, 26 TD's, 17 interceptions; Johnny Unitas, 11 of 32 for 139 yards, 2 TD's, 4 interceptions; Jim Ward, 3 of 9 for 46 yards, 0 TD, 1 interception.

RECEIVING—John Mackey, 45 for 644 yards, 5 TD's; Willie Richardson, 37 for 698 yards, 8 TD's; Jimmy Orr, 29 for 743 yards, 6 TD's; Tom Matte, 25 for 275 yards, 1 TD.

# How The Cowboys Were Built

NOTE: There were 44 players active with the Cowboys last season; this is a look at how these 44 were acquired.

# FROM THE DRAFT:

- †1960—Don Perkins (HB, New Mexico); Don Meredith (QB, SMU). 1961—Bob Lilly (1st, TCU).
  - 1962-George Andrie (6th, Marquette).
  - 1963-Lee Roy Jordan (1st, Ala.).
  - 1964—Mel Renfro (2nd, Oregon); \*Bob Hayes (7th, Fla. A&M); \*Jerry Rhome (13th, Tulsa).
  - 1965—Craig Morton (1st, Calif.); Jethro Pugh (11th, Eliz. City St.); Malcolm Walker (2nd, Rice).
  - 1966—Walt Garrison (6th, Oklahoma State); Les Shy (12th, Long Beach St.); \*Willie Townes (2nd, Tulsa); John Niland (1st, Iowa).
  - 1967—\*Craig Baynham (12th, Georgia Tech); Phil Clark (3rd, Northwestern); Rayfield Wright (7th, Ft. Valley State).
  - 1968—Dennis Homan (1st, Alabama); David McDaniels (2nd, Mississippi Valley); Blaine Nye (5th, Stanford); D. D. Lewis (6th, Mississippi State); Larry Cole (16th, Hawaii).

## SIGNED AS FREE AGENTS:

- 1962—Mike Gaechter (Oregon); Cornell Green (Utah St.); Pettis Norman (Jno. C. Smith).
- 1963—Dave Edwards (Auburn).
- 1964-Pete Gent (Mich. St.); Dave Manders (Mich. St.).
- 1965—Dan Reeves (South Carolina).
- 1966—John Wilbur (Stanford); Mike Johnson (Kansas); Dick Daniels (Pacific-Ore.).
- 1967-Ron East (Montana State).
- 1968—Sonny Randle (Oct., San Francisco); Ron Widby (Aug. 1967, New Orleans).

# **OBTAINED IN TRADES:**

- 1961—Chuck Howley (LB, Bears).
- 1963-Tony Liscio (OT, Green Bay).
- 1965-Ralph Neely (OT, Baltimore).
- 1967-Lance Rentzel (FL, Vikings).
- 1968—Mike Clark (K, Pittsburgh); Andy Stynchula (DE, Baltimore); Dave Simmons (LB, New Orleans); Jackie Burkett, (Sept., New Orleans).
- \*---Drafted as a future.
- †—Dallas did not participate in the 1960 draft, but signed Perkins and Meredith to personal service contracts; they were later drafted by NFL teams and Dallas traded for their rights.

# The 1968 Season At A Glance

# Cowboys 59. Lions 13

#### At Dallas, Sept. 15

Cowboys	7	24	7	21 -	- 59
Lions	6	0	7	0 -	- 13
Lions—Farr 45 pass	fr	om	Lan	dry,	De-
Poyster kick blocke	d.			• •	
Cambana Havar E0 -		- 1-	1		state .

Cowboys—Hayes 50 pass from Meredith; Clark kick.

Cowboys-Clark 16 field goal.

Cowboys-Reeves I run; Clark kick. Cowboys-Baynham 23 pass from Meredith; Clark kick. Cowboys—Howley 35 pass interception;

Clark kick.

Cowboys-Reeves 2 run; Clark kick.

Lions-McCullouch 80 pass from Landry: Walker kick.

Cowboys-Garrison I run; Clark kick. Cowboys-Garrison I run; Clark kick.

Cowboys-Homan 36 pass from Morton;

Clark kick. Attendance-61.382.

#### **Team Statistics**

	Cowboys	Lions
First Downs		15
Net Yards Gained	542	257
Net Yards Rushing	161	68
Net Yards Passing	381	189
Passes		31-15
Passes Intercepted B	y4	0
Punts, Average	0-0	3-33.6
Fumbles, Fumbles Los	st 1-0	0-0
Penalties, Yards		1-3
_		

#### Rushing

Cowboys-Garrison, 13 for 66, 2 touch-downs; Perkins, 8 for 32; Reeves, 8 for 25, 2 touchdowns; Baynham, 5 for 24; Shy, 2 for minus 1; Morton, 1 for 11; Hayes, 1 for 4.

Lions—Farr, 11 for 21; Triplett, 7 for 13; DePoyster, I for 20; Kopay, I for 9; Landry, 1 for 5.

#### Passing

Cowboys-Meredith, 16 of 19 for 228 yards, 2 touchdowns; Morton, 7 of 15 for 121 yards, 1 touchdown; Reeves, 2 of 2 for 43 yards.

Lions—Landry, 15 of 31 for 231 yards, 2 touchdowns, 4 interceptions.

#### Receiving

Cowboys-Hayes, 4 for 70, 1 touchdown; Rentzel, 4 for 68; Norman, 4 for 45; Gent, 4 for 44; Homan, 3 for 77, 1 touchdown; Reeves, 3 for 41; Baynham, 2 for 27, 1 touchdown; Perkins, 1 for 20.

Lions—McCullouch, 5 for 132, 1 touch-down; Odle, 4 for 48; Triplett, 4 for minus 9; Farr, 1 for 45, 1 touchdown; Sanders, 1 for 15.

## Cowbovs 28, Browns 7

### At Dallas, Sept. 22

Cowboys ..... 0 14 7 7 - 28 . 0 Browns 0 7 0 0 -Cowboys-Baynham 2 run; Clark kick. 0 0 - 7

Cowboys-Townes 20 fumble return; Clark kick.

Browns-Warfield 55 pass from Ryan; Cockroft kick.

Cowboys-Reeves 4 run: Clark kick. Cowboys-Reeves 1 run: Clark kick. Attendance-68,733.

#### **Team Statistics**

	Cowboys	Browns
First Downs	24	12
Net Yards Gained	346	250
Net Yards Rushing	203	87
Net Yards Passing		163
Passes		12-19
Passes Intercepted By.		0
Punts, Average	4-47.2	5-37.4
Fumbles, Fumbles Lost	1-1	3-2
Penalties, Yards		5-87

#### Rushing

Cowboys-Perkins, 18 for 70; Reeves, 17 for 98, 2 touchdowns; Meredith, 3 for 20; Baynham, 3 for 13, 1 touchdown; Garrison, 3 for 2.

Browns-Kelly, 13 for 58; Harraway, 10 for 18; Ryan, 3 for 11.

#### Passina

Cowboys-Meredith, ID of 17 for 156 yards.

Browns-Ryan, 10 of 17 for 194 yards, I touchdown; Nelsen, 2 of 2 for 3 yards, I touchdown.

#### Receiving

Cowboys-Rentzel, 4 for 68; Hayes, 2 for 22; Garrison, 1 for 27; Perkins, 1 for 15; Reeves, 1 for 15; Norman, 1 for 9. Browns-Warfield, 3 for 85, 1 fouch-down; Kelly, 2 for 39; Harraway, 2 for 38; Morin, 2 for 15; Collins, 1 for 17; R. Smith. 1 for 4: Leich 1 for minus 1 Smith, I for 4; Leigh, I for minus I.

# Cowboys 45, Eagles 13

# At Philadelphia, Sept. 29

7 14 17 - 45 0 - 13 0 Eagles 3 10 Eagles-Baker 23 field goal.

Cowboys-Reeves 2 pass from Meredith; Clark kick.

- Cowboys-Rentzel 11 pass from Meredith; Clark kick.
- Eagles—Ballman 18 pass from Hill; Baker kick.
- Eagles—Baker 13 field goal.
- Cowboys-Hayes 44 pass from Meredith; Clark kick.

Cowboys-Perkins 10 pass from Meredith; Clark kick

Cowboys—Clark 26 field goal. Cowboys—Rentzel 8 pass from Meredith; Clark kick.

Cowboys-Morton 4 run; Clark kick. Attendance-60.858.

#### Team Statistics

	Cowboys	Eagles
First Downs	21	14
Net Yards Gained	418	263
Net Yards Rushing	137	40
Net Yards Passing	281	223
Passes	16-25	16-31
Passes Intercepted By	5	1
Punts, Average	4-38.0	4-39.2
Fumbles, Fumbles Lo	ost., 3-1	3-2
Penalties, Yards		3-23

#### Rushing

Cowboys-Reeves, 13 for 46; Perkins, 10 for 44; Baynham, 3 for 7; Norman, 2 for 29; Meredith, I for 5; Morton, I for 4, I

buchdown; Garrison, I for 2.
 Eagles-Woodeshick, 7 for 28; Conjar, 6 for 13; Lang, 6 for 2; K. Hill, I for I;
 Pinder, I for minus 4.

#### Passina

Cowboys-Meredith, 15 of 22 for 231 yards, 5 touchdowns, 1 interception; Mor-ton, 1 of 1 for 53 yards; Reeves 0 of 2. Eagles-K. Hill, 16 of 31 for 243 yards, 1 touchdown, 5 interceptions.

#### Receiving

Cowboys—Hayes, 4 for 98, 1 touch-down; Rentzel, 4 for 43, 2 touchdowns; Norman, 3 for 52; Reeves, 3 for 28, 1 touchdown; Garrison, 1 for 53; Perkins, 1 for 10, 1 touchdown. Eagles—Hawkins 6 for 103; Ballman 3

Eagles-Hawkins, 6 for 103; Ballman, 3 for 75, I touchdown; Ditka, 3 for 25; Lang, 2 for 9; F. Hill, I for 24; Woode-shick, I for 7.

# Cowboys 27, Cardinals 10

#### At St. Louis, Oct. 6

Cowboys	10	0 3	14 - 27
Condinale	n	3 7	0 - 10
Cowboys-Perkins 7	pass	from	Meredith;

Clark kick.

Cowboys—Clark 14 field goal. Cardinals—Bakken 32 field goal. Cardinals—Smith 2 pass from Hart; Bakken kick.

Cowboys-Clark 50 field goal.

Cowboys—Shy 17 run; Clark kick. Cowboys—Meredith 2 run; Clark kick.

#### Attendance-48,296.

#### Team Statistics

		Cardinals
First Downs	22	14
Net Yards Gained		251

Net Yards Rushing	194	78
Net Yards Passing	103	173
Passes	11-20	17-33
Passes Intercepted By	2	1
Punts, Average	3-41.3	3-45.0
Fumbles, Fumbles Lost	0-0	1-0
Penalties, Yards	5-57	6-57

#### Rushing

Cowboys—Shy, 16 for 89; Perkins, 13 for 46; Garrison, 3 for 32; Meredith, 2 for 16, 1 touchdown; Reeves, 2 for 9; Hayes, 2 for 2; Baynham, 2 for 0. Cardinals—Roland, 10 for 41; Crenshaw, 10 for 24; Lane, 3 for 8; Edwards, 1 for 4; Shivers, 1 for 1.

#### Passing

Cowboys—Meredith, 11 of 20 for 125 yards, 1 touchdown, 1 interception. Cardinals—Hart, 10 of 16 for 132 yards\_

1 touchdown, 2 interceptions; Johnson, 7 of 16 for 58 yards; Latourette, 0 of 1.

#### Receiving

Cowboys—Hayes, 6 for 62; Perkins, 3 for 18, 1 touchdown; Rentzel, 1 for 27; Norman, I for 18.

Norman, 1 tor 10. Cardinals-Smith, 5 for 46, 1 touch-down; Williams, 4 for 43; Crenshaw, 3 for 58; Conrad, 2 for 23; Roland, 1 for 13; Shivers, 1 for 5; Edwards, 1 for 2.

# Cowboys 34, Eagles 14 At Dallas, Oct. 13

Cowboys	7	7	7	13 - 34
Eagles	0	0	7	
Cowboys-Norman 9 Clark kick	pass	fron	n	Meredith:

Clark kick. Cowboys-Wright 15 pass from Meredith; Clark kick.

Eagles—Mallory 58 pass from Baker; Baker kick.

Cowboys-Perkins I run; Clark kick.

Cowboys—Clark 26 field goal. Cowboys—Clark 21 field goal. Cowboys—Baynham 22 run; Clark kick. Eagles—Ditka 4 pass from Snead; Baker

kick. Attendance—72,083.

#### **Team Statistics**

FILST DOWNS	Cowboys	Eagles
Net Tards Gained	414	11
Net Yards Rushing Net Yards Passing	243	92 72
Passes Passes Intercepted By	22 20	9-22
Punts, Average	E 43 4	0 6-42.3
Fumbles, Fumbles Lost Penalties, Yards	1 1	1-1 4-52

#### Rushing

Cowboys-Perkins, 16 for 79, 1 touchdown; Shy, 12 for 44; Meredith, 4 for 9;

Baynham, 2 for 24, 1 touchdown; Gent, 1 for minus 5.

Eagles—Jones, 12 for 12; Woodeshick, 9 for 37; Pinder, 3 for 43.

#### Passina

Cowboys-Meredith, 21 of 38 for 306 yards, 2 touchdowns; Morton, 1 of 1 for 12 yards.

Eagles-Snead, 8 of 21 for 52 yards, touchdown, 4 interceptions; Baker, 1 of 1 for 58 yards, I touchdown.

#### Receiving

Cowboys-Rentzel, 10 for 152; Hayes, 4 for 87; Norman, 3 for 26, 1 touchdown; Baynham, 1 for 17; Wright, 1 for 15, 1 touchdown; Gent, 1 for 12; Perkins, 1 for 10; Shy, 1 for minus 1; Perkins, 1 for 10; Shy, 1 for 3, 1 touchdown; Woodeshick, 3 for 13; Mallory, 1 for 58, 1 touchdown; Hawkins, 1 for 6; Jones, 1 for 5

for 5.

# Cowboys 20, Vikings 7

#### At Minneapolis, Oct. 20

Cowboys	3	3	7	7 — 20
Vikings	0	7	0	0 7
Cowboys-Clark 12	field	qo	al.	
Cowboys-Clark 21 1	ield	aoal	I.	
Vikings-Brown I run				
Cowboys-Baynham				k kick.
Cowboys—Green 5 return; Clark kick. Attendance—47.644.	5 р			
Anendance-47,644.				

#### **Team Statistics**

First Downs	Cowbcys	Vikings 16
Net Yards Gained	. 177	274
Net Yards Rushing	84	130
Net Yards Passing	. 93	144
Passes	10-16	16-26
Passes Intercepted By	. 2	1
Punts, Average	3-42.3	4-33.5
Fumbles, Fumbles Lost	1-1	2-1
Penalties, Yards	3-38	3-42

#### Rushing

Cowboys-Perkins, 11 for 56; Shy, 7 for minus 11; Baynham, 6 for 29, 1 touch-

down; Meredith, 2 for 10. Vikings—Brown, 20 for 29, 1 touchdown; Jones, 11 for 43; Kapp, 7 for 58; Lindsey, 1 for 0.

#### Passing

Cowboys-Meredith, 10 of 16 for 103 yards, 1 interception.

Vikings-Kapp, 15 of 25 for 157 yards, 2 interceptions; Brown, 1 of 1 for 3 yards.

#### Receiving

Cowboys-Shy, 4 for 67; Norman, 2 for 20; Rentzel, 2 for 16; Baynham, 1 for 3; Hayes, I for minus 3.

Vikings-Brown, 6 for 45: Hall, 4 for 44: Washington, 3 for 34; Martin, 2 for 17; Beasley, 1 for 20.

# Cowboys 17, Green Bay 28

### At Dallas, Oct. 28

. 7 Cowboys 3 0 7 - 17 D 7 14 7 --- 28 Packers Cowboys—Hayes 18 pass from Meredith;

Clark kick.

Cowboys-Clark 16 field goal.

- Packers-Dale 26 pass from Starr; Mann kick
- Packers—Fleming 3 pass from Starr; Mann kick.
- Packers—Fleming 32 pass from Starr; Mann kick.
- Cowboys—Baynham 27 pass from Meredith: Clark kick.
- Packers-Dowler 5 pass from Starr; Mann kick.
- Attendance—74.604.

#### Team Statistics

	Cowboys	Packers
First Downs	. 20	20
Net Yards Gained	365	322
Net Yards Rushing	159	105
Net Yards Passing	206	217
Passes	13-33	17-25
Passes Intercepted By	/ 1	3
Punts Average	5-45.0	7-47.7
Fumbles, Fumbles Los	+ 1-1	0-0
Penalties, Yards	4-21	5-55

#### Rushing

Cowboys—Perkins, 18 for 81; Baynham, 14 for 62; Norman, 1 for 13; Garrison, 1 for 3.

Packers—Pitts, 13 for 58; Anderson, 13 for 29; Starr, 3 for 12; Grabowski, 1 for 4; Williams, 1 for 2.

#### Passing

Cowboys-Meredith, 13 of 30 for 219 yards, 2 touchdowns, 3 interceptions; Morton, 0 of 3.

Packers—Starr, 17 of 25 for 260 yards, 4 touchdowns, 1 interception.

#### Receiving

Cowboys-Rentzel, 3 for 56; Baynham, 3 for 40, 1 touchdown; Hayes, 2 for 68, 1 touchdown; Perkins, 1 for 24; Randle, 1 for 12; Norman, 1 for 9; Gent, 1 for 6; Garrison, 1 for 4.

Packers—Anderson, 6 for 84; Dale, 4 for 90, 1 touchdown; Fleming, 4 for 56, 2 touchdowns; Dowler, 2 for 25, 1 touch-down; Pitts, 1 for 5.

# Cowboys 17, Saints 3

#### At New Orleans, Nov. 3

0 10 0 7 --- 17 Cowboys ۵ 3 0 ---Saints 0 - 3 Cowboys—Hayes 54 pass from Meredith; Clark kick.

Cowboys-Clark 20 field goal.

Saints-Durkee 38 field goal. Cowboys-Hayes 13 pass from Meredith; Clark kick.

Attendance-84.728.

#### **Team Statistics**

	Cowboys	Saints
First Downs	22	13
Net Yards Gained		243
Net Yards Rushing	185	59
Net Yards Passing	220	184
Passes	16-36	15-37
Passes Intercepted By		2
Punts, Average	5-53.4	7-36.9
Fumbles, Fumbles Lost		5-5
Penalties, Yards		5-65

#### Rushing

Cowboys—Baynham, 11 for 72; Perkins, 10 for 36; Meredith, 4 for 31; Garrison, 3 for 30; Shy, 2 for 16. Saints—Lorick, 14 for 23; Barrington, 9 for 27; McCall, 4 for 7; Sweetan, 1 for 2.

#### Passing

Cowboys-Meredith, 15 of 33 for 217 yards, 2 touchdowns, 1 interception; Mor-

Success a local series of the series of the

Receiving

Cowboys-Hayes, 6 for 108, 2 touch-downs; Rentzel, 3 for 57; Baynham, 3 for 51; Perkins, 3 for 25; Norman, 1 for 11. Saints-Abramowicz, 5 for 57; McCall,

3 for 28; Lorick, 3 for 27; Hester, 1 for 42; Stickles, 1 for 19; Barrington, 1 for 10; Parks, 1 for 1.

# Cowboys 21, Giants 27

#### At Dallas, Nov. 10

Cowboys Giants		14	777	0 21 6 27
Giants—Tarkenton 22	run;	Goo	olak	kick.

Giants-Morrison 5 pass from Tarkenton; Gogolak kick.

Cowboys-Hayes 9 pass from Meredith; Clark kick.

Cowboys-Rentzel 20 pass from Meredith; Clark kick.

Giants-Jones 60 pass from Tarkenton; Gogolak kick.

Cowboys-Baynham I run; Clark kick.

Giants-Gogolak 25 field goal.

Giants-Gogolak 10 field goal.

Attendance-72,163.

#### **Team Statistics**

	Cowboys	Giants
First Downs		13
Net Yards Gained	349	293
Net Yards Rushing		112
Net Yards Passing		181

Passes	20-35	16-24
Passes Intercepted By	0	3
Punts, Average	3-41.6	4-32.5
Fumbles, Fumbles Lost	2-2	1-1
Penalties, Yards		3-25

#### Rushing

Cowboys-Perkins, 14 for 34; Baynham, 12 for 32, 1 touchdown; Garrison, 3 for 18: Norman, 1 for 9; Meredith, 1 for 6; Gent, 1 for 0.

Giants-Frederickson, 11 for 45; Duhon, 11 for 21; Tarkenton, 5 for 35, 1 touch-down; Jones, 1 for 11.

#### Passina

Cowboys—Meredith, 19 of 33 for 256 yards, 2 touchdowns, 3 interceptions; Morton, 1 of 2 for 16 yards.

Giants-Tarkenton, 16 of 24 for 187 yards, 2 touchdowns.

#### Receiving

Cowboys-Hayes, 6 for 85, 1 touch-down; Gent, 5 for 66; Rentzel, 4 for 57, touchdown; Baynham, 3 for 45; Perkins, 1 2 for 19.

Giants-Duhon, 5 for 15; Jones, 4 for 94, 1 touchdown; Morrison, 4 for 21, 1 touchdown; Thomas, 2 for 49; Frederickson, 1 for 8.

# Cowboys 44, Redskins 24

#### At Washington, Nov. 17

Cowboys 7 6 17 14 --- 44 Redskins .... 0 10 7 7 --- 24 Cowboys—Hayes 35 pass from Meredith; Clark kick.

- Cowboys—Clark 45 field goal. Redskins—Taylor 35 pass from Jurgensen; Gogolak kick.
- Cowboys-Clark 34 field goal.
- Redskins-Gogolak 37 field goal.
- Redskins-Taylor II pass from Jurgensen; Gogolak kick.
- Cowboys—Clark 13 field goal. Cowboys—Rentzel 14 pass from Meredith; Clark kick.
- Cowboys—Rentzel 9 pass from Morton; Clark kick
- Cowboys-Perkins 28 run; Clark kick.
- Cowboys-Cole 21 fumble recovery return; Clark kick.
- Redskins—Hanburger 30 interception return; Gogolak kick.
- Attendance-50,816.

#### **Team Statistics**

	Cowboys	Redskins
First Downs	24	13
Net Yards Gained	515	289
Net Yards Rushing	220	82
Net Yards Passing	295	207
Passes	20-32	14-29
Passes Intercepted 1	Bv O	1
Punts, Average	4-45.5	9-44.6

Fumbles,	Fumbles	Lost	3-1	2-2
Penalties,				2-10

### Rushing

Cowboys-Baynham, 14 for 90; Perkins, 13 for 103, 1 touchdown; Shy, 8 for 16; Garrison, 3 for 11.

Redskins-Brunet, 14 for 44; Larson, 5 for 24; Theofiledes, 1 for 7; Jurgensen, 1 for 5; Whitfield, 1 for 2.

#### Passing

Cowboys-Meredith, 17 of 27 for 275 yards, 2 touchdowns; Morton, 3 of 5 for

20 yards, 1 touchdown, 1 interception. Redskins—Jurgensen, 12 of 25 for 228 yards, 2 touchdowns; Theofiledes, 2 of 4 for 27 yards.

#### Receiving

Cowboys—Hayes, 5 for 105, 1 touch-down; Baynham, 5 for 56; Rentzel, 4 for 83, 2 touchdowns; Shy, 3 for 28; Garrison, 2 for 8; Perkins, 1 for 15. Pedetime\_Taylor, 5 for 14

Redskins-Taylor, 5 for 114, 2 touch-downs; Larson, 3 for 52; Brunet, 3 for 35; Richter, 2 for 52; Smith, 1 for 2.

### Cowboys 34, Bears 3

### At Chicago, Nov. 24

Cowboys	14	10	0	10 34
Bears				
Cowboys-Garrison				
Cowboys-Hayes 15	pas	is fi	rom	Morton;
Clark kick.				
Cowboys-Clark 21 fi	eld -	doal		

Bears-Percival 20 field goal.

Cowboys-Perkins I run; Clark kick. Cowboys-Clark 49 field goal.

Cowboys-Garrison 14 run; Clark kick.

Attendance-46.667.

### **Team Statistics**

	Cowboys	Bears
First Downs	26	9
Net Yards Gained	343	147
Net Yards Rushing	113	67
Net Yards Passing	230	80
Passes	15-32	17-28
Passes Intercepted By.	1	1
Punts, Average		6-42.8
Fumbles, Fumbles Lost.		2-2
Penalties, Yards	3-24	5-75

### Rushing

Cowboys—Perkins, 12 for 39; Baynham, 12 for 11; Garrison, 7 for 44, 2 touch-downs; Shy, 3 for 7; Morton, 1 for 12. Bears—Piccolo, 10 for 31; Hull, 10 for 21; Concannon, 4 for 13; Lyle, 3 for 2.

#### Passina

Cowboys-Morton, 15 of 32 for 240 yards, I touchdown, L interception. Bears-Concannon, 17 of 27 for 106 yards, 1 interception; Kilgore, 0 of 1.

#### Receiving

Cowboys-Gent, 4 for 58; Rentzel, 3 for 69; Baynham, 3 for 65; Hayes, 3 for 50, 1 touchdown; Perkins, 1 for 5; Shy, 1 for minus 7.

Bears-Piccolo, 5 for 43; Lyle, 4 for 19; Gordon, 4 for 17; Hull, 3 for 11; Turner, I for 16.

# Cowboys 29, Redskins 20

### At Dallas, Nov. 28

Cowboys	 14	2	10 29
	 7	7	6 20

- Cowboys—Clark 18 field goal. Cowboys—Baynham I run; Clark kick. Cowboys—Perkins 9 run; Clark kick. Redskins—Taylor 29 pass from Ninowski; Gogolak kick.
- Cowboys-Pugh forced fumble out of end ZODe.
- Redskins—Smith 11 pass from Ninowski; Gogolak kick.
- Redskins—Richter 4 pass from Ninowski; Gogolak kick blocked.

Cowboys—Clark 25 field goal. Cowboys—Cole 5 pass interception return: Clark kick.

Attendance—66,076.

### Team Statistics

	Cowboys	Redskins
First Downs	17	18
Net Yards Gained		248
Net Yards Rushing		28
Net Yards Passing		220
Passes	12-23	18-34
Passes Intercepted By		1
Punts, Average	8-40.5	5-43.4
Fumbles, Fumbles Lost	1-0	2-2
Penalties, Yards	9-97	9-124

#### Rushing

Cowboys-Perkins, 22 for 97, 1 touch-down; Baynham, 13 for 44, 1 touchdown; Meredith, 3 for 6.

Redskins-Larson, 8 for 9; Brunet, 8 for 8; Allen, 4 for 2; Ninowski, 1 for 5; Beban, 1 for 4.

#### Passing

Cowboys-Meredith, 11 of 21 for 130 yards, 1 interception; 11 of 21 for 130 yards, 1 interception; Morton, 1 of 1 for 41 yards; Baynham, 0 of 1. Redskins—Ninowski, 18 of 34 for 280 yards, 3 touchdowns, 3 interceptions.

#### Receiving

Cowboys-Rentzel, 3 for 83; Hayes, 3 for 53; Baynham, 3 for 12; Perkins, 1 for 9; Gent, 1 for 8; Norman, 1 for 6. Redskins-J, Smith, 6 for 116, 1 touch-down; Richter, 4 for 49, 1 touchdown; Taylor, 3 for 59, 1 touchdown; Brunet, 2 for 15; Larson, 1 for 25; Allen, 1 for 10; Mitchell, 1 for 6.

### Cowboys 28, Steelers 7

### At Dallas, Dec. 8

Cowboys	••••		7	14	0	7 — 28
Steelers			0	7	0	0 — 7
Cowboys-	-Baynham	5	pass	fr	om	Meredith;

Clark kick. Cowboys-Hayes 90 punt return; Clark kick.

Cowboys-Hayes 53 pass from Meredith; Clark kick.

Steelers-Hilton 37 pass from Shiner; Lustog kick. Cowboys-Rentzel 65 pass from Meredith;

Clark kick.

Attendance-55,069.

### **Team Statistics**

First Downs Net Yards Gained Net Yards Rushing Net Yards Passing Passes Passes Intercepted By Puntis, Average Fumbles, Fumbles Lost.	. 341 109 232 12-26 0 7-30.1 1-1	Steelers 19 313 193 120 17-4] 1 8-42.8 1-1 2-34
Penalties, Yards	7-57	2-34

#### Rushing

Cowboys—Perkins, 14 for 55; Baynham, 5 for 26; Garrison, 3 for 29; Meredith, 2 for 20; Shy, 2 for minus 17; Hayes, 1 for minus 4.

Steelers-Hoak, 17 for 114; Gros, 13 for 53; Shiner, 3 for 26.

#### Passing

Cowboys—Meredith, 12 of 24 for 248 yards, 3 touchdowns; Morton, 0 of 2, 1 interception.

Steelers-Shiner, 15 of 34 for 152 yards, 1 touchdown; Nix, 2 of 7 for 13 yards.

#### Receiving

Cowboys-Baynham, 5 for 64, 1 touch-down; Hayes, 4 for 74, 1 touchdown; Rentzel, 2 for 100, 1 touchdown; Perkins, I for 10.

Steelers-Hoak, 5 for 8; Hilton, 3 for 55, 1 touchdown; Cropper, 3 for 45; Jef-ferson, 3 for 33; Gros, 2 for 13; Shy, 1 for 11.

### Cowboys 28, Giants 10

### At New York, Dec. 15

Cowboys ..... 0 7 14 7 --- 28 0 7 --- 10 Giants ..... 3 0 Giants-Gogolak 12 field goal.

Cowboys-Hayes 13 pass from Morton; Clark kick.

Cowboys-Hayes 63 punt return; Clark kick.

Cowboys-Morton 1 run; Clark kick.

Cowboys-Garrison 8 run; Clark kick. Giants—Thomas 46 pass from Tarkenton; Gogolak kick Attendance-62.617.

### **Team Statistics**

	Cowboys	Giants
First Downs	21	15
Net Yards Gained	320	319
Net Yards Rushing		54
Net Yards Passing	191	265
Passes	15-29	21-46
Passes Intercepted B	γ. 0	3
Punts, Average		6-35.0
Fumbles, Fumbles Los	t 0-0	3-1
Penalties, Yards	5-23	1-5

#### Rushing

Cowboys—Perkins, 12 for 64; Shy, 12 for 36; Garrison, 5 for 34, 1 touchdown; Baynham, 1 for 4; Morton, 1 for 1, 1 touchdown; Wright, 1 for minus 10. Giants—Frederickson, 10 for 28; Koy, 5 for 19; Duhon, 3 for 10; Tarkenton, 2 for 8; Wood, 1 for minus 2; Thomas, 1 for minus 9

for minus 9.

#### Passina

Cowboys-Meredith, 1 of 9 for 6 yards, 1 interception; Morton, 14 of 20 for 214 yards, 1 touchdown, 2 interceptions.

Giants—Tarkenton, 21 of 43 for 270 yards, 1 touchdown; Wood, 0 of 3.

### Receiving

Cowboys—Rentzel, 7 for 130; Hayes, 3 for 30, 1 touchdown; Garrison, 2 for 19; Shy, 1 for 18; Homan, 1 for 15; Norman, I for 8.

Giants—Koy, 5 for 34; Duhon, 5 for 9; Thomas, 4 for 107, 1 touchdown; Jones, 3 for 81; Morrison, 3 for 30; Frederickson, 1 for 9.

# 1968 Team **Statistics**

- - -

297	Total First Downs	202
	First Downs Rushing	
143	First Downs Passing	123
19	First Downs Penalties	18
5117	Total Offensive Yards	3633
913	Total Offensive Plays	863
5.6	Avg. Gain Per Play	4.2
2091	Total Rushing Yards	1195
	Total Rushing Plays	369
4.3	Avg. Gain Per Rush	3.2
3026		2438
3295	Gross Passing Yards	2838
34-269	Traps, Yards Lost	51-400
399-217-		
7.6	Avg. Gain Per Pass	5.7
59-40.9	Punts & Avg.	77-40.4
0	Punts Blocked	0
21-15	Fumbles, Lost	
77-751	Penalties, Yards	54-657

### (FOURTEEN GAMES)

RES	ULTS (12-2	2-0)			RUSH	ING		
Cowboys			Opp.	Player		Yds. A	vg. Lg.	TD
59 Detroit		(61,382) (68,733)	13	Perkins			1.4 28	4
28 Cleveland 45 At Phila		(60,858)	13	Baynham			1.3 22	5
27 At St. Lo	uerpina mis	(48,296)	iõ	Shy Garrison			2.8 17	15
34 Philadelp	hia	(72,083)	14	Reeves			1.5 25	4
20 At Minne 17 Green Ba	esota	(47,644)	7	Meredith			5.6 16	ī
17 Green Ba	iy .	(74,604)	28	Norman			.8 26	ò
17 At New	Orleans	(84,728)	3	Morton	4	28 7	.0 12	2
21 New Yor 44 At Wash	'k	(72,163) (50,816)	27 24	Hayes			0.5 0	0
44 At Wash 34 At Chica		(46,667)	3	Gent TOTAL	4		2.5 -5	0
29 Washingt	on	(66,076)	20	OPP. TOT.			1.4 26 3.3 27	22 2
28 Pittsburg	h	(55.069)	7	011. 101.				-
29 Washingt 28 Pittsburg 28 At New )	ork	[62,617]	10		RECEIV	ING		
	SCORING			Player			va. La.	TD
	TD PAT	FG	Pls.	Rentzel		1009 18	3.7 65	6
Clark M	0 54-54	4 17-29	105	Hayes			7.2 54	10
TD's: Hayes Rentzel 6 ea., Cole, Morton	2, Baynha	am 8, Per	kins,	Baynham			1.1 40	3
Rentzel 6 ea.,	Garrison,	Reeves 5	ea.,	Norman			.3 34	1
Cole, Morton	2 ea., 6	Freen, Ho	man,	Perkins Gent			1.1 24 2.1 22	2
Howley, Merec man, Wright I		Townes,	NOT-	Shv	10		).5 41	ŏ
TOTAL	54 54-54	17-29	431*	Garrison			5.9 53	ŏ
OPP. TOT.			186	Reeves	7		2.0 21	i
*Includes safety	y by Pugh	ı		Homan .	4		3.0 36	1
INT	ERCEPTIO	NS		Wright	I		5.0 15	1
Player N		Avg. Lg.	TD	Randle TOTAL OPP. TOT.			2.0 12	0 25
Howley		19.2 58	1	OPP TOT	220		2.9 80	20
Green	473	18.3 55	1	0111 101.		1030 12		10
Gaechter	3 23	7.6 17	0		PUNT RE	TURNS		
Jordan Johnson	3 17 3 3	5.7 7 1.0 3	0	Player		s. Avg.	Lg. FC	TD
Renfro		1.7 5	ŏ	Hayes	15 312		90 9	2
Daniels		12.5 17	Õ	Rentzel	14 9		27 12	ō
Simmons	1 8	8.0 8	0	Homan			0 0	0
Cole	I 5	5.0 5	1	Gaechter	0 0		0 1	0
TOTAL 2	6 275	10.6 58	3	TOTAL	30 40		90 23	2
OPP. TOT. I		20.5 89	1	OPP. TOT.	. 25 12	8 5.1	48 16	U
	OFF RETU				PUNT	ING		
Player I		Avg. Lg 25.7 40	L TD	Player	No. Yds	s. Avq	. Lg.	Blk.
Baynham Daniels		21.5 32		<b>Player</b> Widby	. 59 24	15 40.		0
Neely	3 17	5.6 9		TOTAL OPP. TOT.	59 24	15 40.		0
Homan	2 21	10.5 21		OPP. TOT.	77 31	19 40.	.5 57	0
Hayes	1 20	20.0 20						
Norman	1 0	0 0			ORING B			
TOTAL OPP. TOT.	39 843	21.6 40		Cowboys	72		5 141-	
OFF. 101.	68 1326	19.5 53	-	Opponents		68 5	9 40-	-186
			PASSI					
Player A	tt. Con	np. Yds.	Yds. Lo Att. Pa		Avg. Gain Per Att.		Int.	TD
•	109 17					Lg.	117.	21
	85 4			50 55.3 7 51.8	8.9 8.6	65 53	6	4
Reeves	4			50.0	8.6 10.8	24	õ	ō
Baynham				0	0	Ō	ŏ	ŏ
	99 21		34-26	59 54.4	8.3 6.7	65	18	25
OPP. TOT. 4	28 22	0 2838	51-40	00 51.4	6.7	80	29	20

# **Eastern Conference Playoff**

The Cowboys won the Capitol Division two straight years, but their quest for a third straight Eastern Conference championship was ended on a cold and bleak day in Cleveland when inspired Browns took a 31-20 victory.

It was only a year earlier in a similar game in Dallas, the Cowboys won, 52-14. But it was a different story in Municipal Stadium as the Browns defense throttled the Cowboys and Leroy Kelly had a two-touchdown day, a 45-yard pass and a 35-yard run.

Dallas led at 10-3 on a fumble recovery and 44 yard run by Chuck Howley, but just before the half Cleveland scored on a long pass play and the momentum and game belonged to the Browns.

Browns 31, C	owboys 20	), at	Cleveland	Stadium,	December	21
Browns		•	7	14	7 31	
Cowboys		7	3	3	7 - 20	
s-Cockroft 38	i field goal	l <b>.</b>				

Browns—Cockrott 38 field goal. Cowboys—Howley 44 fumble recovery return; Clark kick.

Cowboys-Clark 16 field goal.

Browns-Kelly 45 pass from Nelsen; Cockroft kick.

Browns-Lindsey 27 pass interception return; Cockroft kick.

Browns-Kelly 35 run; Cockroft kick.

Cowboys-Clark 47 field goal.

Browns-Green 2 run; Cockroft kick.

Cowboys-Garrison 2 pass from Morton; Clark kick.

Attendance: 81,497.

### TEAM STATISTICS

	Cowboys	Browns
First Downs		12
Net Yards Gained		280
Net Yards Rushing		102
Net Yards Passing	200	178
Passes		13-25
Passes Intercepted By	1	4
Punts, Average	5-41.0	7-36.1
Fumbles, Fumbles Lost	1-0	1-1
Penalties, Yards	4-20	6-40

### RUSHING

COWBOYS-Perkins, 14 for 51; Baynham 10 for 7; Morton, 2 for 14; Shy, 2 for 3; Garrison, 1 for 6; Meredith, 1 for 5.

BROWNS-Kelly, 20 for 87, 1 touchdown; Harraway, 5 for 12; Green, 3 for 5, 1 touchdown; Nelsen, 2 for minus 2.

### PASSING

COWBOYS-Meredith, 3 of 9 for 42 yards, 3 interceptions; Morton, 9 of 23 for 163 yards, 1 touchdown, 1 interception.

BROWNS—Nelsen, 13 of 25 for 203 yards, 1 touchdown, 1 interception. RECEIVING

COWBOYS-Hayes, 5 for 83; Rentzel, 3 for 75; Garrison, 2 for 8, 1 touchdown; Baynham, 1 for 34; Norman, 1 for 5.

BROWNS—Warfield, 4 for 86; Morin, 4 for 47; Kelly, 2 for 46, 1 touchdown; Collins, 2 for 26; Harraway, 1 for minus 2.

It was not the game Dallas had intended to be in Miami for, the Cowboys nonetheless scored their first victory of 1969 by whipping Minnesota 17-13, in the Runner-Up Bowl.

On a wet and not so wonderful day in Miami, the Cowboys fell behind by 10 points when the Vikings Bob Bryant returned a punt 81 yards and Fred Cox kicked a field goal.

But Cowboys quarterback Don Meredith, who was the game's outstanding player, hit Bob Hayes with a 51-yard scoring pass and Mike Clark kicked a 10-yard field goal.

Craig Morton played the second half and passed 21 yards to Craig Baynham for that period's only touchdown.

At the finish when the Vikings were driving for what could have been trouble, the Dallas defense turned in its finest performance.

Cowboys	17,	Vikings	13,	at	Miami,	January	5	
---------	-----	---------	-----	----	--------	---------	---	--

Cowboys	Ō	10	7	0 — 17
Vikings		0	0	0 13
-Bryant 81 punt return: (	Cox kick			

Vikings—Bryant 81 punt retu Vikings—Cox 37 field goal.

Vikings—Cox 23 field goal.

Cowboys—Hayes 51 pass from Meredith; Clark kick.

Cowboys-Clark 11 field goal.

Cowboys-Baynham 20 pass from Morton; Clark kick. Attendance: 22.961.

### TEAM STATISTICS

	Cowboys	Vikings
First Downs		15
Net Yards Gained	363	275
Net Yards Rushing	62	65
Net Yards Passing	301	210
Passes	20-35	15-35
Passes Intercepted By	0	2
Punts, Average	5-43.6	6-35.3
Fumbles, Fumbles Lost	1-1	3-1
Penalties, Yards	2-20	3-24

### RUSHING

COWBOYS-Perkins, 14 for 38; Baynham, 8 for 17; Garrison, 2 for 2; Meredith, I for 7; Morton, I for I; Shy, I for I; Norman, I for minus 4. VIKINGS-Osborn, 8 for 17; Jones, 3 for 8; Cuozzo, 1 for 11; Lindsey, I for minus I; Kapp, I for minus 5.

### PASSING

COWBOYS-Meredith, 15 of 24 for 243 yards, I touchdown, I interception; Morton, 5 of 11 for 87 yards, 1 touchdown, 1 interception.

VIKINGS-Kapp, 8 of 19 for 135 yards; Cuozzo, 7 of 16 for 112 yards. RECEIVING

COWBOYS-Baynham, 5 for 81, 1 touchdown; Perkins, 4 for 37; Rentzel, 3 for 84; Hayes, 3 for 76, 1 touchdown; Gent, 2 for 30; Garrison, 2 for 3; Norman, 1 for 19.

VIKINGS-Washington, 7 for 123; Beasley, 3 for 45; Brown, 2 for 15; Henderson, 1 for 41; Hall, 1 for 12; Lindsey, 1 for 11.

# The Cowboys for the Eye . . . .

The Dallas Cowboys regional television network will again cover parts of six states with KRLD in Dallas originating the action for CBS affiliates in Arkansas, Arizona, Louisiana, New Mexico, Oklahoma and Texas. In addition, the Cowboys will be on at least three national telecasts, including Monday night, October 27th against New York; Thanksgiving Day, November 27th, against San Francisco and Saturday, December 13th, against Baltimore, all from the Cotton Bowl.

While the one-year-old CBS policy of eight broadcasting teams prevents any direct affiliation of talent and team, Frank Glieber and Eddie LeBaron will work most of the road games.

KRLD, Dallas; KGGM, Albuquerque, N. M.; KFDA, Amarillo; KXII, Ardmore, Okla.; KTBC, Austin; KFDM, Beaumont; KWAB, Big Spring; KBTX, Bryan; KFDW, Clovis, N. M.; KZTY, Corpus Christi; KROD, El Paso; KFSA, Fort Smith, Ark.; KGBT, Harlingen; KHOU, Houston; KLBK, Lubbock; KOSA, Odessa; KWTY, Oklahoma City, Okla.; KOOL, Phoenix, Ariz.; KBIM, Roswell, N. M.; KLTY, Tyler; KCTY, San Angelo; KENS, San Antonio; KFDO, Sayre, Okla.; KSLA, Shreveport, La.; KTXS, Sweetwater; KOLD, Tucson, Ariz.; KOTY, Tulsa, Okla.; KWTX, Waco; KAUZ, Wichita Falls; KBLU, Yuma, Ariz.

# . . . . and the ear . . . .

The largest radio network in the NFL will feature Bill Mercer, Blackie Sherrod and Verne Lundquist and will cover four states and approximately 137 stations.

Once again KLIF in Dallas and KFJZ in Fort Worth will originate the broadcasts, both in pre-season and regular season.

Line Droadcasts, both in pre-season and regular season. TEXAS: KWKC, Abilene; KOPY, Alice; KDJW & KDJW-FM, Amarillo; KACT, Andrews; KOKE (FM), Austin; KLVI & KBPO, Beaumont; KBLT, Big Lake; KBST, Big Spring; KBBB, Borger; KNEL, Brady; KSTB, Breckenridge; KKUB, Brownfield; KBWD, Brownwood; WTAW & WTAW-FM, Bryan; KTSL, Burnett; KGAS, Carthage; KDET, Center; KCTX, Childress; KVMC, Colorado City; KCOM, Comanche; KEYS, Corpus Christi; KAND, Corsicana; KXIT & KXIT-FM, Dalhart; KLIF, Dallas; KDDD & KDDD-FM, Dumas; KURY, Greenville; KCLW, Hamilton; KPAN & KPAN-FM, Hereford; KHBR & KHBR-FM, Hillsboro; KSAM & KSAM-FM, Huntsville; KNUZ, Houston; KEBE, Jacksonville; KERB, kermit; KLEN & KLEN-FM, Killeen; KPET, Lamesa; KLUE & KLUE-FM, Longview; KCBD, Lubbock; KRBA, Lufkin; KMHT, Marshall; KBGH, Memphis; KBUS, Mexia; KNFM, Midland; KMOO, Mineola; KORC, Mineral Wells; KVKM, Monahans; KIMP-FM, Mt. Pleasant; KEEE & KEFM, Nacogdoches; KGNB & KNBT, New Braunfels; KBZB, Odessa; KWER, FM, San Angelo; KITE-FM, San Antonio; KIKZ, Seminole; KRV, Sherman; KBMF, Spearman; KDWT, Stamford; KSST, Sulphur Springs; KXOX, Sweetwater; KYLE, Temple; KTFS, Texarkana; KTUE, Tulia; KDOK & KNUE, Tyler; KBGO, Waco; KNIN, Wichita Falls.

ARKANSAS: KVRC, Arkadelphia; KMCW, Augusta; KTHS, Berryville; KBRI, Brinkley; KDEW, DeWitt; KHOZ-AM-FM, Harrison; KARK-AM-FM, Little Rock; KVMA, Magnolia; KTLO, Mountain Home; KPBA, Pine Bluff; KTPA, Prescott; KAMO, Rogers; KARV, Russellville; KWCB, Searcy; KUOA-AM-FM, Siloam Springs; KWAK, Stuttgart; KWYN, Wynne.

LOUISIANA: KOKA, Shreveport.

OKLAHOMA: KADA, Ada; KVSO, Ardmore; KYFM, Bartlesville; KLTR, Blackwell; KWCO, Chickasha; KWPR, Claremore; KRHD, Duncan; KSEO, Durant; KBEK, Elk City; KTAT, Frederick; KHEN, Henryetta; KSWO, Lawton; KMAD, Madill; KTMC, McAlester; KGLC, Miami; KBIX, Muskogee; KXLS, Oklahoma City; KVLH, Pauls Valley; KOSG, Pawhuska; KLOR, Ponca City; KLCO, Poteau; KOLS, Pryor; KRBB, Sallisaw; KGFF, Shawnee; KTLQ, Tahlequah; KCNW, Tulsa; KWSH, Wewoka; KVIN, Vinita.

# **Cowboys Statistical History**

Ĺ

## (ALL FIGURES ARE PER GAME AVERAGE)

OFFENSE	1960	1961	1962	1963	1964	1965	1966	1967	1968
No. Rushes	25.8	29.6	31.0	30.0	31.1	29.7	33.6	34.1	34.3
Yards Rushing	87.4	103.0	145.7	128.2	120.8	114.9	151.6	135.7	149.3
Yards Passing	175.3	190.1	205.1	176.3	143.8	170.5	215.9	199.9	216.1
Total Yards	262.8	320.0	350.9	304.5	264.6	285.4	367.5	335.6	365.5
Pass Attempts	29.5	30.1	27.1	26.8	28.9	25.9	29.5	29.8	28.5
Pass Comp.		15.4	14.3	14.3	13.7	12.0	15.3	15.0	15.5
Had Int.	2.8	1.9	1.2	1.5	1.7	1.3	1.0	2.0	1.3
Pct. Comp.	46.0	50.9	52.6	53.3	47.5	46.4	51.8	50.4	54.4
TD Passes	1.4	1.6	2.2	1.4	0.7	1.8	1.9	2.0	1.8
First Downs	15.0	17.1	17.6	17.7	16.4	15.1	20.5	18.6	21.2
Points Scored	14.8	16.9	28.4	21.8	17.9	23.2	31.8	24.4	30.8
Touchdowns	1.9	2.1	3.6	2.9	2.1	2.9	4.0	3.2	3.9
FG Attempts		1.7	1.9	1.4	2.1	1.9	2.2	1.6	2.0
FGs Made		0.8	1.0	0.6	1.0	1.1	1.2	0.6	1.2
No. Punts		4.4	4.1	5.1	5.6	5.2	4.6	4.8	4.2
Punting Avg.		36.7	45.4	44.2	38.9	41.3	39.2	40.4	40.9
Fumbles		3.3	2.3	2.1	2.8	2.2	1.6	1.9	1.5
Fumbles Lost		1.5	1.4	1.1	1.4	1.2	0.7	1.0	1.0
Penalties		3.4	4.4	4.8	6.9	5.6	5.9	5.8	5.5
Yards Penalized		30.5	45.6	44.8	68.0	50.7	58.9	56.1	53.6
Yds. Lost Att. to Pass	23.7	18.4	17.4	23.6	35.9	26.4	22.0	21.0	17.8
Lost Att, to Pass				3.1	4.9	3.9	3.0	3.0	2.4
DEFENSE	1960	1961	1962	1963	1964	1965	1966	1967	1968
		<b>1961</b> 32.4	<b>1962</b> 27.6	<b>1963</b> 32.5	1964 31.3	<b>1965</b> 30.1	<b>1966</b> 25.4	<b>1967</b> 24.2	1 <b>968</b> 26.4
No. Rushes	37.3								
No. Rushes Yds. Rushing	37.3 186.8	32.4	27.6	32.5	31.3	30.1	25.4	24.2	26.4
No. Rushes Yds. Rushing	37.3 186.8 177.5	32.4 154.4	27.6 107.9	32.5 149.6	31.3 107.4	30.1 103.1	25.4 84.0	24.2 77.2	26.4 85.3
No. Rushes Yds. Rushing Yds. Passing	37.3 186.8 177.5 364.3	32.4 154.4 173.6	27.6 107.9 262.4	32.5 149.6 230.8	31.3 107.4 160.4	30.1 103.1 196.3	25.4 84.0 170.1	24.2 77.2 199.3	26.4 85.3 174.1
No. Rushes Yds. Rushing Yds. Passing Total Yards	37.3 186.8 177.5 364.3 32.8	32.4 154.4 173.6 328.0	27.6 107.9 262.4 370.3	32.5 149.6 230.8 380.4	31.3 107.4 160.4 267.9 26.9 12.3	30.1 103.1 196.3 299.4	25.4 84.0 170.1 254.1	24.2 77.2 199.3 276.5	26.4 85.3 174.1 259.5
No. Rushes Yds. Rushing Yds. Passing Total Yards Pass Att.	37.3 186.8 177.5 364.3 32.8 13.3	32.4 154.4 173.6 328.0 23.3	27.6 107.9 262.4 370.3 31.2 16.6 1.4	32.5 149.6 230.8 380.4 28.8 14.4 1.9	31.3 107.4 160.4 267.9 26.9 12.3 1.7	30.1 103.1 196.3 299.4 30.3 14.6 1.3	25.4 84.0 170.1 254.1 32.6 15.1 1.2	24.2 77.2 199.3 276.5 34.4 18.6 2.1	26.4 85.3 174.1 259.5 30.6
No. Rushes Yds. Rushing Yds. Passing Total Yards Pass Att. Passes Comp.	37.3 186.8 177.5 364.3 32.8 13.3 1.3	32.4 154.4 173.6 328.0 23.3 12.0	27.6 107.9 262.4 370.3 31.2 16.6 1.4 53.4	32.5 149.6 230.8 380.4 28.8 14.4 1.9 50.1	31.3 107.4 160.4 267.9 26.9 12.3 1.7 45.6	30.1 103.1 196.3 299.4 30.3 14.6 1.3 48.4	25.4 84.0 170.1 254.1 32.6 15.1 1.2 46.4	24.2 77.2 199.3 276.5 34.4 18.6 2.1 53.9	26.4 85.3 174.1 259.5 30.6 15.7 1.9 51.4
No. Rushes Yds. Rushing Yds. Passing Total Yards Pass Att. Passes Comp. Opp. Had Int.	37.3 186.8 177.5 364.3 32.8 13.3 1.3 49.8	32.4 154.4 173.6 328.0 23.3 12.0 1.8	27.6 107.9 262.4 370.3 31.2 16.6 1.4 53.4 2.4	32.5 149.6 230.8 380.4 28.8 14.4 1.9 50.1 2.2	31.3 107.4 160.4 267.9 26.9 12.3 1.7 45.6 1.6	30.1 103.1 196.3 299.4 30.3 14.6 1.3 48.4 1.2	25.4 84.0 170.1 254.1 32.6 15.1 1.2 46.4 1.2	24.2 77.2 199.3 276.5 34.4 18.6 2.1	26.4 85.3 174.1 259.5 30.6 15.7 1.9
No. Rushes Yds. Rushing Yds. Passing Total Yards Passes Att Opp. Had Int Pct. Comp	37.3 186.8 177.5 364.3 32.8 13.3 1.3 49.8 1.8	32.4 154.4 173.6 328.0 23.3 12.0 1.8 51.5 1.5 18.1	27.6 107.9 262.4 370.3 31.2 16.6 1.4 53.4 2.4 19.6	32.5 149.6 230.8 380.4 28.8 14.4 1.9 50.1 2.2 19.0	31.3 107.4 160.4 267.9 26.9 12.3 1.7 45.6 1.6 15.1	30.1 103.1 196.3 299.4 30.3 14.6 1.3 48.4 1.2 17.1	25.4 84.0 170.1 254.1 32.6 15.1 1.2 46.4 1.2 15.8	24.2 77.2 199.3 276.5 34.4 18.6 2.1 53.9 1.5 16.9	26.4 85.3 174.1 259.5 30.6 15.7 1.9 51.4 1.4 14.4
No. Rushes	37.3 186.8 177.5 364.3 32.8 13.3 1.3 49.8 1.8 18.0	32.4 154.4 173.6 328.0 23.3 12.0 1.8 51.5 1.5 18.1 27.1	27.6 107.9 262.4 370.3 31.2 16.6 1.4 53.4 2.4 19.6 28.7	32.5 149.6 230.8 380.4 28.8 14.4 1.9 50.1 2.2 19.0 27.0	31.3 107.4 160.4 267.9 26.9 12.3 1.7 45.6 1.6 15.1 20.6	30.1 103.1 196.3 299.4 30.3 14.6 1.3 48.4 1.2 17.1 20.0	25.4 84.0 170.1 254.1 32.6 15.1 1.2 46.4 1.2 15.8 17.1	24.2 77.2 199.3 276.5 34.4 18.6 2.1 53.9 1.5 16.9 19.1	26.4 85.3 174.1 259.5 30.6 15.7 1.9 51.4 1.4 14.4 13.3
No. Rushes	37.3 186.8 177.5 364.3 32.8 13.3 1.3 49.8 1.8 18.0 30.8 3.8	32.4 154.4 173.6 328.0 23.3 12.0 1.8 51.5 1.5 18.1 27.1 3.5	27.6 107.9 262.4 370.3 31.2 16.6 1.4 53.4 2.4 19.6 28.7 3.7	32.5 149.6 230.8 380.4 14.4 1.9 50.1 2.2 19.0 27.0 3.4	31.3 107.4 160.4 267.9 26.9 12.3 1.7 45.6 1.6 15.1 20.6 2.4	30.1 103.1 196.3 299.4 30.3 14.6 1.3 48.4 1.2 17.1 20.0 2.4	25.4 84.0 170.1 254.1 32.6 15.1 1.2 46.4 1.2 15.8 17.1 2.1	24.2 77.2 199.3 276.5 34.4 18.6 2.1 53.9 1.5 16.9 19.1 2.5	26.4 85.3 174.1 259.5 30.6 15.7 1.9 51.4 1.4 14.4 13.3 1.6
No. Rushes Yds. Rushing Yds. Passing Total Yards Pass Att. Passes Comp. Opp. Had Int. Pct. Comp. TD Passes First Downs Points Touchdowns FG Attempts	37.3 186.8 177.5 364.3 32.8 13.3 1.3 49.8 1.8 1.8 18.0 30.8 3.8 2.1	32.4 154.4 173.6 328.0 23.3 12.0 1.8 51.5 1.5 1.5 1.5 1.5 1.5 1.5 1.5 1.5 1.	27.6 107.9 262.4 370.3 31.2 16.6 1.4 53.4 2.4 19.6 28.7 3.7 1.6	32.5 149.6 230.8 380.4 28.8 14.4 1.9 50.1 2.2 19.0 27.0 3.4 2.3	31.3 107.4 160.4 267.9 26.9 12.3 1.7 45.6 1.6 15.1 20.6 2.4 1.9	30.1 103.1 196.3 299.4 30.3 14.6 1.3 48.4 1.2 17.1 20.0 2.4 2.0	25.4 84.0 170.1 254.1 32.6 15.1 1.2 46.4 1.2 15.8 17.1 2.1 2.1	24.2 77.2 199.3 276.5 34.4 18.6 2.1 53.9 1.5 1.6 19.1 2.5 1.6	26.4 85.3 174.1 259.5 30.6 15.7 1.9 51.4 1.4 14.4 13.3 1.6 1.6
No. Rushes	37.3 186.8 177.5 364.3 32.8 13.3 1.3 49.8 18.0 30.8 3.8 2.1 1.4	32.4 154.4 173.6 328.0 23.3 12.0 1.8 51.5 1.5 18.1 27.1 3.5 2.0 1.0	27.6 107.9 262.4 370.3 31.2 16.6 1.4 53.4 2.4 19.6 28.7 3.7 1.6 0.9	32.5 149.6 230.8 380.4 28.8 14.4 1.9 50.1 2.2 19.0 27.6 3.4 2.3 1.1	31.3 107.4 160.4 267.9 26.9 12.3 1.7 45.6 1.6 1.6 15.1 20.6 2.4 1.9 1.2	30.1 103.1 196.3 299.4 30.3 14.6 1.3 48.4 1.2 17.1 20.0 2.4 2.0 1.2	25.4 84.0 170.1 254.1 32.6 15.1 1.2 46.4 1.2 15.8 17.1 2.1 2.1 2.1 2.2 0.9	24.2 77.2 199.3 276.5 34.4 18.6 2.1 53.9 1.5 16.9 19.1 2.5 1.6 0.6	26.4 85.3 174.1 259.5 30.6 15.7 1.9 51.4 1.4 14.4 13.3 1.6 0.6
No. Rushes	37.3 186.8 177.5 364.3 32.8 13.3 1.3 49.8 18.0 30.8 3.8 2.1 1.4 4.2	32.4 154.4 173.6 328.0 23.3 12.0 1.8 51.5 1.5 18.1 27.1 3.5 2.0 1.0 3.1	27.6 107.9 262.4 370.3 31.2 16.6 1.4 53.4 2.4 19.6 28.7 3.7 1.6 0.9 4.5	32.5 149.6 230.8 380.4 28.8 14.4 1.9 50.1 2.2 19.0 27.0 3.4 2.3 1.1 3.7	31.3 107.4 160.4 267.9 26.9 12.3 1.7 45.6 1.6 15.1 20.6 2.4 1.9 1.2 5.7	30.1 103.1 196.3 299.4 30.3 14.6 1.3 48.4 1.2 17.1 20.0 2.4 2.0 1.2 5.1	25.4 84.0 170.1 254.1 32.6 15.1 1.2 46.4 1.2 15.8 17.1 2.1 2.2 0.9 5.6	24.2 77.2 199.3 276.5 34.4 18.6 2.1 53.9 1.5 16.9 19.1 2.5 1.6 0.6 5.1	26.4 85.3 174.1 259.5 30.6 15.7 1.9 51.4 1.4 14.4 13.3 1.6 0.6 5.5
No.       Rushes         Yds.       Rushing         Yds.       Passing         Total       Yards         Pass       Att.         Passes       Comp.         Opp.       Had Int.         Pct.       Comp.         TD       Passes         First       Downs         Points       Touchdowns         FG       Attempts         Fos       Made         No.       Puntis         Punting       Avg.	37.3 186.8 177.5 364.3 32.8 13.3 1.3 49.8 18.0 30.8 3.8 2.1 1.4 4.2 41.3	32.4 154.4 173.6 328.0 23.3 12.0 1.8 51.5 1.5 1.5 1.5 1.5 1.5 1.5 2.0 1.0 3.1 45.5	27.6 107.9 262.4 370.3 31.2 16.6 1.4 53.4 19.6 28.7 3.7 1.6 0.9 4.5 40.6	32.5 149.6 230.8 380.4 28.8 14.4 1.9 50.1 2.2 19.0 27.6 3.4 2.3 1.1 3.7 41.5	31.3 107.4 160.4 267.9 26.9 12.3 1.7 45.6 1.6 15.1 20.6 2.4 1.9 1.2 5.7 43.5	30.1 103.1 196.3 299.4 30.3 14.6 1.3 48.4 1.2 17.1 20.0 2.4 2.0 1.2 5.1 42.9	25.4 84.0 170.1 254.1 32.6 15.1 1.2 46.4 1.2 15.8 17.1 2.1 2.2 0.9 5.6 42.4	24.2 77.2 199.3 276.5 34.4 18.6 2.1 53.9 1.5 1.6 9 19.1 2.5 1.6 9 19.1 2.5 1.6 0.6 5.1 42.5	26.4 85.3 174.1 259.5 30.6 15.7 1.9 51.4 14.4 13.3 1.6 1.6 1.6 5.5 40.5
No.       Rushes         Yds.       Rushing         Yds.       Passing         Total       Yards         Pass       Att.         Passes       Comp.         Opp.       Had         Pct.       Comp.         TD       Passes         First       Downs         Points       Touchdowns         FG       Attempts         FGs       Made         No.       Punting         Punting       Avg.         Fumbles	37.3 186.8 177.5 364.3 32.8 13.3 49.8 1.3 49.8 1.8 18.0 30.8 3.8 2.1 1.4 4.2 41.3 1.8	32.4 154.4 173.6 328.0 23.3 12.0 1.8 51.5 1.5 1.5 1.5 1.8 1.5 1.5 1.8.1 27.1 3.5 2.0 1.0 3.1 45.5 2.1	27.6 107.9 262.4 370.3 31.2 16.6 1.4 53.4 2.4 19.6 28.7 3.7 1.6 0.9 4.5 40.6 2.4	32.5 149.6 230.8 380.4 28.8 14.4 1.9 50.1 2.2 19.0 27.0 3.4 2.3 1.1 3.7 41.5 1.6	31.3 107.4 160.4 267.9 26.9 12.3 1.7 45.6 1.6 15.1 20.6 2.4 1.9 1.2 5.7 43.5 1.9	30.1 103.1 196.3 299.4 30.3 14.6 1.3 48.4 1.2 17.1 20.0 2.4 2.0 1.2 5.1 42.9 2.6	25.4 84.0 170.1 254.1 32.6 15.1 1.2 46.4 1.2 15.8 17.1 2.1 2.1 2.2 0.9 5.6 42.4 1.6	24.2 77.2 197.3 276.5 34.4 18.6 2.1 53.9 1.5 3.9 1.6 9.1 2.5 1.6 0.6 5.1 42.5 1.9	26.4 85.3 174.1 259.5 30.6 15.7 1.9 51.4 14.4 14.4 13.3 1.6 0.6 5.5 40.5 1.5
No.       Rushes         Yds.       Rushing         Yds.       Passing         Total       Yards         Pass Att.       Passes         Opp.       Had Int.         Pct.       Comp.         TD       Passes         First       Downs         Points       Touchdowns         FG       Attempts         FGs       Made         No.       Punting         Avg.       Fumbles         Fumbles       Fumbles	37.3 186.8 177.5 364.3 32.8 1.3 49.8 1.8 18.0 30.8 3.8 2.1 1.4 4.2 41.3 1.8 0.9	32.4 154.4 173.6 328.0 23.3 12.0 1.8 51.5 1.5 18.1 27.1 3.5 2.0 1.0 3.1 45.5 2.1 1.3	27.6 107.9 262.4 370.3 31.2 16.6 1.4 53.4 2.4 19.6 28.7 3.7 1.6 0.9 4.5 40.6 2.4	32.5 149.6 230.8 380.4 28.8 14.4 1.9 50.1 2.2 19.0 27.0 27.0 27.0 3.4 2.3 1.1 3.7 41.5 1.6 0.8	31.3 107.4 160.4 267.9 26.9 12.3 1.7 45.6 1.6 15.1 20.6 2.4 1.9 1.2 5.7 43.5 5.7 43.5 5.7 1.9 1.4	30.1 103.1 196.3 299.4 30.3 14.6 1.3 48.4 1.2 17.1 20.0 2.4 2.0 1.2 5.1 42.9 2.6 1.4	25.4 84.0 170.1 254.1 32.6 15.1 1.2 46.4 1.2 15.8 17.1 2.1 2.2 0.9 5.6 42.4 1.6 1.0	24.2 77.2 199.3 276.5 34.4 18.6 2.1 53.9 1.5 16.9 19.1 2.5 1.6 0.6 5.1 42.5 1.9 1.4	26.4 85.3 174.1 259.5 30.6 15.7 1.9 51.4 1.4 14.4 13.3 1.6 0.6 5.5 40.5 1.5
No. Rushes	37.3 186.8 177.5 364.3 32.8 13.3 1.3 49.8 18.0 30.8 3.8 18.0 30.8 3.8 2.1 1.4 4.2 41.3 1.8 0.9 6.0	32.4 154.4 173.6 328.0 23.3 12.0 1.8 51.5 1.5 1.5 1.5 1.5 1.5 1.5 1.5 1.5 1.	27.6 107.9 262.4 370.3 31.2 16.6 1.4 53.4 2.4 19.6 28.7 3.7 1.6 28.7 3.7 1.6 28.7 3.7 1.6 20.9 4.5 40.6 2.4 1.1 4.0	32.5 149.6 230.8 380.4 28.8 14.4 1.9 50.1 2.9 27.0 3.4 2.3 1 3.7 41.5 1.6 8 3.7	31.3 107.4 160.4 267.9 26.9 12.3 1.7 45.6 1.6 15.1 20.6 2.4 1.9 1.2 5.7 43.5 1.9 1.4 5.4	30.1 103.1 196.3 299.4 30.3 14.6 1.3 48.4 1.2 17.1 20.0 2.4 2.0 2.4 2.0 2.4 2.0 2.4 2.1 2.1 42.9 2.6 1.4 3.6	25.4 44.0 170.1 254.1 32.6 15.1 1.2 46.4 1.2 15.8 17.1 2.1 2.2 0.9 5.6 42.4 1.0 4.5	24.2 77.2 199.3 276.5 34.4 18.6 2.1 53.9 1.5 1.6 9 19.1 2.5 1.6 5.1 42.5 1.9 1.4 4.6	26.4 85.3 174.1 259.5 30.6 15.7 1.9 51.4 1.4 13.3 1.6 1.6 1.6 5.5 40.5 1.5 1.5 1.0 3.9
No.       Rushes         Yds.       Rushing         Yds.       Passing         Total       Yards         Pass       Att.         Passes       Comp.         Opp.       Had Int.         Pct.       Comp.         TD       Passes         First       Downs         Points       Touchdowns         FG       Attempts         FG S Made       No.         No.       Puntis         Fumbles       Lost         Penalities       Yds.         Yds.       Penalized	37.3 186.8 177.5 364.3 32.8 13.3 49.8 1.8 18.0 30.8 3.8 2.1 1.4 4.2 41.3 1.8 0.9 6.0 56.0	32.4 154.4 173.6 328.0 23.3 12.0 1.8 51.5 18.1 27.1 3.5 2.0 1.0 3.1 45.5 2.1 1.3 2.7 25.9	27.6 107.9 262.4 370.3 31.2 16.6 1.4 53.4 2.4 19.6 28.7 3.7 1.6 0.9 4.5 5 40.6 2.4 1.1 4.0 40.6	32.5 149.6 230.8 380.4 28.8 14.4 1.9 50.1 2.2 19.0 27.0 3.4 2.3 1.1 3.7 41.5 1.6 0.8 3.7 34.2	31.3 107.4 160.4 267.9 26.9 12.3 1.7 45.6 1.6 15.1 20.6 2.4 1.9 1.2 5.7 43.5 1.9 1.4 55.8	30.1 196.3 299.4 30.3 14.6 1.3 48.4 1.2 17.1 20.0 2.4 2.0 1.2 5.1 42.9 2.6 1.4 3.6 34.5	25.4 84.0 170.1 254.1 32.6 15.1 1.2 46.4 1.2 15.8 17.1 2.1 2.1 2.1 2.2 0.9 5.6 42.4 1.6 1.0 4.5 55.6	24.2 77.2 199.3 276.5 34.4 18.6 2.1 53.9 1.5 16.9 19.1 2.5 1.6 0.6 5.1 42.5 1.9 1.4 4.6 50.5	26.4 85.3 174.1 259.5 30.6 15.7 1.9 51.4 1.4 1.4 1.4 1.4 1.4 1.4 1.4 1.4 1.6 0.6 5.5 40.5 1.5 1.5 1.0 9 3.9 46.9
No. Rushes	37.3 186.8 177.5 364.3 32.8 13.3 49.8 1.8 18.0 30.8 3.8 2.1 1.4 4.2 41.3 1.8 0.9 6.0 56.0	32.4 154.4 173.6 328.0 23.3 12.0 1.8 51.5 1.5 1.5 1.5 1.5 1.5 1.5 1.5 1.5 1.	27.6 107.9 262.4 370.3 31.2 16.6 1.4 53.4 2.4 19.6 28.7 3.7 1.6 28.7 3.7 1.6 28.7 3.7 1.6 20.9 4.5 40.6 2.4 1.1 4.0	32.5 149.6 230.8 380.4 28.8 14.4 1.9 50.1 2.9 27.0 3.4 2.3 1 3.7 41.5 1.6 8 3.7	31.3 107.4 160.4 267.9 26.9 12.3 1.7 45.6 1.6 15.1 20.6 2.4 1.9 1.2 5.7 43.5 1.9 1.4 5.4	30.1 103.1 196.3 299.4 30.3 14.6 1.3 48.4 1.2 17.1 20.0 2.4 2.0 2.4 2.0 2.4 2.0 2.4 2.1 2.1 42.9 2.6 1.4 3.6	25.4 44.0 170.1 254.1 32.6 15.1 1.2 46.4 1.2 15.8 17.1 2.1 2.2 0.9 5.6 42.4 1.0 4.5	24.2 77.2 199.3 276.5 34.4 18.6 2.1 53.9 1.5 1.6 9 19.1 2.5 1.6 5.1 42.5 1.9 1.4 4.6	26.4 85.3 174.1 259.5 30.6 15.7 1.9 51.4 1.4 13.3 1.6 1.6 1.6 5.5 40.5 1.5 1.5 1.0 3.9

# Cowboys Leaders By Years \*--Rookie

	RU	SHING					NFL	
Year	Player	Att.	Yds.	Avg.	Long	TD	Rank	
1960	Dupre, L. G.	104	362	3.5	18	3	20	
1961	*Perkins Don	200	815	4.1	47	4	6	
1962	Perkins Don	222	945	4.3	35	7	5	
1963	Perkins Don	149	614	4.1	19	7	10	
1964	Perkins, Don	174	768	4.4	59	6	5	
1965	Perkins Don	177	690	3.9	43	0	7	
1966	Reeves Dan	175	757	4.3	67	8	6	
1967	Perkins Don	201	823	4.1	30	6 4	6 6	
1968	Perkins, Don	191	836	4.4	28	4	0	
		SSING					NFL	
Year	Player Att.	Comp.	Pct.	Yds.	TD		Rank	
1960	LeBaron, Eddie 225	111	49.3	1,736	12	25	8	
1961	LeBaron, Eddie 236	120	50.8	1,741	14	16	9	
1962	LeBaron, Eddie 166	95	57.2	1,436	16	9	3	
1963	Meredith, Don 310	167	53.9	2,381	17	18	10	
1964	Meredith, Don	158	48.9	2,143	9	16	15	
1965	Meredith Don 305	141	46.2	2,415	22	13	8	
1966	Meredith, Don 344	177	51.5	2,805	24	12	4	
1967	Meredith, Don 255	128	50.2	1,834	16	16	8 2	
1968	Meredith, Don 309	171	55.3	2,500	21	12	2	
RECEIVING NFL								
Year	Player Na	. Yds	5.	Avg.	Long	TD	Rank	
	Ilayei	55	4	17.9	75	3	Rank 2 i	
<b>Year</b> 1960 1961	Doran, Jim	55 78	4 5	17.9 14.0	75 53	3 4	Rank 21 6	
1960	Doran, Jim	55 78 70	4 5 6	17.9 14.0 14.4	75 53 69	3 4 6	Rank 21 6 15	
1960 1961	Doran, Jim 31 Howton, Billy	55 78 70 1,04	4 5 6 3	17.9 14.0 14.4 22.2	75 53 69 66	3 4 6 14	Rank 21 6 15 18	
1960 1961	Doran, Jim	55 78 70 1,04 83	4 5 6 3	17.9 14.0 14.4 22.2 19.4	75 53 69 66 75	3 4 6 14 10	Rank 21 6 15 18 3	
1960 1961 1962	Doran, Jim	55 78 70 1,04 83 97	4 5 6 3 3	17.9 14.0 14.4 22.2 19.4 15.0	75 53 69 66 75 49	3 6 14 10 5	Rank 21 6 15 18 3 3	
1960 1961 1962 1963	Doran, Jim	55 78 70 1,04 83 97 1,00	4 5 6 3 3 3 3	17.9 14.0 14.4 22.2 19.4 15.0 21.8	75 53 69 66 75 49 82	3 4 14 10 5 12	Rank 21 6 15 18 3 3 13	
1960 1961 1962 1963 1964 1965 1966	Doran, Jim	55 78 70 1,04 83 97 1,00 1,23	4 5 6 3 3 3 3 3 2	17.9 14.0 14.4 22.2 19.4 15.0 21.8 19.3	75 53 69 66 75 49 82 95	3 4 14 10 5 12 13	Rank 21 6 15 18 3 3 13 4	
1960 1961 1962 1963 1964 1965 1966 1967	Doran, Jim 31 Howton, Billy 56 Howton, Billy 49 Clarke, Frank 47 Clarke, Frank 43 Clarke, Frank 65 *Hayes, Bob 46 Hayes, Bob 64 Rentzel, Lance 58	55 78 70 1,04 83 97 1,00 1,23 99	4 5 6 3 3 3 3 2 6	17.9 14.0 14.4 22.2 19.4 15.0 21.8 19.3 17.2	75 53 69 66 75 49 82 95 74	3 4 14 10 5 12 13 8	Rank 21 6 15 18 3 3 13 4 6	
1960 1961 1962 1963 1964 1965 1966	Doran, Jim	55 78 70 1,04 83 97 1,00 1,23 99	4 5 6 3 3 3 3 2 6	17.9 14.0 14.4 22.2 19.4 15.0 21.8 19.3	75 53 69 66 75 49 82 95	3 4 14 10 5 12 13	Rank 21 6 15 18 3 3 13 4	
1960 1961 1962 1963 1964 1965 1966 1967	Doran, Jim31Howton, Billy56Howton, Billy49Clarke, Frank47Clarke, Frank43Clarke, Frank65*Hayes, Bob46Hayes, Bob64Rentzel, Lance58Rentzel, Lance54	55 78 70 1,04 83 97 1,00 1,23 99 1,00 <b>NTING</b>	4 5 6 3 3 3 3 2 6	17.9 14.0 14.4 22.2 19.4 15.0 21.8 19.3 17.2 18.7	75 53 69 66 75 49 82 95 74 65	3 6 14 10 5 12 13 8 6 Had	Rank 21 65 18 3 13 4 6 3 NFL	
1960 1961 1962 1963 1964 1965 1966 1967	Doran, Jim 31 Howton, Billy 56 Howton, Billy 49 Clarke, Frank 47 Clarke, Frank 43 Clarke, Frank 65 *Hayes, Bob 46 Hayes, Bob 64 Rentzel, Lance 58 Rentzel, Lance 54 PU Player	55 78 70 1,04 83 97 1,00 1,23 99 1,00 <b>NTING</b> <b>No.</b>	4 5 6 3 3 3 3 2 6	17.9 14.0 14.4 22.2 19.4 15.0 21.8 19.3 17.2 18.7	75 53 69 66 75 49 82 95 74 65	3 4 14 10 5 12 13 8 6	Rank 21 65 18 3 13 4 6 3 NFL	
1960 1961 1962 1963 1964 1965 1966 1967 1968	Doran, Jim 31 Howton, Billy 56 Howton, Billy 49 Clarke, Frank 47 Clarke, Frank 43 Clarke, Frank 65 *Hayes, Bob 46 Hayes, Bob 64 Rentzel, Lance 58 Rentzel, Lance 54 PU Player Sherer, Dave	55 78 70 1,04 83 97 1,00 1,23 99 1,00 N1,00 N1,00 N1,00 N1,00 57	4 5 6 3 3 3 3 3 2 6 9	17.9 14.0 14.4 22.2 19.4 15.0 21.8 19.3 17.2 18.7 . <b>Lo</b> 5 6	75 53 69 66 75 49 82 95 74 65 74 65 74 77	3 4 14 10 5 12 13 8 6 Had Iocked	Rank 21 6 15 18 3 3 13 4 6 3 13 4 6 3 8 NFL Rank 7	
1960 1961 1962 1963 1964 1965 1966 1966 1968 <b>Year</b>	Doran, Jim 31 Howton, Billy 56 Howton, Billy 49 Clarke, Frank 47 Clarke, Frank 43 Clarke, Frank 65 *Hayes, Bob 46 Hayes, Bob 64 Rentzel, Lance 58 Rentzel, Lance 54 <b>PU</b> <b>Player</b> Sherer, Dave *Green, Allen	55 78 70 1,04 83 97 1,00 1,23 99 1,00 N1,00 N1,00 N1,00 N1,00 N1,00 57 61	4 5 3 3 3 3 2 6 9 9 <b>Avg</b> 42.1 36.2	17.9 14.0 14.4 22.2 19.4 15.0 21.8 19.3 17.2 18.7 . Lo 5 6 7 5	75 53 69 66 75 49 82 95 74 65 74 65 81 74 65	3 4 14 10 5 12 13 8 6 <b>Had</b> 1 <b>iocked</b> 1	Rank 21 6 5 18 3 3 4 6 3 8 8 8 8 8 8 8 8 8 8 8 8 8 8 8 8 8 8	
1960 1961 1962 1963 1964 1965 1966 1967 1968 <b>Year</b> 1960	Doran, Jim 31 Howton, Billy	55 78 70 1,04 83 97 1,00 1,23 99 1,00 NTING No. 57 61 57 61 57	4 5 3 3 3 3 3 3 2 2 6 9 9 9 <b>Avg</b> 42.1 36.1 36.1 45.4	17.9 14.0 14.4 22.2 19.4 19.4 19.3 17.2 18.7 17.2 18.7 5 6 7 5 5 6 7 5 5 4 7	75 53 69 66 75 49 82 95 74 65 74 65 74 65 73 2	3 4 6 14 10 5 12 13 8 6 <b>Had</b> 1 0 <b>cked</b> 1	Rank 21 6 55 18 3 3 4 6 3 8 8 8 8 8 8 8 8 8 8 8 8 8 8 8 8 8 8	
1960 1961 1962 1963 1964 1965 1966 1967 1968 <b>Year</b> 1960 1961	Doran, Jim 31 Howton, Billy	55 78 70 1,04 83 97 1,00 1,23 99 1,00 <b>NTING</b> <b>No.</b> 57 61 57 61 57 71	4 5 3 3 3 3 3 2 2 6 9 9 9 <b>Avg</b> 42.1 3 6 45.4 44.2	17.9 14.0 14.4 22.2 19.4 15.0 21.8 19.3 17.2 18.7 . <b>Lo</b> 5 6 7 5 4 7 2 6	75 53 69 66 75 49 82 95 74 65 74 65 7 3 2 4	3 4 6 14 10 5 12 13 8 6 <b>Had</b> 1 0 0 0	Rank 21 6 15 18 3 3 13 4 6 3 13 4 6 3 <b>NFL</b> Rank 7 14 3 7	
1960 1961 1962 1963 1964 1965 1966 1967 1968 <b>Year</b> 1968 <b>Year</b> 1960 1961 1962	Doran, Jim 31 Howton, Billy 56 Howton, Billy 49 Clarke, Frank 47 Clarke, Frank 43 Clarke, Frank 65 *Hayes, Bob 46 Hayes, Bob 46 Hayes, Bob 64 Rentzel, Lance 58 Rentzel, Lance 54 <b>PU</b> <b>Player</b> Sherer, Dave	55 78 70 1,04 83 97 1,00 1,23 99 1,00 <b>NTING</b> <b>No.</b> 57 61 57 61 57 71 62	4 5 6 3 3 3 3 2 6 6 9 9 9 4 2.1 3 6.1 4 5.4 4 5.4 4 5.4 4 0.1 4 0.1	17.9 14.0 14.4 22.2 19.4 15.0 21.8 19.3 17.2 18.7 5 6 7 5 4 7 5 6 7 5 4 7 5 7 6 7 5 4 7 2 6 3 7	75 53 69 66 75 49 82 95 74 65 <b>ng B</b> 7 3 2 4 5	3 4 6 14 10 5 12 13 8 6 <b>Had</b> 1 0 0 1	Rank 21 6 15 18 3 3 13 4 6 3 7 8 NFL Rank 7 14 3 7 15	
1960 1961 1962 1963 1964 1965 1966 1967 1968 <b>Year</b> 1960 1961 1962 1962 1964 1965	Doran, Jim 31 Howton, Billy 56 Howton, Billy 49 Clarke, Frank 47 Clarke, Frank 65 *Hayes, Bob 64 Hayes, Bob 64 Rentzel, Lance 58 Rentzel, Lance 54 PU Player Sherer, Dave *Green, Allen Baker, Sam Baker, Sam *Lothridge, Billy Villanueva, Danny	55 78 70 1,04 83 97 1,00 1,23 99 1,00 <b>NTING</b> <b>No.</b> 57 61 57 61 57 57 61 57 61 57 61 62 62 60	4 5 6 3 3 3 3 3 2 6 9 9 4 2.1 3 6.2 4 5.4 4 5.4 4 1.4 4 1.4	17.9 14.0 14.4 22.2 19.4 15.0 21.8 19.3 17.2 18.7 5 6 7 5 4 7 2 6 3 7 8 5 5	75 53 69 66 75 49 82 95 74 65 74 65 73 7 32 45 88	3 4 6 14 10 5 12 13 8 6 <b>Had</b> 1 0 0 1 0 1 0	Rank 21 6 15 18 3 3 13 4 6 3 <b>NFL</b> Rank 7 14 3 7 5 10	
1960 1961 1962 1963 1964 1965 1966 1965 1968 <b>Year</b> 1968 <b>Year</b> 1960 1961 1962 1963 1964 1965	Doran, Jim 31 Howton, Billy 56 Howton, Billy 49 Clarke, Frank 47 Clarke, Frank 43 Clarke, Frank 65 *Hayes, Bob 64 Hayes, Bob 64 Rentzel, Lance 58 Rentzel, Lance 54 <b>PU</b> <b>Player</b> Sherer, Dave *Green, Allen Baker, Sam Baker, Sam *Lothridge, Billy Villanueva, Danny Villanueva, Danny	55 78 70 1,04 83 97 1,00 1,23 99 1,00 <b>NTING</b> <b>No.</b> 57 57 61 57 57 61 57 57 61 57 61 57 61 57 61 57 61 57 62 62 62	4 5 3 3 3 3 2 6 9 9 4 2.1 36. 45. 44. 41. 39.	17.9 14.0 14.4 22.2 19.4 15.0 21.8 19.3 17.2 18.7 <b>Lo</b> 5 6 7 5 7 7 7 7 7 7 7 7 7 7 7 7 7	75 53 69 66 75 49 82 95 74 65 74 65 74 65 74 65 74 82 74 88	3 4 6 14 10 5 12 13 8 6 <b>Had</b> 1 0 0 1 0 1	Rank 21 6 15 18 3 3 13 4 6 3 <b>NFL</b> Rank 7 14 3 7 15 15 13	
1960 1961 1962 1963 1964 1965 1966 1967 1968 <b>Year</b> 1960 1961 1962 1962 1964 1965	Doran, Jim 31 Howton, Billy 56 Howton, Billy 49 Clarke, Frank 47 Clarke, Frank 65 *Hayes, Bob 64 Hayes, Bob 64 Rentzel, Lance 58 Rentzel, Lance 54 PU Player Sherer, Dave *Green, Allen Baker, Sam Baker, Sam *Lothridge, Billy Villanueva, Danny	55 78 70 1,04 83 97 1,00 1,23 99 1,00 <b>NTING</b> <b>No.</b> 57 61 57 61 57 61 57 61 57 61 62 61 62 61 62 60 65 67	4 5 6 3 3 3 3 3 2 6 9 9 4 2.1 3 6.2 4 5.4 4 5.4 4 1.4 4 1.4	17.9 14.0 14.4 22.2 19.4 15.0 21.8 19.3 17.2 18.7 5 6 7 5 6 7 5 4 7 2 6 3 7 5 4 5 5 4 5 5 4 5 5 5 5 5 5 5 5 5 5 5 5 5 5	75 53 69 66 75 49 82 95 74 65 74 65 73 7 32 45 88	3 4 6 14 10 5 12 13 8 6 <b>Had</b> 1 0 0 1 0 1 0	Rank 21 6 15 18 3 3 13 4 6 3 <b>NFL</b> Rank 7 14 3 7 5 10	

à

SCORING							
Year	Player	TD	PAT	FG	Tot.	Rank	
1960	Cone, Fred	0	21	6	39	<u> </u>	
1961	Clarke, Frank	9	0	0	54	22	
1962	Baker, Sam	0	50	14	92	6	
	Clarke, Frank	14	0	0	84	7	
1963	Baker, Sam	0	38	9	65	14	
	Clarke, Frank	10	0	0	60	15	
1964	*VanRaaphorst, Dick	0	28	14	70	13	
1965	Villanueva, Danny	0	37	16	85	10	
	*Hayes, Bob	13	0	0	78	11	
1966	Villanueva, Danny	0	56	17	107	2	
1967	Hayes, Bob	11	0	0	66	16	
1968	Clark, Mike	0	54	17	105	2	

### **KICKOFF RETURNS**

Year	Player	No.	Yds.	Avg.	Long	TD	Rank
1960	Franckhauser, Tom	26	526	20.2	46	0	19
1961	*Marsh, Amos	26	667	25.7	79	0	13
1962	Marsh, Amos	29	725	25.0	101	1	10
1963	*Stiger, Jim	18	432	24.0	66	0	12
1964	*Renfro, Mel	40	1,017	25.4	65	0	7
1965	Renfro, Mel	21	630	30.0	100	1	4
	*Hayes, Bob	. 17	450	26.5	66	0	7
1966	Renfro, Mel	19	487	25.6	87	1	9
1967	Garrison, Walt	20	366	18.3	36	0	23
1968	Baynham, Craig	23	590	25.7	40	0	7

### FIELD GOALS

NFL Player Year Att. Made Long Avg. Rank .462 Bielski, Dick 9 Baker, Sam 27 .667 .519 .450 \*VanRaaphorst, Dick ..... 29 .483 .593 .586 .391 .586 

		PUNT	RETURNS				NFL
Year	Player	No.	Yds.	Avg.	Long	TD	Rank
1960	Butler, Bill	13	131	10.1	46	0	2
1961	*Marsh, Amos	14	71	5.1	19	ŏ	14
1962	Lockett, J. W.	8	45	5.6	17	ō	14
1963	*Stiger, Jim	14	141	10.1	45	ŏ	
1964	*Renfro, Mel	32	418	13.1	69	ī	3
1965	Renfro, Mel		145	6.0	35	ò	9
1966	Hayes, Bob		106	6.2	18	ŏ	7
1967	Hayes, Bob		276	11.5	69	ĭ	2
1968	Hayes, Bob	15	312	20.8	90	2	ī

NFL

		INTER	CEPTION	5			NFL
Year	Player	No.	Yds.	Avg.	Long	TD	Rank
1960	Bishop, Don	3	13	4.3	13	0	_
	Franckhauser, Tor	n 3	11	3.7	9	Ō	—
1961	Bishop, Don		172	21.5	57	ō	2
1962	Bishop, Don	6	134	22.3	44	ō	9
1963	Green, Cornell .	7	211	30.1	55	Ō	6
1964	*Renfro, Mel		110	15.7	39	ĩ	4
1965	Green, Cornell		49	16.3	43	ó	
	Livingston, Warre	еп З	5	1.7	5	ŏ	
	*Logan, Obert	3	5	1.7	3	ñ	_
1966	Green, Cornell		88	22.0	41	ĩ	_
1967	Green, Cornell	7	52	7.4	28	ò	7
	Renfro, Mel		38	5.4	30	ň	ģ
1968	Howley, Chuck		115	19.2	58	ĭ	1í

# **Dallas Cowboys All-Time Leaders**

RUSHING									
Player	Att.	Yds.	Avg	. Long	TD				
Perkins, Don (1960-1968)	1500	6217	4.1	59	42				
Marsh, Amos (1961-1964)	427	2065	4.8		14				
Reeves, Dan (1965-1968)	421	1640	3.2	67	15				
Bullocks, Amos (1962–1964)	132	537	4.1	17	4				
PAS	SING								
Player Att.	Comp.	Pct.	Yds.	TD	Int.				
Meredith, Don (1960-1968)2308	1170	50.7	17,199	135	111				
LeBaron, Eddie (1960-1963) 692	359	51.9	5.331	45	52				
Morton, Craig (1966-1968) 283	143	50.5	2.137	19	21				
Rhome, Jerry (1965-1968) 75	39	50.2	496	1	3				
RECE	IVING								
Player	No.	Yds.	Avg.	Long	TD				
Clarke, Frank (1960-1967)		5214	18.6	80	50				
Hayes, Bob (1965-1968)		4142	20.4	95	45				
Howton, Billy (1960-1963)	161	2368	14.7	69	17				
Marsh, Amos (1961-1964)	97	1011	10.4	85	4				
sco	RING								
Player	TD	PA	т	FG	Total				
Clarke, Frank (1960-1967)			-	_	306				
Hayes, Bob (1965-1968)		_	_		294				
Perkins, Don (1960-1968)		_	-	_	270				
Villanueva, Danny (1965-1967)	—	134	4	42	260				
Reeves, Dan (1965-1968)		_	_		210				

Ъ

### PUNTING

Player	No.	Avg.	Long	Bik.
Sherer, Dave (1960)	57	42.5	67	1
Widby, Ron (1968)	59	40.9	84	0
Baker, Sam (1962-1963)	128	40.5	72	0
Lothridge, Billy (1964)	62	40.3	75	1
Villanueva, Danny (1965-1967)	192	40.3	58	1
Green, Allen (1961)	61	36.7	53	1

### INTERCEPTIONS

Player	No.	Yds.	Avg.	Long	TD
Green, Cornell (1963-1968)	25	474	19.0	55	2
Bishop, Don (1960-1963)	.22	364	16.8	57	0
Renfro, Mel (1964-1968)	.21	302	14.3	90	2
Gaechter, Mike (1962-1968)	. 18	348	19.3	100	1
Tubbs, Jerry (1960-1966)	15	176	11.7	44	0
Howley, Chuck (1961-1968)	14	211	15.0	58	2

### PUNT RETURNS

Player	No.	Yds.	Avg.	Long	TD
Renfro, Mel (1964-1967)	80	685	8.6	69	1
Hayes, Bob (1965-1968)	68	847	12.5	90	3
Marsh, Amos (1961-1962)	.17	75	4.4	19	0
Gaechter, Mike (1962-1964)	.14	58	4.1	16	0

### **KICKOFF RETURNS**

Player I	ło.	Yds.	Avg.	Long	TD
Renfro, Mei (1964-1967)	85	2246	26.4	100	2
Marsh, Amos (1961-1964)	65	1561	20.4	101	1
Garrison, Walt (1966-1967)	40	811	20.3	36	0
Hayes, Bob (1965-1968)	19	487	26.7	66	0

### FIELD GOALS

Player	Att.	Made	Avg.	Long
Villanueva, Danny (1965-1967)	81	42	.519	41
Baker, Sam (1962-1963)	47	23	.487	53
Clark, Mike (1968)		17	.586	49
Van Raaphorst, Dick (1964)		14	.483	43
Cone, Fred (1960)	13	6	.462	45
Bielski, Dick (1961)	9	6	.667	42

# COWBOYS RECORDS

# **Team Season Records**

	MOST POINTS SCORED			
Cowboys	445 in 1966 — Opponents	402	in	1962
,,	FEWEST POINTS SCORED			
Cowboys		186	in	1968
Cowboys				
1999 - 1997 - 1998 - 1997 - 1997 - 1997 - 1997 - 1997 - 1997 - 1997 - 1997 - 1997 - 1997 - 1997 - 1997 - 1997 -	MOST TOUCHDOWNS SCORED			
Cowboys		52	in	1962
	FEWEST TOUCHDOWNS SCORED			
Cowboys	23* in 1960 — Opponents	29	in	1966
Cowboys		23	in	1968
	MOST FIRST DOWNS			
Cowboys	297 in 1968 — Opponents	274	in	1962
//	FEWEST FIRST DOWNS			
Cowboys	180* in 1960 — Opponents	202	in	1968
	MOST FIRST DOWNS RUSHING			
Cowboys	135 in 1968 — Opponents	122	in	1961
	FEWEST FIRST DOWNS RUSHING			000000000
Cowboys	57* in 1960 — Opponents	61	in	1968
Cowboys				0.007
	MOST FIRST DOWNS PASSING			
Cowboys	143 in 1968 — Opponents	166	in	1962
001120/3	FEWEST FIRST DOWNS PASSING			
Cowboys	105* in 1960 - Opponents	97*	in	1960
Cowboys	108 in 1965 — Opponents			1964
	MOST FIRST DOWNS BY PENALTIES			
Cowboys	24 in 1966 — Opponents	27	in	1967
	FEWEST FIRST DOWNS BY PENALTIES			
Cowboys		12	in	1961
	MOST NET YARDS OFFENSE			
Cowboys	5.145 in 1966 — Opponents	5,325	in	1963
00110093	FEWEST NET YARDS OFFENSE	5,525		1705
Cowboys	3.153* in 1960 — Opponents	3,558	in	1044
	3,704 in 1964	3,550	In	1900
00#00ys	MOST NET YARDS RUSHING			
Cowhows	2,122 in 1966 — Opponents	2,242*	i.,	1040
00#00ys	— Opponents	2,161		
	FEWEST NET YARDS RUSHING	2,101		1701
Cowboys	1,049* in 1960 — Opponents	1 081	i.	1047
Cowboys	1,608 in 1965	1,001		1707
	MOST NET YARDS PASSING			
Cowboys		3,674	in	1062
	FEWEST NET YARDS PASSING	5,074	m	1702
Cowboys	2,013 in 1964 — Opponents	2,130*	:-	1040
Comboys	— Opponents	2,130+		
	- Obhouguis	1,240	In	1904

MOST TOTAL YARDS PASSING	
Cowboys 4,699 in 1967 Opponents	2
FEWEST TOTAL YARDS PASSING	
Combour 2.388* in 1960 - Opponents 2.305* in 1960	)
Cowboys	ł
MOST TIMES TACKLED PASSER	
Cowhovs 60 in 1966 — Opponents 68 in 1964	ł
MOST YARDS LOST ATTEMPTING TO PASS	
Cowboys 503 in 1964 — Opponents 420 in 1964	>
FEWEST YARDS LOST ATTEMPTING TO PASS	
Cowboys 243 in 1962 - Opponents 161 in 1963	\$
MOST FUMBLES Cowboys	-
Cowboys	>
MOST FUMBLES LOST	-
Cowboys 21 in 1961 — Opponents 20 in 1964 & 1961	,
FEWEST FUMBLES	•
Cowboys	ź
Cowboys 21 in 1968 — Opponents 21 in 1968	,
FEWEST FUMBLES LOST Cowboys	h
Cowboys	ź
MOST PASS ATTEMPTSCowboys422 in 1961 — Opponents482 in 1961	,
Cowboys 422 in 1961 — Opponents 482 in 1961	
FEWEST PASS ATTEMPTS	
Cowboys 354* in 1960 — Opponents 326 in 196	1
Cowboys	Ŧ
MOST PASS COMPLETIONS	,
Cowboys 217 in 1968 Opponents 260 in 196	,
FEWEST PASS COMPLETIONS	•
Cowboys         163* in 1960 — Opponents         146* in 1960           Cowboys         168 in 1965 — Opponents         168 in 1965	1
Cowboys	•
MOST PASS INTERCEPTIONS           Cowboys         29 in 1967 — Opponents	<b>`</b>
Cowboys	,
FEWEST PASS INTERCEPTIONS	
Cowboys	>
Cowboys	
MOST PENALTIES	
Cowboys 97 in 1964 — Opponents	t
FEWEST PENALTIES	
Cowboys 47 in 1961 — Opponents 38 in 196	l
MOST YARDS PENALIZED	
Cowboys 952 in 1964 — Opponents	4
FFWFST YARDS PENALIZED	
Cowboys 427 in 1961 — Opponents	1
MOST PUNTS	
Cowboys 78 in 1964 — Opponents	4
FEWEST PUNTS	
Cowboys 57 in 1962 — Opponents	1
*12 Games	

() |

# **Team Single-Game Records**

		MOST POINTS	
Cowboys	59	vs. Detroit (59-13)	September 15, 1968
Cowboys	56		October 9, 1966
Орр.	52	St. Louis (52-20)	December 9, 1962
Combined	i 73	vs. Pittsburgh (52-21)	October 30, 1966
		FEWEST POINTS	····
Cowboys	3		October 24 1945
Opp.	ō	Minnesota (28-0)	October 24, 1705
Combined		vs. Green Bay (3-13)	October 24, 1965
		VOET FIDET DOWNE	October 24, 1705
Cowboys	32	MOST FIRST DOWNS	
Opp.	29	vs. Philadelphia Pittsburgh	October 9, 1966
Орр.	27	Fittsburgh	October 22, 1967
	-	FEWEST FIRST DOWNS	
Cowboys	8	vs. Cleveland vs. Pittsburgh	October 16, 1960
		vs. Pittsburgh	November 12, 1961
		VS. 31. LOUIS	December 10, 1961
•		vs. Green Bay	November 29, 1964
Орр.	5	vs. Green Bay Philadelphia	November 6, 1966
		MOST FIRST DOWNS RUSHIN	G
Cowboys	14	vs. Philadelphia vs. Philadelphia	December 10, 1967
-		vs. Philadelphia	October 22 10/1
Opp.	15	Cleveland Pittsburgh	December 22, 1981
		Pittsburgh	Soptember 3, 1961
		FEWEST FIRST DOWNS RUSHI	September 23, 1962
Cowboys	1	vs. Chicago	
· · · · · · · · · · · · · · · · · · ·	•	vs. St. Louis	November 27, 1960
		vs. St. Louis vs. San Francisco	October 23, 1960
Opp.	0	Philadelphia	November 7, 1965
15-	v	Pittsburgh	October 9, 1966
		MOST FIRST DOMING DAGON	October 30, 1966
Cowboys	23	MOST FIRST DOWNS PASSIN	G
Opp.		vs. San Francisco Chicago	November 10, 1963
Орр.	21	Chicago	November 11, 1962
<b>o</b> 1		FEWEST FIRST DOWNS PASSIN	1G
Cowboys	3	vs. Minnesota vs. Cleveland vs. St. Louis	October 20, 1968
		vs. Cleveland	October 16, 1960
		vs. St. Louis vs. Washington	December 10, 1961
		vs. Washington	September 26, 1965
		vs. St. Louis Philadelphia	December 4, 1966
Opp.	2	Philadelphia	November 6, 1966
	_	MOST FIRST DOWNS BY PENAL	TIFS
Cowboys	5	ve Philadalphia	December 10, 1967
COwboys	5	vs. Philadelphia vs. Detroit Cleveland	December 11, 1960
0	5	Claudand	November 21, 1965
Орр.	5		November 21, 1705
•		MOST NET YARDS TOTAL OFFE	
	652	vs. Philadelphia St. Louis	October 9, 1966
Орр.	527	011 mou.0	
		FEWEST NET YARDS TOTAL OFF	
Cowboys	126	vs. St. Louis	December 10, 1961
Opp.	63	Green Bay	October 24, 1965

à

		MOST NET YARDS RUSHING
Cowboys	241	vs. Washington December 11, 1966
Opp.	289	Philadelphia October 22, 1961
		FEWEST NET YARDS RUSHING
Cowboys	41	vs. San Francisco. November 7, 1965
Opp.	7	Pittsburgh October 30, 1966
••		MOST NET YARDS PASSING
Cowboys	440	vs. Philadelphia October 9, 1966
Орр.	437	Chicago November 18, 1962
••		FEWEST NET YARDS PASSING
Cowboys	<u> </u>	vs. Green Bay October 24, 1965
Орр.	<u> </u>	Green Bay October 24, 1965
		MOST GROSS YARDS PASSING
Cowboys	460	vs. San Francisco November 10, 1963
Орр.	466	Chicago November 18, 1962
		FEWEST GROSS YARDS PASSING
Cowboys	42	vs. Green Bay October 24, 1965
Opp.	61	Green Bay
	M	OST YARDS LOST ATTEMPTING TO PASS
Cowboys	65	vs. New York October 20, 1963
Opp.	77	Pittsburgh
••		MOST TIMES TACKLING PASSER
Cowboys	12	vs Pittsburgh November 22, 1966
Орр.	9	Green Bay
		MOST FUMBLES
Cowboys	6	vs. Washington November 19, 1961
,-		vs New York October 11, 1964
Opp.	7	Washington
••		MOST FUMBLES LOST
Cowboys	5	vs. New Orleans November 3, 1968
Opp.	4	Philadelphia
		St. Louis October 28, 1962
		Washington September 26, 1965
		Washington
		MOST PENALTIES
Cowboys	13	vs. Philadelphia October 13, 1968
		vs. Washington November 28, 1965
Орр.	11	Chicago November I, 1964
		FEWEST PENALTIES
Cowboys	0	vs. St. Louis December 10, 1961
Орр.	0	Pittsburgh October 21, 1962
		Philadelphia December 5, 1965
		MOST YARDS LOST ON PENALTIES
Cowboys	159	vs. Philadelphia October 13, 1968
Орр.	149	Los Angeles November 6, 1960
		MOST PUNTS
Cowboys	10	vs. Pittsburgh November 12, 1961
		vs. Detroit
		vs. Cleveland
Орр.	11	Los Angeles

# Miscellaneous Records

### INDIVIDUAL

- Most Consecutive Passes Completed --- Don Meredith, 10 vs. Philadelphia. Nov. 17, 1963.
- Most Consecutive Passes Without an Interception Don Meredith, 166; (vs. Phila., Dec. 5, 1965, ended vs. St. Louis, Oct. 16, 1966).
- Most Consecutive Games to Rush for TD Dan Reeves, 4 in 1966.
- Most Consecutive Games at Least One Pass Catch Bill Howton. 34 (final game of 1960 season, every game in 1961 and 1962, first five games of 1963 season).
- Most Consecutive Games to Catch TD Passes Frank Clarke, 7 (final game of 1961 season, first six games in '62); Bob Hayes, 7 (final three games of 1965 season, first four games in 1966).
- Most Consecutive Games Kick FG Danny Villanueva, 8 in 1966.
- Most Consecutive Games Intercept Pass Don Bishop, 5 in 1961.
- Most Consecutive PATs Danny Villanueva, 79 (last 23 attempts in 1965. all 56 attempts in 1966).

### TEAM

Most Consecutive Games without losing Fumble - 2 in 1962; 2 in 1964 and 2 in 1966.

- Most Consecutive Games Intercept Pass 28 (every game in '62 and '63).
- Most Consecutive PATs 88 ('65, '66, '67).

PAT record — 21 of 23 in '60 — last 17 straight.

- 29 of 29 in '61- all 29.
  - 50 of 51 in '62 first 33, last 17.
  - 38 of 40 in '63 first 32.
  - 28 of 30 in '64 last 23. 37 of 38 in '65 last 24.

  - 56 of 56 in '66 all 56.
  - 41 of 44 in '67 first 8, last 1.
  - 54 of 54 in '68 all 54.

# **1968 NFL Final Standings**

### FASTERN CONFERENCE

#### CAPITOL DIVISION

### CENTURY DIVISION

w	L	т	Pct.	Pts.	0P	w					
Dallas	2	0	.857	431	186	Cleveland10	4	0	.714	394	273
New York 7	7	0	.500	294	325	St. Louis 9	4	1	.692	325	289
Washington 5	9	0	.357	249	358	New Orleans 4	9	1	.308	246	327
Philadelphia 2	12	0	.143	202	351	Pittsburgh 2	11	1	.154	244	397

### WESTERN CONFERENCE

### COASTAL DIVISION

### CENTRAL DIVISION

à

			Pct.					-	Pct.		
Baltimore13	1	0	.929	402	144	Minnesota 8	6	0	.571	282	242
Los Angeles10	3	1	.769	312	200	Chicago 7	7	0	.500	250	333
San Francisco 7	6	1	.538	303	310	Green Bay 6	7	1	.462	281	227
Atlanta 2	12	0	.143	170 <sup>.</sup>	389	Detroit 4	8	2	.333	207	241

# Individual Season Records

### RUSHING

Most Yards Gained	945 — Don Perkins		1962
Most Carries	222 — Don Perkins		1962
Best Avg. (50 plus carries)	5.6 Amos Marsh	·····	1962
Most Touchdowns	8 — Don Perkins		1966
	Dan Reeves		1966

### PASSING

Most Attempts	344 — Don	Meredith	••••••	1966
Most Completions	177 — Don	Meredith		1966
Most Yards Gained	2,805 — Don	Meredith	<b></b>	1966
Most Touchdowns	24 — Don	Meredith	•••••	1966
Best Percentage				
Most Interceptions				
Best Avg. Gain Per Attempt				
Poorest Percentage				

### RECEIVING

Most Receptions	65 — Frank Clarke	1964
Most Yards Gained	1,232 — Bob Hayes 1	1966
	14 — Frank Clarke I	
Best Avg. Gn. Per Reception	32.2 — Frank Clarke	1960

### SCORING

Most Points	107 — Danny Villanueva	1966
	16 — Dan Reeves	
Most PATs	56 — Danny Villanueva	1966
Most Field Goals	17 Danny Villanueva	1966
	Mike Clark	
Most PAT Attempts	56 — Danny Villanueva	1966
Most FG Attempts	31 — Danny Villanueva	1966

### DEFENSE

Most Unassisted Tackles	97 — Lee Roy Jordan I	968
Most Assisted Tackles	101 — Jerry Tubbs I	960
Most Tackles, Combined	152 — Lee Roy Jordan 1	968
Most Intercepted Passes	8 — Don Bishop 1	961
Most Yds. Ret. Int. Passes	211 — Cornell Green (seven int.) 1	963
Most Kickoff Returns	40 — Mel Renfro 1	964
Most Yds. on Kickoff Returns 1	1,017 Mel Renfro I	964
Most Punt Returns	32 — Mel Renfro I	964
Most Yards Punt Returns	418 — Mel Renfro	964

# Individual Single-Game Records

Cowboys       137       Don Perkins vs. St. Louis			MOST YARDS GAINED RUSHING	
Don Perkins vs. New YorkOct. 11, 1964Opp.232Jimmy Brown, ClevelandSept. 22, 1963MOST CARRIESMOST CARRIESCowboys25Dan Reeves vs. WashingtonSept. 29, 1963Don Perkins vs. New YorkDec. 1, 1963Don Perkins vs. New YorkDec. 17, 1961LONGEST RUN FROM SCRIMMAGECowboys73Amos Bullocks vs. ChicagoNov. 18, 1962Opp.75Ed Sutton, New YorkCowboys48Opp.75Ed Sutton, New YorkDec. 4, 1960MOST PASSES ATTEMPTEDCowboys48Opp.46Bill Wade, ChicagoNov. 10, 1963Opp.46Bill Wade, ChicagoNov. 13, 1966Tarkenton, (43) Wood (3), New YorkDec. 15, 1968MOST YARDS GAINED PASSINGCowboys30Opp.28Bill Wade, ChicagoNov. 18, 1962Kent Nix, PittsburghOct. 21, 1967MOST YARDS GAINED PASSINGCowboys5Eddie LeBaron vs. PittsburghOct. 21, 1962Don Meredith vs. New YorkDec. 16, 1962Don Meredith vs. PhiladelphiaOct. 21, 1962Don Meredith vs. PhiladelphiaOct. 9, 1966Don Meredith vs. PhiladelphiaOct. 21, 1962Don Meredith vs. Phi	Cowboys	137		Oct. 28, 1962
MOST CARRIESCowboys25Dan Reeves vs. WashingtonOct. 8, 1967Don Perkins vs. New YorkDec. 1, 1963Dopp.27Dick James, WashingtonDec. 17, 1961LONGEST RUN FROM SCRIMMAGECowboys73Amos Bullocks vs. ChicagoNov. 18, 1962Opp.75Ed Sutton, New YorkDec. 4, 1960MOST PASSES ATTEMPTEDCowboys48Don Meredith vs. San FranciscoNov. 10, 1963Opp.46Bill Wade, ChicagoNov. 18, 1962Sonny Jurgensen, WashingtonNov. 13, 1966Tarkenton, (43) Wood (3), New YorkDec. 15, 1968MOST PASSES COMPLETEDMOST PASSES COMPLETEDCowboys30Don Meredith vs. San FranciscoNov. 10, 1963Opp.28Bill Wade, ChicagoNov. 18, 1962Kent Nix, PittsburghOct. 22, 1967MOST YARDS GAINED PASSINGCowboys460Don Meredith vs. San FranciscoNov. 10, 1963Opp.466Bill Wade, ChicagoNov. 18, 1962MOST TOUCHDOWN PASSESCowboys5Eddie LeBaron vs. PittsburghOct. 21, 1962Don Meredith vs. New YorkDec. 16, 1962Don Meredith vs. PhiladelphiaSept. 29, 1968Opp.6Y. A. Tittle, New YorkDec. 16, 1962Don Meredith vs. PhiladelphiaSept. 29, 1968Opp.6Y. A. Tittle, New YorkDec. 16, 1962Don Meredith vs. PhiladelphiaSept. 29, 1968Opp.6Y. A. Tittle, New YorkDec. 1			Don Perkins vs. New York	Oct. 11, 1964
Cowboys       25       Dan Reeves vs. Washington       Oct. 8, 1967         Don Perkins vs. Washington       Sept. 29, 1963         Don Perkins vs. New York       Dec. 17, 1961         LONGEST RUN FROM SCRIMMAGE         Cowboys       73         Amos Bullocks vs. Chicago       Nov. 18, 1962         Opp.       75       Ed Sutton, New York         Dec.       4, 1960         MOST PASSES ATTEMPTED         Cowboys       48         Opp.       45         Bill Wade, Chicago       Nov. 18, 1962         Sonny Jurgensen, Washington       Nov. 18, 1962         Cowboys       30       Don Meredith vs. San Francisco       Nov. 10, 1963         Opp.       28       Bill Wade, Chicago       Nov. 18, 1962         Cowboys       460       Don Meredith vs. San Francisco       Nov. 10, 1963         Opp.       28       Bill Wade, Chicago       Nov. 18, 1962         Cowboys       460       Don Meredith vs. San Francisco       Nov. 10, 1963         Opp.       466       Bill Wade, Chicago       Nov.	Орр.	232	Jimmy Brown, Cleveland	
DonPerkins vs.WashingtonSept. 29, 1963Opp.27Dick James, WashingtonDec. 1, 1963Dick James, WashingtonDec. 17, 1961LONGEST RUN FROM SCRIMMAGECowboys73Amos Bullocks vs. ChicagoNov. 18, 1962Opp.75Ed Sutton, New YorkDec. 4, 1960MOST PASSES ATTEMPTEDMost PASSES ATTEMPTEDCowboys48Don Meredith vs. San FranciscoNov. 10, 1963Opp.46Bill Wade, ChicagoNov. 18, 1962Sonny Jurgensen, WashingtonNov. 13, 1966Tarkenton, (43) Wood (3), New YorkDec. 15, 1968MOST PASSES COMPLETEDNov. 10, 1963Opp.28Bill Wade, ChicagoNov. 10, 1963Opp.28Bill Wade, ChicagoNov. 10, 1963Opp.466Bon Meredith vs. San FranciscoNov. 10, 1963Opp.466Bill Wade, ChicagoNov. 18, 1962MOST TARDS GAINED PASSINGNov. 18, 1962Cowboys5Eddie LeBaron vs. PittsburghOct. 21, 1962Don Meredith vs. New YorkSept. 18, 1966Don Meredith vs. New YorkSept. 18, 1966Don Meredith vs. PhiladelphiaOct. 9, 1966Don Meredith vs. PhiladelphiaOct. 21, 1962LONGEST COMPLETIONNov. 13, 1966Opp.6Y. A. Tittle, New YorkDec. 16, 1962LONGEST COMPLETIONNov. 13, 1966Opp.86Charlie Johnson to Sonny Randle, St. LouisOct. 28, 1960MOST PASSES HAD INTERCEPTEDSept. 30, 1960<			MOST CARRIES	
Don Perkins vs. New YorkDec. 1, 1963Opp.27Dick James, WashingtonDec. 17, 1961LONGEST RUN FROM SCRIMMAGEDec. 17, 1961Cowboys73Amos Bullocks vs. ChicagoNov. 18, 1962Opp.75Ed Sutton, New YorkDec. 4, 1960MOST PASSES ATTEMPTEDMov. 10, 1963Cowboys48Don Meredith vs. San FranciscoNov. 10, 1963Opp.46Bill Wade, ChicagoNov. 13, 1966Tarkenton, (43)Wood (3), New YorkDec. 15, 1968Cowboys30Don Meredith vs. San FranciscoNov. 10, 1963Opp.28Bill Wade, ChicagoNov. 18, 1962Cowboys30Don Meredith vs. San FranciscoNov. 10, 1963Opp.28Bill Wade, ChicagoNov. 18, 1962Cowboys460Don Meredith vs. San FranciscoNov. 10, 1963Opp.466Bill Wade, ChicagoNov. 18, 1962Cowboys5Eddie LeBaron vs. PittsburghOct. 21, 1962Don Meredith vs. New YorkSept. 18, 1966Don Meredith vs. New YorkSept. 18, 1966Don Meredith vs. PhiladelphiaOct. 21, 1962Don Meredith vs. PhiladelphiaSept. 29, 1968Opp.6Y. A. Tittle, New YorkDec. 16, 1962Don Meredith vs. Sonny Randle, St. LouisOct. 28, 1962Opp.86Charlie Johnson to Sonny Randle, St. LouisOct. 28, 1962Opp.86Charlie Johnson to Sonny Randle, St. LouisNov. 13, 1966Opp.86Ch	Cowboys	25		
Opp.       27       Dick James, Washington       Dec. 17, 1961         LONGEST RUN FROM SCRIMMAGE         Cowboys       73       Amos Bullocks vs. Chicago       Nov. 18, 1962         Opp.       75       Ed Sutton, New York       Dec. 4, 1960         MOST PASSES ATTEMPTED       Don. Meredith vs. San Francisco       Nov. 10, 1963         Opp.       46       Bill Wade, Chicago       Nov. 10, 1963         Sonny Jurgensen, Washington       Nov. 13, 1966       Tarkenton, (43) Wood (3), New York       Dec. 15, 1968         MOST PASSES COMPLETED       Cowboys       30       Don Meredith vs. San Francisco       Nov. 10, 1963         Opp.       28       Bill Wade, Chicago       Nov. 10, 1963       MOST YARDS GAINED PASSING         Cowboys       460       Don Meredith vs. San Francisco       Nov. 10, 1963         Opp.       466       Bill Wade, Chicago       Nov. 10, 1963         Opp.       466       Don Meredith vs. San Francisco       Nov. 10, 1963         Opp.       466       Don Meredith vs. San Francisco       Nov. 10, 1963         Opp.       466       Don Meredith vs. Sen Francisco       Nov. 10, 1963         Opp.       460       Don Meredith vs. Sen Francisco       Nov. 10, 1963         Opp.       460       <			Don Perkins vs. Washington	Sept. 29, 1963
LONGEST RUN FROM SCRIMMAGECowboys73Amos Bullocks vs. ChicagoNov. 18, 1962Opp.75Ed Sutton, New YorkDec. 4, 1960MOST PASSES ATTEMPTEDMost PASSES ATTEMPTEDCowboys48Don Meredith vs. San FranciscoNov. 10, 1963Opp.46Bill Wade, ChicagoNov. 18, 1962Sonny Jurgensen, WashingtonNov. 13, 1966Tarkenton, (43) Wood (3), New YorkDec. 15, 1968MOST PASSES COMPLETEDNov. 18, 1962Cowboys30Don Meredith vs. San FranciscoNov. 10, 1963Opp.28Don Meredith vs. San FranciscoNov. 10, 1963Opp.28Don Meredith vs. San FranciscoNov. 10, 1963Opp.466Don Meredith vs. San FranciscoNov. 10, 1963Opp.466Don Meredith vs. San FranciscoNov. 10, 1963Opp.466Don Meredith vs. San FranciscoNov. 18, 1962MOST TOUCHDOWN PASSESMOST TOUCHDOWN PASSESCowboys5Eddie LeBaron vs. PittsburghOct. 21, 1962Don Meredith vs. New YorkDec. 16, 1962Don Meredith vs. PhiladelphiaOct. 9, 1968Opp.6Y. A. Tittle, New YorkDec. 16, 1962Cowboys95Don Meredith to Bob Hayes vs. WashingtonNov. 13, 1966Opp.86Charlie Johnson to Sonny Randle, St. LouisOct. 28, 1962(Dallas holds National Football League record for shortest touchdown pass, two inches, Eddie LeBaron vs. PhiladelphiaSept. 30, 1960MOST PASSES HAD	•		Don Perkins vs. New York	
Cowboys73 75Amos Bullocks vs. Chicago Ed Sutton, New York MOST PASSES ATTEMPTEDNov. 18, 1962 Dec. 4, 1960Cowboys48 Bon Meredith vs. San Francisco Sonny Jurgensen, Washington Tarkenton, (43) Wood (3), New York MOST PASSES COMPLETEDNov. 13, 1966 Tarkenton, (43) Wood (3), New York Dec. 15, 1968 MOST PASSES COMPLETEDCowboys30 Don Meredith vs. San Francisco Nov. 18, 1962 Kent Nix, Pittsburgh Don Meredith vs. San Francisco MOST YARDS GAINED PASSINGCowboys460 Don Meredith vs. San Francisco MOST YARDS GAINED PASSINGCowboys460 Bill Wade, Chicago MOST TOUCHDOWN PASSESCowboys5Eddie LeBaron vs. Pittsburgh Don Meredith vs. Philadelphia Don Meredith vs. Philadelphia Oct. 21, 1962Cowboys5Eddie LeBaron vs. Philadelphia Don Meredith vs. Philadelphia Don Meredith vs. Philadelphia Sept. 29, 1968Opp.6Y. A. Tittle, New York LongEST COMPLETIONCowboys95Don Meredith to Bob Hayes vs. Washington Not. 13, 1966Opp.86Charlie Johnson to Sonny Randle, St. LouisCowboys5Eddie LeBaron vs. Philadelphia Sept. 29, 1960)MOST PASSES HAD INTERCEPTEDCowboys5Eddie LeBaron vs. Philadelphia Eddie LeBaron vs. Philadelphia Eddie LeBaron vs. Philadelphia Sept. 29, 1960)MOST PASSES HAD INTERCEPTEDCowboys5Eddie LeBaron vs. Philadelphia Eddie LeBaron vs. Philadelphia Sept. 29, 1968Opp.5King Hill, Philadelphia Eddie LeBaron vs	Opp.	27		Dec. 17, 1961
Opp.75Ed Sutton, New YorkDec.4, 1960MOST PASSES ATTEMPTEDNov. 10, 1963Opp.48Don Meredith vs. San FranciscoNov. 10, 1963Opp.46Bill Wade, ChicagoNov. 13, 1966Tarkenton, (43) Wood (3), New YorkDec.15, 1968MOST PASSES COMPLETEDNov. 10, 1963Cowboys30Don Meredith vs. San FranciscoNov. 10, 1963Opp.28Bill Wade, ChicagoNov. 10, 1963Opp.28Bill Wade, ChicagoNov. 10, 1963Opp.28Bill Wade, ChicagoNov. 10, 1963Opp.460Don Meredith vs. San FranciscoNov. 10, 1963Opp.460Bon Meredith vs. San FranciscoNov. 10, 1963Opp.466Bill Wade, ChicagoNov. 10, 1963Opp.466Bill Wade, ChicagoNov. 118, 1962MOST TOUCHDOWN PASSESMost TOUCHDOWN PASSESCowboys5Eddie LeBaron vs. PittsburghOct. 21, 1962Don Meredith vs. PhiladelphiaOct. 9, 1966Don Meredith to Bob Hayes vs. WashingtonNov. 13, 1966Opp.6Y. A. Tittle, New YorkDec. 16, 1962LONGEST COMPLETIONCotheres, Eddie LeBaron to Sonny Randle, St. LouisOct. 28, 1962(Dallas holds National Football League record for shortest touchdown pass, two inches, Eddie LeBaron vs. PhiladelphiaSept. 30, 1960Eddie LeBaron vs. PhiladelphiaSept. 29, 1968MOST PASSES HAD INTERCEPTEDCowboys5Eddie LeBaron vs. Philadelphia		_		
MOST PASSES ATTEMPTEDCowboys48Don Meredith vs. San FranciscoNov. 10, 1963Opp.46Bill Wade, ChicagoNov. 18, 1962Sonny Jurgensen, WashingtonNov. 13, 1966Tarkenton, (43) Wood (3), New YorkDec. 15, 1968MOST PASSES COMPLETEDDon Meredith vs. San FranciscoNov. 10, 1963Opp.28Bill Wade, ChicagoNov. 18, 1962Kent Nix, PittsburghOct. 22, 1967MOST YARDS GAINED PASSINGCowboys460Don Meredith vs. San FranciscoNov. 10, 1963Opp.466Bill Wade, ChicagoNov. 10, 1963Opp.466Bill Wade, ChicagoNov. 10, 1963Opp.466Bill Wade, ChicagoNov. 18, 1962MOST TOUCHDOWN PASSESMost TOUCHDOWN PASSESCowboys5Eddie LeBaron vs. PittsburghOct. 21, 1962Don Meredith vs. New YorkSept. 18, 1966Don Meredith vs. PhiladelphiaSept. 29, 1968Opp.6Y. A. Tittle, New YorkDec. 16, 1962LONGEST COMPLETIONOct. 28, 1962Cowboys95Don Meredith to Bob Hayes vs. WashingtonNov. 13, 1966Opp.86Charlie Johnson to Sonny Randle, St. LouisOct. 28, 1962(Dallas holds National Football League record for shortest touchdown pass, two inches, Eddie LeBaron vs. PhiladelphiaSept. 30, 1960Eddie LeBaron vs. PhiladelphiaSept. 29, 1968Opp.5Eddie LeBaron vs. PhiladelphiaSept. 29, 1968Opp.5Eddie LeBaron	- /			
Cowboys Opp.48 46Don Meredith vs. San Francisco Bill Wade, Chicago Sonny Jurgensen, Washington Tarkenton, (43) Wood (3), New York Dec. 15, 1968 MOST PASSES COMPLETEDCowboys Opp.30 28Don Meredith vs. San Francisco Bill Wade, Chicago Kent Nix, Pittsburgh MOST YARDS GAINED PASSINGCowboys Opp.460 28Don Meredith vs. San Francisco MOST YARDS GAINED PASSINGCowboys Opp.460 460 Bill Wade, Chicago Most TARDS GAINED PASSINGCowboys Opp.466 460 Bill Wade, Chicago Don Meredith vs. San Francisco MOST TOUCHDOWN PASSESCowboys Cowboys5Eddie LeBaron vs. Pittsburgh Don Meredith vs. New York Don Meredith vs. Philadelphia Oct. 21, 1962 Don Meredith vs. Philadelphia Oct. 9, 1966 Don Meredith vs. Philadelphia Sept. 29, 1968Cowboys Opp.5Don Meredith to Bob Hayes vs. Washington Nov. 13, 1966Cowboys Opp.86Charlie Johnson to Sonny Randle, St. Louis MOST PASSES HAD INTERCEPTEDCowboys Opp.5Eddie LeBaron vs. Philadelphia Sept. 29, 1968Opp.86Charlie Johnson to Sonny Randle, St. Louis MOST PASSES HAD INTERCEPTEDCowboys Opp.5Eddie LeBaron vs. Philadelphia Sept. 29, 1968MOST PASSES HAD INTERCEPTED Cowboys5Eddie LeBaron vs. St. Louis Nov. 5, 1961Opp.5King Hill, Philadelphia Eddie LeBaron vs. St. Louis Nov. 5, 1961Opp.5Eddie LeBaron vs. St. Louis Nov. 5, 1961Opp.5King Hill, Philadelphia Eddie LeBaron vs. St. Louis Nov. 5, 1961<	Орр.	75	Ed Sutton, New York	Dec. 4, 1960
Opp.46Bill Wade, Chicago Sonny Jurgensen, Washington Tarkenton, (43) Wood (3), New York Dec. 15, 1968 MOST PASSES COMPLETEDCowboys30Don Meredith vs. San Francisco Most PARDS GAINED PASSINGNov. 18, 1962 Nov. 18, 1962 Nov. 18, 1962 Most YARDS GAINED PASSINGCowboys460Don Meredith vs. San Francisco Most TARDS GAINED PASSINGNov. 10, 1963 Opp.Cowboys460Don Meredith vs. San Francisco Most TOUCHDOWN PASSESNov. 10, 1963 Opp.Cowboys5Eddie LeBaron vs. Pittsburgh Don Meredith vs. New York Don Meredith vs. New York Sept. 18, 1966 Don Meredith vs. Philadelphia Oct. 21, 1962Cowboys5Eddie LeBaron vs. Pittsburgh Don Meredith vs. Philadelphia Sept. 29, 1968Opp.6Y. A. Tittle, New York V. Mashington vs. Washington Nov. 13, 1966Cowboys95Don Meredith to Bob Hayes vs. Washington Nov. 13, 1966Opp.86Charlie Johnson to Sonny Randle, St. Louis MOST PASSES HAD INTERCEPTEDCowboys5Eddie LeBaron vs. Philadelphia Sept. 29, 1968MOST PASSES HAD INTERCEPTED Cowboys5Eddie LeBaron vs. Philadelphia Sept. 30, 1960 Eddie LeBaron vs. St. Louis MOST PASSES HAD INTERCEPTEDCowboys5Eddie LeBaron vs. St. Louis MOST PASSE HAD INTERCEPTEDCowboys5Eddie LeBaron vs. St. Louis MOST PASS RECEPTIONSCowboys13Lance Rentzel vs. Washington Nov. 19, 1967 11Bill Howton vs. Philadelphia AdelphiaSept. 29, 1968				
Sonny Jurgensen, WashingtonNov. 13, 1966 Tarkenton, (43) Wood (3), New YorkDec. 15, 1968MOST PASSES COMPLETEDCowboys30Don Meredith vs. San FranciscoNov. 10, 1963Opp.28Bill Wade, ChicagoNov. 18, 1962Kent Nix, PittsburghOct. 22, 1967MOST YARDS GAINED PASSINGCowboys460Don Meredith vs. San FranciscoNov. 10, 1963Opp.466Bill Wade, ChicagoNov. 18, 1962MOST TOUCHDOWN PASSESCowboys5Eddie LeBaron vs. PittsburghOct. 21, 1962Don Meredith vs. New YorkSept. 18, 1966Don Meredith vs. PhiladelphiaOct. 9, 1968Don Meredith vs. PhiladelphiaSept. 29, 1968Opp.6Y. A. Tittle, New YorkDec. 16, 1962LONGEST COMPLETIONCowboys95Don Meredith to Bob Hayes vs. WashingtonNov. 13, 1966Opp.86Charlie Johnson to Sonny Randle, St. LouisOct. 28, 1962(Dallas holds National Football League record for shortest touchdown pass, two inches, Eddie LeBaron vs. PhiladelphiaSept. 30, 1960MOST PASSES HAD INTERCEPTEDMOST PASSES HAD INTERCEPTEDCowboys5Eddie LeBaron vs. Philadelphia Eddie LeBaron vs. St. LouisNov. 5, 1961Opp.5King Hill, Philadelphia Eddie LeBaron vs. Philadelphia Eddie LeBaron vs. PhiladelphiaSept. 29, 1968Opp.5King Hill, Philadelphia Eddie LeBaron vs. Philadelphia Eddie LeBaron vs. PhiladelphiaNov. 19, 1967Opp.5King Hill, Phil	- '		Don Meredith vs. San Francisco	Nov. 10, 1963
Tarkenton, (43) Wood (3), New York. Dec. 15, 1968MOST PASSES COMPLETEDCowboys30Don Meredith vs. San FranciscoNov. 10, 1963Opp.28Bill Wade, ChicagoNov. 18, 1962MOST YARDS GAINED PASSINGCowboys 460Don Meredith vs. San FranciscoNov. 10, 1963Opp.466Bill Wade, ChicagoNov. 10, 1963MOST YARDS GAINED PASSINGCowboys 460Don Meredith vs. San FranciscoNov. 10, 1963Opp.466Bill Wade, ChicagoNov. 18, 1962MOST TOUCHDOWN PASSESCowboys 5Eddie LeBaron vs. PittsburghOct. 21, 1962Don Meredith vs. New YorkSept. 18, 1966Don Meredith vs. PhiladelphiaOct. 9, 1966Don Meredith vs. PhiladelphiaSept. 29, 1968Opp.6Y. A. Tittle, New YorkDec. 16, 1962LONGEST COMPLETIONCowboys 95Don Meredith to Bob Hayes vs. WashingtonNov. 13, 1966Opp.86Charlie Johnson to Sonny Randle, St. LouisOct. 28, 1962(Dallas holds National Football League record for shortest touchdown pass, two inches, Eddie LeBaron to Dick Bielski, vs. Washington, October 9, 1960)MOST PASSES HAD INTERCEPTEDCowboys 5Eddie LeBaron vs. Philadelphia Eddie LeBaron vs. St. LouisNov. 5, 1961Opp.5King Hill, Philadelphia Eddie LeBaron vs. St. LouisNov. 5,	Орр.	46	Bill Wade, Chicago	Nov. 18, 1962
MOST PASSES COMPLETEDCowboys30Don Meredith vs. San FranciscoNov. 10, 1963Opp.28Bill Wade, ChicagoNov. 18, 1962Kent Nix, PittsburghOct. 22, 1967MOST YARDS GAINED PASSINGCowboys460Don Meredith vs. San FranciscoNov. 10, 1963Opp.466Bill Wade, ChicagoNov. 10, 1963Opp.466Bill Wade, ChicagoNov. 18, 1962MOST TOUCHDOWN PASSESMOST TOUCHDOWN PASSESCowboys5Eddie LeBaron vs. PittsburghOct. 21, 1962Don Meredith vs. New YorkSept. 18, 1966Don Meredith vs. PhiladelphiaOct. 9, 1966Don Meredith vs. PhiladelphiaSept. 29, 1968Opp.6Y. A. Tittle, New YorkDec. 16, 1962LONGEST COMPLETIONCowboys95Don Meredith to Bob Hayes vs. WashingtonNov. 13, 1966Opp.86Charlie Johnson to Sonny Randle, St. LouisOct. 28, 1962(Dallas holds National Football League record for shortest touchdown pass, two inches, Eddie LeBaron to Dick Bielski, vs. Washington, October 9, 1960)MOST PASSES HAD INTERCEPTEDCowboys5Eddie LeBaron vs. St. LouisNov. 5, 1961Opp.5King Hill, Philadelphia Eddie LeBaron vs. St. LouisNov. 5, 1961Opp.5King Hill, Philadelphia Eddie LeBaron vs. St. LouisNov. 19, 1967MOST PASS RECEPTIONSMOST PASS RECEPTIONSNov. 19, 1967Cowboys13Lance Rentzel vs. Washington Bill Howton vs. Philadelphia			Sonny Jurgensen, Washington	Nov. 13, 1966
Cowboys Opp.30 28Don Meredith vs. San Francisco Nov. 10, 1963 Bill Wade, Chicago Kent Nix, Pittsburgh MOST YARDS GAINED PASSINGNov. 18, 1962 Voct. 22, 1967Cowboys Opp.460 466Don Meredith vs. San Francisco Bill Wade, Chicago MOST TOUCHDOWN PASSESNov. 10, 1963 Nov. 18, 1962 MOST TOUCHDOWN PASSESCowboys Cowboys5Eddie LeBaron vs. Pittsburgh Don Meredith vs. New York Don Meredith vs. New York Don Meredith vs. Philadelphia Oct. 21, 1962 Don Meredith vs. Philadelphia Opp.Oct. 21, 1962 Oct. 21, 1966 Don Meredith vs. Philadelphia Sept. 18, 1966 Don Meredith vs. Philadelphia Sept. 29, 1968Opp. Cowboys95Don Meredith to Bob Hayes vs. Washington St. Louis St. Louis MOST PASSES HAD INTERCEPTEDNov. 13, 1966 Opp.Cowboys two inches, Eddie LeBaron to Dick Bielski, vs. Washington, October 9, 1960) Eddie LeBaron vs. Philadelphia Eddie LeBaron vs. St. Louis MOST PASSES HAD INTERCEPTEDCowboys5Eddie LeBaron vs. St. Louis MOST PASSE RECEPTIONSCowboys13Lance Rentzel vs. Washington MOST PASS RECEPTIONSCowboys13Lance Rentzel vs. Washington MOST PASS RECEPTIONS			Tarkenton, (43) Wood (3), New York	Dec. 15, 1968
Opp.28Bill Wade, Chicago Kent Nix, PittsburghNov. 18, 1962 Oct. 22, 1967MOST YARDS GAINED PASSINGOct. 22, 1967Cowboys460Don Meredith vs. San Francisco Bill Wade, ChicagoNov. 10, 1963 Nov. 18, 1962Cowboys466Bill Wade, Chicago Bill Wade, ChicagoNov. 18, 1962 Nov. 18, 1962Cowboys5Eddie LeBaron vs. Pittsburgh Don Meredith vs. New York Don Meredith vs. New York Don Meredith vs. Philadelphia Opp.Oct. 21, 1962 Opt. 18, 1966 Don Meredith vs. Philadelphia Sept. 18, 1966 Don Meredith vs. Philadelphia Sept. 29, 1968Opp.6Y. A. Tittle, New York vs. WashingtonDec. 16, 1962 Nov. 13, 1966Opp.86Charlie Johnson to Sonny Randle, St. Louis two inches, Eddie LeBaron to Dick Bielski, vs. Washington, October 9, 1960) Eddie LeBaron vs. Philadelphia Eddie LeBaron vs. St. Louis MOST PASSES HAD INTERCEPTEDCowboys5Eddie LeBaron vs. St. Louis MOST PASSES HAD INTERCEPTEDCowboys5Eddie LeBaron vs. Philadelphia Eddie LeBaron vs. St. Louis MOST PASSES HAD INTERCEPTEDCowboys5Eddie LeBaron vs. Philadelphia Eddie LeBaron vs. St. Louis MOST PASSES HAD INTERCEPTEDCowboys5Eddie LeBaron vs. Philadelphia Eddie LeBaron vs. Philadelphia Sept. 29, 1968MOST PASS RECEPTIONSNov. 19, 1967 Nov. 13Cowboys13Lance Rentzel vs. Washington Bill Howton vs. Philadelphia Nov. 26, 1961				
Kent Nix, PittsburghOct. 22, 1967MOST YARDS GAINED PASSINGCowboys460Opp.466Bill Wade, ChicagoNov. 10, 1963Bill Wade, ChicagoNov. 18, 1962MOST TOUCHDOWN PASSESCowboys5Eddie LeBaron vs. PittsburghOct. 21, 1962Don Meredith vs. New YorkSept. 18, 1966Don Meredith vs. PhiladelphiaOct. 9, 1966Don Meredith vs. PhiladelphiaSept. 29, 1968Opp.6Y. A. Tittle, New YorkDon Meredith to Bob Hayesvs. WashingtonNov. 13, 1966Opp.Opp.86Charlie Johnson to Sonny Randle, St. LouisCowboys5Eddie LeBaron vs. PhiladelphiaOpp.86Charlie Johnson to Sonny Randle, St. LouisCowboys5Eddie LeBaron vs. PhiladelphiaCowboys5Eddie LeBaron vs. PhiladelphiaCowboys5Eddie LeBaron vs. PhiladelphiaCowboys5Eddie LeBaron vs. St. LouisOpp.5King Hill, PhiladelphiaCowboys5Eddie LeBaron vs. St. LouisOpp.5King Hill, PhiladelphiaSept. 29, 1968MOST PASS RECEPTIONSCowboys13Lance Rentzel vs. WashingtonNov. 19, 196711Bill Howton vs. PhiladelphiaNov. 19, 1967			Don Meredith vs. San Francisco	Nov. 10, 1963
MOST YARDS GAINED PASSINGCowboys460Opp.466Bill Wade, ChicagoNov. 10, 1963Bill Wade, ChicagoNov. 18, 1962MOST TOUCHDOWN PASSESCowboys5Eddie LeBaron vs. PittsburghOct. 21, 1962Don Meredith vs. New YorkSept. 18, 1966Don Meredith vs. PhiladelphiaOct. 9, 1966Don Meredith vs. PhiladelphiaSept. 29, 1968Opp.6Y. A. Tittle, New YorkCowboys95Don Meredith to Bob Hayes vs. WashingtonNov. 13, 1966Nov. 13, 1966Opp.86Charlie Johnson to Sonny Randle, St. LouisCowboys5Eddie LeBaron vs. PhiladelphiaCowboys5Eddie LeBaron to Dick Bielski, vs. Washington, October 9, 1960)MOST PASSES HAD INTERCEPTEDNov. 5, 1961Opp.5Eddie LeBaron vs. St. LouisNopp.5King Hill, PhiladelphiaCowboys5Eddie LeBaron vs. St. LouisNost PASSES HAD INTERCEPTEDNov. 5, 1961Opp.5King Hill, PhiladelphiaSept. 29, 1968MOST PASSE HAD INTERCEPTEDCowboys13Lance Rentzel vs. WashingtonNov. 19, 196711Bill Howton vs. PhiladelphiaNov. 191961Nov. 26, 1961	Орр.	28		
Cowboys460 Opp.Don Meredith vs. San Francisco Bill Wade, Chicago MOST TOUCHDOWN PASSESNov. 10, 1963 Nov. 18, 1962Cowboys5Eddie LeBaron vs. Pittsburgh Don Meredith vs. New York Don Meredith vs. Philadelphia Don Meredith vs. Philadelphia Oct. 9, 1966 Don Meredith vs. Philadelphia Opp.Oct. 21, 1962 Oct. 21, 1962 Oct. 21, 1966 Don Meredith vs. Philadelphia Don Meredith vs. Philadelphia Opp.Cowboys95Don Meredith vs. Philadelphia Don Meredith to Bob Hayes vs. Washington St. LouisNov. 13, 1966 Oct. 28, 1962Cowboys95Don Meredith to Bob Hayes vs. Washington two inches, Eddie LeBaron to Dick Bielski, vs. Washington, October 9, 1960) MOST PASSES HAD INTERCEPTEDNov. 5, 1961 Opp.Cowboys5Eddie LeBaron vs. Philadelphia Eddie LeBaron vs. St. Louis MOST PASSES HAD INTERCEPTEDSept. 30, 1960 Eddie LeBaron vs. St. Louis MOST PASSES HAD INTERCEPTEDCowboys13Lance Rentzel vs. Washington MOST PASS RECEPTIONSNov. 19, 1967 Nov. 19, 1967			-	Oct. 22, 1967
Opp.       466       Bill Wade, Chicago       Nov. 18, 1962         MOST TOUCHDOWN PASSES       MOST TOUCHDOWN PASSES         Cowboys       5       Eddie LeBaron vs. Piłtsburgh       Oct. 21, 1962         Don Meredith vs. New York       Sept. 18, 1966         Don Meredith vs. Philadelphia       Oct. 9, 1968         Opp.       6       Y. A. Tittle, New York       Dec. 16, 1962         LONGEST COMPLETION       Don. 13, 1966         Opp.       86       Charlie Johnson to Sonny Randle,         St. Louis       Oct. 28, 1962         (Dallas holds National Football League record for shortest touchdown pass,         two inches, Eddie LeBaron to Dick Bielski, vs. Washington, October 9, 1960)         MOST PASSES HAD INTERCEPTED         Cowboys       5         Eddie LeBaron vs. St. Louis       Nov. 5, 1961         Opp.       5         King Hill, Philadelphia       Sept. 29, 1968         MOST PASSES HAD INTERCEPTED         Cowboys       5         Eddie LeBaron vs. St. Louis       Nov. 5, 1961         Opp.       5         King Hill, Philadelphia       Sept. 29, 1968         MOST PASS RECEPTIONS       Sept. 29, 1967         I       Bill Howton vs, Philadelphia       Nov. 19, 1967			MOST YARDS GAINED PASSING	
MOST TOUCHDOWN PASSESCowboys5Eddie LeBaron vs. Pittsburgh Don Meredith vs. New York Don Meredith vs. Philadelphia Oct. 9, 1966 Don Meredith vs. Philadelphia Opp.Oct. 9, 1966 Oct. 9, 1966 Don Meredith vs. Philadelphia Opp. 6Opp.6Y. A. Tittle, New York LONGEST COMPLETION Don Meredith to Bob Hayes vs. WashingtonDec. 16, 1962Cowboys95Don Meredith to Bob Hayes vs. WashingtonNov. 13, 1966Opp.86Charlie Johnson to Sonny Randle, St. LouisOct. 28, 1962(Dallas holds National Football League record for shortest touchdown pass, two inches, Eddie LeBaron to Dick Bielski, vs. Washington, October 9, 1960)MOST PASSES HAD INTERCEPTEDCowboys5Eddie LeBaron vs. Philadelphia Eddie LeBaron vs. St. LouisNov. 5, 1961Opp.5King Hill, Philadelphia Eddie LeBaron vs. St. Louis MOST PASS RECEPTIONSSept. 29, 1968 Nov. 5, 1961Cowboys13Lance Rentzel vs. Washington Bill Howton vs. Philadelphia Bill Howton vs. Philadelphia Lance Rentzel vs. WashingtonNov. 19, 1967 Nov. 26, 1961			Don Meredith vs. San Francisco	Nov. 10, 1963
Cowboys       5       Eddie LeBaron vs. Pittsburgh       Oct. 21, 1962         Don Meredith vs. New York       Sept. 18, 1966         Don Meredith vs. Philadelphia       Oct. 9, 1966         Don Meredith vs. Philadelphia       Oct. 9, 1966         Don Meredith vs. Philadelphia       Sept. 29, 1968         Opp.       6       Y. A. Tittle, New York       Dec. 16, 1962         LONGEST COMPLETION         Cowboys       95       Don Meredith to Bob Hayes         vs.       Washington       Nov. 13, 1966         Opp.       86       Charlie Johnson to Sonny Randle,         St. Louis       Oct. 28, 1962         (Dallas holds National Football League record for shortest touchdown pass,         two inches, Eddie LeBaron to Dick Bielski, vs. Washington, October 9, 1960)         MOST PASSES HAD INTERCEPTED         Cowboys       5         Eddie LeBaron vs. Philadelphia       Sept. 30, 1960         Eddie LeBaron vs. St. Louis       Nov. 5, 1961         Opp.       5       King Hill, Philadelphia         Sept. 29, 1968       MOST PASS RECEPTIONS         Cowboys       13       Lance Rentzel vs. Washington         11       Bill Howton vs. Philadelphia       Nov. 19, 1967	Орр.	466		Nov. 18, 1962
Don Meredith vs. New YorkSept. 18, 1966Don Meredith vs. PhiladelphiaOct. 9, 1966Don Meredith vs. PhiladelphiaSept. 29, 1968Opp.6Y. A. Tittle, New YorkDec. 16, 1962LONGEST COMPLETIONCowboys95Don Meredith to Bob Hayes vs. WashingtonNov. 13, 1966Opp.86Charlie Johnson to Sonny Randle, St. LouisOct. 28, 1962(Dallas holds National Football League record for shortest touchdown pass, two inches, Eddie LeBaron to Dick Bielski, vs. Washington, October 9, 1960)MOST PASSES HAD INTERCEPTEDCowboys5Eddie LeBaron vs. Philadelphia Eddie LeBaron vs. St. LouisNov. 5, 1961Opp.5King Hill, Philadelphia Lance Rentzel vs. WashingtonNov. 19, 1967IIBill Howton vs. Philadelphia Lance Rentzel vs. WashingtonNov. 19, 1967				
Don Meredith vs. PhiladelphiaOct. 9, 1966Don Meredith vs. PhiladelphiaSept. 29, 1968Opp.6Y. A. Tittle, New YorkDec. 16, 1962LONGEST COMPLETIONCowboys95Don Meredith to Bob Hayes vs. WashingtonNov. 13, 1966Opp.86Charlie Johnson to Sonny Randle, St. LouisOct. 28, 1962(Dallas holds National Football League record for shortest touchdown pass, two inches, Eddie LeBaron to Dick Bielski, vs. Washington, October 9, 1960)MOST PASSES HAD INTERCEPTEDCowboys5Eddie LeBaron vs. Philadelphia Eddie LeBaron vs. St. LouisNov. 5, 1961Opp.5King Hill, Philadelphia Bill Howton vs. Philadelphia Lance Rentzel vs. WashingtonNov. 19, 1967IIBill Howton vs. Philadelphia Bill Howton vs. PhiladelphiaNov. 26, 1961	Cowboys	5	Eddie LeBaron vs. Pittsburgh	Oct. 21, 1962
Don Meredith vs. PhiladelphiaSept. 29, 1968Opp.6Y. A. Tittle, New YorkDec. 16, 1962LONGEST COMPLETIONCowboys95Don Meredith to Bob Hayes vs. WashingtonNov. 13, 1966Opp.86Charlie Johnson to Sonny Randle, St. LouisOct. 28, 1962(Dallas holds National Football League record for shortest touchdown pass, two inches, Eddie LeBaron to Dick Bielski, vs. Washington, October 9, 1960)MOST PASSES HAD INTERCEPTEDCowboys5Eddie LeBaron vs. Philadelphia Eddie LeBaron vs. St. LouisNov. 5, 1961Opp.5King Hill, Philadelphia MOST PASS RECEPTIONSSept. 29, 1968 Nov. 19, 1967Cowboys13Lance Rentzel vs. Washington Bill Howton vs. PhiladelphiaNov. 19, 1967 Nov. 26, 1961			Don Meredith vs. New York	Sept. 18, 1966
Opp.       6       Y. A. Tittle, New York       Dec. 16, 1962         LONGEST COMPLETION       Don Meredith to Bob Hayes       Don Meredith to Bob Hayes       Nov. 13, 1966         Cowboys       95       Don Meredith to Bob Hayes       Nov. 13, 1966         Opp.       86       Charlie Johnson to Sonny Randle, St. Louis       Nov. 13, 1966         (Dallas holds National Football League record for shortest touchdown pass, two inches, Eddie LeBaron to Dick Bielski, vs. Washington, October 9, 1960)       MOST PASSES HAD INTERCEPTED         Cowboys       5       Eddie LeBaron vs. Philadelphia Eddie LeBaron vs. St. Louis       Nov. 5, 1961         Opp.       5       King Hill, Philadelphia Bill Howton vs. Philadelphia       Sept. 29, 1968         MOST PASS RECEPTIONS       Cowboys       13       Lance Rentzel vs. Washington       Nov. 19, 1967			Don Meredith vs. Philadelphia	Oct. 9, 1966
LONGEST COMPLETION         Cowboys       95       Don Meredith to Bob Hayes vs. Washington       Nov. 13, 1966         Opp.       86       Charlie Johnson to Sonny Randle, St. Louis       Oct. 28, 1962         (Dallas holds National Football League record for shortest touchdown pass, two inches, Eddie LeBaron to Dick Bielski, vs. Washington, October 9, 1960)       MOST PASSES HAD INTERCEPTED         Cowboys       5       Eddie LeBaron vs. Philadelphia Eddie LeBaron vs. St. Louis       Nov. 5, 1961         Opp.       5       King Hill, Philadelphia       Sept. 29, 1968         MOST PASS RECEPTIONS       Cowboys       13       Lance Rentzel vs. Washington       Nov. 19, 1967         II       Bill Howton vs. Philadelphia       Nov. 19, 1967       Nov. 26, 1961	0	4	Y A Tittle New Yerk	Sept. 29, 1968
Cowboys       95       Don Meredith to Bob Hayes vs. Washington       Nov. 13, 1966         Opp.       86       Charlie Johnson to Sonny Randle, St. Louis       Oct. 28, 1962         (Dallas holds National Football League record for shortest touchdown pass, two inches, Eddie LeBaron to Dick Bielski, vs. Washington, October 9, 1960)       Oct. 28, 1962         Cowboys       5       Eddie LeBaron vs. Philadelphia Eddie LeBaron vs. St. Louis       Sept. 30, 1960         Opp.       5       King Hill, Philadelphia       Sept. 29, 1968         MOST PASS RECEPTIONS       Cowboys       13       Lance Rentzel vs. Washington       Nov. 19, 1967         Cowboys       13       Lance Rentzel vs. Philadelphia       Nov. 19, 1967	Орр.	0		Dec. 16, 1962
(Dallas holds National Football League record for shortest touchdown pass, two inches, Eddie LeBaron to Dick Bielski, vs. Washington, October 9, 1960)         MOST PASSES HAD INTERCEPTED         Cowboys       5         Eddie LeBaron vs. Philadelphia       Sept. 30, 1960         Opp.       5         King Hill, Philadelphia       Sept. 29, 1968         MOST PASS RECEPTIONS         Cowboys       13         Lance Rentzel vs. Washington       Nov. 19, 1967         11       Bill Howton vs. Philadelphia       Nov. 26, 1961	<b>A</b> 1		LONGEST COMPLETION	
(Dallas holds National Football League record for shortest touchdown pass, two inches, Eddie LeBaron to Dick Bielski, vs. Washington, October 9, 1960)         MOST PASSES HAD INTERCEPTED         Cowboys       5         Eddie LeBaron vs. Philadelphia       Sept. 30, 1960         Opp.       5         King Hill, Philadelphia       Sept. 29, 1968         MOST PASS RECEPTIONS         Cowboys       13         Lance Rentzel vs. Washington       Nov. 19, 1967         11       Bill Howton vs. Philadelphia       Nov. 26, 1961	Cowboys	95	Don Meredith to Bob Hayes	N 19 1917
(Dallas holds National Football League record for shortest touchdown pass, two inches, Eddie LeBaron to Dick Bielski, vs. Washington, October 9, 1960)         MOST PASSES HAD INTERCEPTED         Cowboys       5         Eddie LeBaron vs. Philadelphia       Sept. 30, 1960         Opp.       5         King Hill, Philadelphia       Sept. 29, 1968         MOST PASS RECEPTIONS         Cowboys       13         Lance Rentzel vs. Washington       Nov. 19, 1967         11       Bill Howton vs. Philadelphia       Nov. 26, 1961	0	86	Charlie Johnson to Sonny Pandle	Nov. 13, 1966
(Dallas holds National Football League record for shortest touchdown pass, two inches, Eddie LeBaron to Dick Bielski, vs. Washington, October 9, 1960)         MOST PASSES HAD INTERCEPTED         Cowboys       5         Eddie LeBaron vs. Philadelphia       Sept. 30, 1960         Eddie LeBaron vs. St. Louis       Nov. 5, 1961         Opp.       5         King Hill, Philadelphia       Sept. 29, 1968         MOST PASS RECEPTIONS         Cowboys       13         Lance Rentzel vs. Washington       Nov. 19, 1967         Bill Howton vs. Philadelphia       Nov. 26, 1961	Opp.	00	St. Louis	Oct 28 1942
two inches, Eddie LeBaron to Dick Bielski, vs. Washington, October 9, 1960)         MOST PASSES HAD INTERCEPTED         Cowboys       5         Eddie LeBaron vs. Philadelphia       Sept. 30, 1960         Eddie LeBaron vs. St. Louis       Nov. 5, 1961         Opp.       5         King Hill, Philadelphia       Sept. 29, 1968         MOST PASS RECEPTIONS         Cowboys       13         Lance Rentzel vs. Washington       Nov. 19, 1967         Bill Howton vs. Philadelphia       Nov. 26, 1961	(Dallas hol	ds Nat	ional Football League record for shortes	t touchdown nass
MOST PASSES HAD INTERCEPTED         Cowboys       5       Eddie LeBaron vs. Philadelphia       Sept. 30, 1960         Cowboys       5       King Hill, Philadelphia       Sept. 29, 1968         Opp.       5       King Hill, Philadelphia       Sept. 29, 1968         MOST PASS RECEPTIONS       Cowboys       13       Lance Rentzel vs. Washington       Nov. 19, 1967         Bill Howton vs. Philadelphia       Nov. 26, 1961       Nov. 26, 1961	two inches,	Eddie	LeBaron to Dick Bielski, vs. Washington,	October 9, 1960)
Cowboys5Eddie LeBaron vs. PhiladelphiaSept. 30, 1960Cowboys5Eddie LeBaron vs. St. LouisNov. 5, 1961Opp.5King Hill, PhiladelphiaSept. 29, 1968MOST PASS RECEPTIONSCowboys13Lance Rentzel vs. WashingtonNov. 19, 196711Bill Howton vs. PhiladelphiaNov. 26, 1961				• • • • • • •
Eddie LeBaron vs. St. LouisNov. 5, 1961Opp.5King Hill, PhiladelphiaSept. 29, 1968MOST PASS RECEPTIONSCowboys13Lance Rentzel vs. WashingtonNov. 19, 196711Bill Howton vs. PhiladelphiaNov. 26, 1961	Cowboys	5		Sept 30 1960
Opp. 5 King Hill, Philadelphia Sept. 29, 1968 MOST PASS RECEPTIONS Cowboys 13 Lance Rentzel vs. Washington Nov. 19, 1967 11 Bill Howton vs. Philadelphia Nov. 26, 1961		•	Eddie LeBaron vs. St. Louis	Nov. 5, 1961
MOST PASS RECEPTIONS Cowboys 13 Lance Rentzel vs. Washington Nov. 19, 1967 11 Bill Howton vs. Philadelphia Nov. 26, 1961	Opp.	5	King Hill, Philadelphia	Sept. 29, 1968
Cowboys 13 Lance Rentzel vs. Washington Nov. 19, 1967 11 Bill Howton vs. Philadelphia Nov. 26, 1961				
11 Bill Howton vs. Philadelphia Nov. 26, 1961	Cowbovs	13	Lance Rentzel vs. Washington	Nov. 19 1947
Opp. 12 J. R. Wilburn, Pittsburgh Oct. 22, 1967			Bill Howton vs. Philadelphia	Nov. 26, 1961
	Орр.	12	J. R. Wilburn, Pittsburgh	Oct. 22, 1967

汯

	M	OST YARDS LOST ATTEMPTING TO PA	SS
Cowboys	60	Don Meredith vs. Philadelphia	
Opp.	66	Ron Smith, Pittsburgh	Nov. 20, 1966
		MOST YARDS ON PASS RECEPTIONS	
Cowboys	246	Bob Hayes vs. Washington	Nov. 13, 1966
Орр.	195	Raymond Berry, Baltimore	
	MO	ST TOUCHDOWNS ON PASS RECEPTIC	
Cowboys	3	Frank Clarke vs. Washington	
		Frank Clarke vs. Pittsburgh	Oct. 21, 1962
		Bob Hayes vs. Philadelphia Dan Reeves vs. New York	Oct. 9, 1966
Opp.	3	Raymond Berry, Baltimore	Oct. 30 1960
Opp.	3	Tommy McDonald, Philadelphia	Nov. 26, 1961
		Del Shofner, New York	Nov. 11, 1962
		Joe Walton, New York	Dec. 16, 1962
		MOST POINTS SCORED	
Cowboys	24	Dan Reeves vs. Atlanta	Nov. 5, 1967
	18	L. G. Dupre vs. New York Frank Clarke vs. Washington	Dec. 4, 1960
		Frank Clarke vs. Washington	Sept. 16, 1962
		Frank Clarke vs. Pittsburgh	Oct. 21, 1962
		Dan Reeves vs. New York Bob Hayes vs. Philadelphia	Oct. 9, 1966
		Bob Hayes vs. St. Louis	Nov 23 1967
Opp.	24	Dick James, Washington	Dec. 17, 1961
0 pp.		MOST TOUCHDOWNS	
Cowboys	4	Dan Reeves vs. Atlanta	Nov. 5, 1967
•	3	L. G. Dupre vs. New York	Dec. 4, 1960
		Frank Clarke vs. Washington	Sept. 16, 1962
		Frank Clarke vs. Pittsburgh	Oct. 21, 1962
		Don Perkins vs. New York Dan Reeves vs. New York	Dec. 1, 1903
		Bob Hayes vs. Philadelphia	
		Bob Hayes vs. St. Louis	Nov. 23, 1967
Орр.	4	Dick James, Washington	Dec. 17, 1961
		MOST EXTRA POINTS CONVERTED	
Cowboys	8	Mike Clark vs. Detroit	Sept. 15, 1968
_	_	Danny Villanueva vs. Philadelphia	Oct. 9, 1966
Орр.	7	Gerry Perry, St. Louis MOST EXTRA POINTS ATTEMPTED	Dec. 9, 1962
<b>A</b> 1	•	Mike Clark vs. Detroit	Sant 15 1049
Cowboys	8	Danny Villanueva vs. Philadelphia	Oct 9 1966
Орр.	7	Sam Baker, Cleveland	Oct. 16, 1960
Орр.		Gerry Perry, St. Louis	Dec. 9, 1962
		MOST FIELD GOALS MADE	
Cowboys	4	Danny Villanueva vs. Cleveland	Nov. 24, 1966
Opp.	4	Ed Khayat, Washington	Oct. 9, 1960
		Tommy Davis, San Francisco	Nov. 20, 1960
		Sam Baker, Philadelphia	Dec. 5, 1965

		MOST FIELD GOALS ATTEMPTED		
Cowboys	7	Mike Clark vs. Chicago Nov.	24.	1968
	5	Dick Van Raaphorst vs. New York Oct.	11.	1964
		Dick Van Raaphorst vs. Washington Nov.	22,	1964
Opp.	7	Sam Baker, Philadelphia	4.	1965
		LONGEST FIELD GOAL		
Cowboys	53	Sam Baker vs. New York	н.	1962
•		Sam Baker vs. Pittsburgh	8,	1963
Opp.	53	Don Chandler, New York	- 1,	1963
••		Lou Michaels, Baltimore Dec.	3,	1967
		COWBOYS DEFENSE		
Most unassis	ted ta	ckles 12 — Lee Roy Jordan vs.		
		St. LouisOct.	16,	1966
		es 15 — Jerry Tubbs vs. Chicago Nov.	27,	1960
Most tackles	, comb	pined 20 — Lee Roy Jordan vs.		
		St. Louis Oct.	16,	1966
Most yds. gn	. ret. i	nt		
		Washington (two)	3,	1963
Longest ret.	of int.			
		Philadelphia Oct.	14,	1962
Most kickoff			29,	1964
Most yds. KC	) rets.			
		Washington (4 returns) Nov.	22,	1964
Longest KO r	et			
	_	Philadelphia Oct.	14,	1962
Most punt re			13,	1966
Longest punt	return	90 — Bob Hayes vs. Pittsburgh Dec.	8,	1968
most yds. pu	nt retu	rns	•	10/0
		Pittsburgh (3 returns)Dec.	δ,	1968

<u>I</u>

# COWBOYS ATTENDANCE RECORDS

TOTAL ATTENDANCE

Home		Percent	Road	Pre-Season	Post-Season	Grand
Year Games(No.)	Avg.	Change	Games (No.)	Games (No.)	Games	Total
1960-128,500(6)	21,417	—	214,820(6)	120,284(6)		463.604
1961-172,000(7)	24,571	+14.3%	251,443(7)	97,584(5)	<b>→</b>	521.027
1962-152,446(7)	21,781	-11.4%	278,807(7)	178,683(5)		609,936
1963—188,727(7)	26,961	+23.8%	280,062(7)	214,290(5)		683,079
1964-268,661(7)	38,237	+41.8%	356,339(7)	207,751(5)	—	832,751
1965388,912(7)	55,559	+45.3%	366,390(7)	199,395(5)	65,569	1,020,266
1966-473,373(7)	67,625	+21.7%	408,889(7)	238,186(5)	75,504	1,195,952
1967-460,476(7)	65,782	-2.72%	402,843(7)	278,511(5)	121,647	263,477
1968470,110(7)	67,158	+2.09%	401,626(7)	300,909(6)	104,458	277,103
LARGEST CROWDS						

Home

80,259 — Dallas 26, Cleveland 14; Nov. 24, 1966. 76,965 — Dallas 31, St. Louis 17; Dec. 4, 1966. Away 84,728 — Dallas 17, New Orleans 3; Nov. 3, 1968. 84,721 — Cleveland 30, Dallas 21; Oct. 23, 1966. SMALLEST CROWDS

Home

\*10,000 — San Francisco 26, Dallas 14; Nov. 20, 1960. 12,692 — Chicago 34, Dallas 33; Nov. 18, 1962.

Away 12,695 — Dallas 28, St. Louis 24; Dec. 15, 1963. 14,102 — St. Louis 52, Dallas 20; Dec. 9, 1962. \*Estimated; no turnstiles in Cotton Bowl in 1960 and 1961.

# **Cowboys Honors**

### COLLEGE ALL-STAR GAME

1960-Don Meredith, QB, SMU; Don Perkins, OHB, New Mexico.

1961—Glynn Gregory, OE, SMU: Robert Lilly, DT, TCU.

1963—Sonny Gibbs, OB, TCU; Lee Roy Jordan, LB, Alabama. 1964—Mel Renfro, DHB, Oregon; Perry Lee Dunn, DHB, Mississippi.

1965-Bob Hayes, OHB, Florida A&M; Craig Morton, QB, California; Ralph Neely, OT, Oklahoma; Malcolm Walker, C, Rice; Russell Wayt, LB, Rice.

1966-Walt Garrison, HB, Oklahoma State; John Niland, G, Iowa.

1967-Phil Clark, DB, Northwestern; Curtis Marker, G, Northern Michigan.

1968—Dennis Homan, FL, Alabama; D. D. Lewis, LB, Mississippi State.

### PRO BOWL

1961—Jim Doran, OE.

1962-Dick Bielski, OE; Don Perkins, OHB.

- 1963-Don Bishop, DHB; Eddie LeBaron, QB; Robert Lilly, DE; Don Perkins. OHB; Jerry Tubbs, LB.
- 1964-Sam Baker, Kicker: Lee Folkins, OE: Don Perkins, OHB.
- 1965-Robert Lilly, DT; Mel Renfro, DHB.
- 1966-Cornell Green, DB; Mel Renfro, DB; Chuck Howley, LB; George Andrie, DE; Bob Lilly, DT; Bob Hayes, OE.
- 1967-George Andrie, DE; Cornell Green, DB; Bob Hayes, OE; Chuck Howley, LB; Bob Lilly, DT; Dave Manders, C; Don Meredith, QB; Don Perkins, RB; Mel Renfro, DB.
- 1968-George Andrie, DE; Cornell Green, DB; Bob Hayes, OE; Chuck Howley, LB; Lee Roy Jordan, LB; Robert Lilly, DT; Ralph Neely, OT; Don Perkins, RB; Mel Renfro, DB.
- 1969-George Andrie, DE; Chuck Howley, LB; Lee Roy Jordan, LB; Bob Lilly, DT; Don Meredith, QB; John Niland, G; Don Perkins, RB: Mel Renfro, DB.

### ALL PRO

- 1962-Don Perkins, OHB (AP, NEA); Jerry Tubbs, LB (Sporting News).
- 1963-Chuck Howley, LB (Sporting News).
- 1964-Frank Clarke, OE (AP); Robert Lilly, DT (AP, UPI, NEA); Jim Ridlon, DHB (Sporting News).
- 1965-Robert Lilly, DT (AP, UPI, NEA, Spt. News); Mel Renfro, DB (NEA, Spt. News); Bob Hayes, OE (Spt. News).
- 1966-Bob Hayes, OE (AP, UPI, NEA, Spt. News); Robert Lilly, DT (AP, UPI, NEA, Spt. News); Chuck Howley, LB (AP, UPI, NEA); Cornell Green, DB (AP, NEA, Spt. News); Dan Reeves, OHB (Spt. News); Ralph Neely, OT (Spt. News); Lee Roy Jordan, LB (Spt. News).
- 1967-George Andrie, DE (Spt. News); Cornell Green, DB (NEA, UPI, AP, Spt. News); Bob Hayes, OE (Spt. News); Chuck Howley, LB (AP, Spt. News); Robert Lilly, DT (NEA, UPI, AP, Spt. News); Ralph Neely, OT (UPI, AP, Spt. News); Mel Renfro, DB (Spt. News).
- 1968—Cornell Green, DB (NEA); Bob Hayes, OE (AP); Chuck Howley, LB (AP, NEA); Bob Lilly, DT (AP, UPI, NEA); Ralph Neely, OT (AP, UPI. NEA).

# **Cowboys Longest Plays**

### LONG RUNS FROM SCRIMMAGE

73-Amos Bullocks vs. Chicago, Nov. 18, 1962 (TD).

71-Amos Marsh vs. New York, Oct. 15, 1961.

70-Amos Marsh vs. Washington, Nov. 4, 1962.

68-Les Shy vs. Philadelphia, Oct. 9, 1966. 67-Dan Reeves vs. Washington, Dec. 11, 1966 (TD).

64-Jim Stiger vs. Washington, Nov. 22, 1964.

59-Don Perkins vs. Pittsburgh, Sept. 27, 1964.

56-Frank Clarke vs. New Orleans, Nov. 12, 1967.

53-Don Perkins vs. St. Louis, Sept. 12, 1964.

### LONG FORWARD PASSES

95-Don Meredith to Bob Hayes vs. Washington, Nov. 13, 1966 (TD). 85-Eddie LeBaron to Amos Marsh vs. Los Angeles, Sept. 30. 1962 (TD). 84-Don Meredith to Pete Gent vs. Pittsburgh, Oct. 30, 1966 (TD). 82-Jerry Rhome to Bob Hayes vs. Philadelphia, Oct. 10, 1965 (TD). 80-Eddie LeBaron to Frank Clarke vs. Washington, Dec. 17, 1961 (TD). 76-Eddie LeBaron to Frank Clarke vs. San Francisco, Nov. 20, 1960 (TD). 76-Eddie LeBaron to Jim Doran vs. Pittsburgh, Sept. 24, 1960 (TD). 75-Eddie LeBaron to Frank Clarke vs. New York, Oct. 20, 1963 (TD). 75-Eddie LeBaron to Frank Clarke vs. Philadelphia, Sept. 30, 1960 (TD).

### LONG PUNTS

84—Ron Widby vs. New Orleans, Nov. 3, 1968. 75-Billy Lothridge vs. New York, Oct. 11, 1964. 75—Sam Baker vs. Los Angeles, Sept. 30, 1962. 71-Billy Lothridge vs. St. Louis, Sept. 12, 1964. 71-Sam Baker vs. New York, Dec. 16, 1962. 67-Dave Sherer vs. St. Louis, Oct. 23, 1960.

### LONG PUNT RETURNS

90—Bob Hayes vs. Pittsburgh, Dec. 8, 1968 (TD).

69-Bob Hayes vs. St. Louis, Nov. 23, 1967 (TD).

69-Mel Renfro vs. Green Bay, Nov. 29, 1964 (TD).

63-Bob Hayes vs. New York, Dec. 15, 1968 (TD).

51-Mel Renfro vs. Cleveland, Oct. 4, 1964.

47-Bob Hayes vs. Philadelphia, Oct. 10, 1965.

45-Jim Stiger vs. Pittsburgh, Oct. 27, 1963.

43-Bob Hayes vs. Philadelphia, Oct. 13, 1968.

38-Mel Renfro vs. Cleveland, Nov. 24, 1966.

36-Bob Hayes vs. Cleveland, Oct. 17, 1965.

35-Mel Renfro vs. Cleveland, Nov. 21, 1965.

32—Mel Renfro vs. Washington, Sept. 20, 1964.

30-Chuck Howley vs. St. Louis, Dec. 4, 1966.

### LONG KICKOFF RETURNS

à.

101—Amos Marsh vs. Philadelphia, Oct. 14, 1962 (TD). 100-Mel Renfro vs. San Francisco, Nov. 7, 1965 (TD). 87---Mel Renfro vs. Pittsburgh, Oct. 30, 1966 (TD).

79—Amos Marsh vs. Washington, Nov. 19, 1961. 66—Jim Stiger vs. Cleveland, Nov. 24, 1963. 65—Mel Renfro vs. Washington, Nov. 22, 1964.

### LONG INTERCEPTION RETURNS

100—Mike Gaechter vs. Philadelphia, Oct. 14, 1962 (TD).
90—Mel Renfro vs. St. Louis, Oct. 4, 1965 (TD).
86—Mike Gaechter vs. Washington, Nov. 3, 1963.
74—Jim Ridlon vs. New York, Nov. 8, 1964 (TD).

### LONG FUMBLE RETURNS

97—Chuck Howley vs. Atlanta, Oct. 2, 1966 (TD). 84—Don Bishop vs. St. Louis, Oct. 28, 1962 (TD). 63—Jim Ridlon vs. Philadelphia, Dec. 6, 1964 (TD). 58—Chuck Howley vs. San Francisco, Nov. 7, 1965. 42—Bob Lilly vs. St. Louis, Dec. 15, 1963 (TD).

### LONG RETURNS OF FIELD-GOAL ATTEMPTS

94—Jerry Norton vs. St. Louis, Dec. 9, 1962 (TD). 60—Mike Gaechter vs. Washington, Nov. 28, 1965 (TD). 60—Obert Logan vs. New York, Dec. 19, 1965 (TD).

### RUSHING

137-Don Perkins vs. Giants, Oct. 11, 1964 (17 carries).
137-Don Perkins vs. Cardinals, Oct. 28, 1962 (24 carries).
133-Don Perkins vs. Packers, Oct. 24, 1965 (22 carries).
123-Don Perkins vs. Browns, Dec. 3, 1961 (20 carries).
117-Amos Marsh vs. Browns, Dec. 2, 1962 (17 carries).
114-Dan Reeves vs. Browns, Sept. 17, 1967 (18 carries).
111-Don Perkins vs. Atlanta, Nov. 5, 1967 (21 carries).

### PASSING

460-Don Meredith vs. 49ers, Nov. 10, 1963 (30 of 48). 406-Don Meredith vs. Redskins, Nov. 13, 1966 (21 of 29). 394-Don Meredith vs. Eagles, Nov. 6, 1966 (14 of 24). 358-Don Meredith vs. Giants, Sept. 18, 1966 (14 of 24). 345-Eddie LeBaron vs. Steelers, Sept. 24, 1960 (15 of 28). 326-Don Meredith vs. Cardinals, Dec. 11, 1965 (16 of 30). 306-Don Meredith vs. Eagles, Oct. 13, 1968 (21 of 38). 302-Don Meredith vs. Eagles, Nov. 17, 1963 (25 of 33). 296-Eddie LeBaron vs. Redskins, Oct. 9, 1960 (21 of 37). 296-Don Meredith vs. Giants, Oct. 11, 1964 (21 of 41).

### RECEIVING

246—Bob Hayes vs. Redskins, Nov. 13, 1966 (9 catches).
241—Frank Clarke vs. Redskins, Sept. 16, 1962 (10 catches).
223—Lance Rentzel vs. Redskins, Nov. 19, 1967 (13 catches).
195—Bob Hayes vs. Giants, Sept. 18, 1966 (6 catches).
190—Frank Clarke vs. 49ers, Nov. 10, 1963 (8 catches).
177—Bob Hayes vs. Eagles, Oct. 10, 1965 (8 catches).
170—Bob Hayes vs. Steelers, Oct. 22, 1967 (7 catches).
168—Frank Clarke vs. Giants, Oct. 20, 1963 (4 catches).
159—Frank Clarke vs. Redskins, Dec. 17, 1961 (4 catches).

# **Cowboys All-Time Results**

# **LEAGUE PLAY**

\*- Designates Home Games

### 1960

	Tom Landry, Head Coach	
L	*28 Pittsburgh (30,000)	
Ē	*25 Philadelphia (18,500)	27
Ë.	14 Washington (21,142)	
Ľ	* 7 Cleveland (28,500)	48
Ē	10 St. Louis (23,128)	12
L.	* 7 Baltimore (25,500)	45
L	*13 Los Angeles (16,000)	38
L	7 Green Bay (32,294)	41
Ē	*14 San Francisco (10,000)	
L	7 Chicago (39,951)	17
Ŧ	31 New York (55.033)	
Ĺ	14 Detroit (43,272)	23
_	177 W-0, L-11, T-1	

### 1961

### 1962

	1	om Landry, Head Coach	
т	*35	Washington (15,730)	35
L	*28	Pittsburgh (19,478)	30
W	27	Los Angeles (26,907)	17
L	10	Cleveland (44,040)	
w	*41	Philadelphia (18,645)	
w	42	Pittsburgh (23,106)	27
L	*24	St. Louis (16,027)	
w	38	Washington (49,888)	10
L	*10	New York (45,668)	41
L	*33	Chicago (12,692)	34
L	14	Philadelphia (58,070)	
w	*45	Cleveland (24,226)	21
L	20	St. Louis (14,102)	
L	31	New York (62,694)	41
		W-5, L-8, T-1	

|--|

WLLWLWLLL	* 7 *24 17 21 *17 21 *17 21 *35 24 *27 17 *27 *19 28	Pittsburgh (24,136) St. Louis (12,695)	34 41 21 24 14 37 27 20 31 27 20 31 20 31 27 24 24
	305	W-4, L-10, T-0	378

1964

Tom Landry, Head Coach L * 6 St. Louis (36,605) W *24 Washington (25,158) L 17 Pittsburgh (35,574) C Cleveland (72,062) * 13 New York (33,324) L *16 Cleveland (37,456) W 31 St. Louis (28,253) W 24 Chicago (47,527) W 31 New York (63,031) L *14 Philadelphia (55,972) L *14 Green Bay (44,975)	16 18 23 27 13 20 13 10 21 17 28
L 16 Washington (49,219)	. 28
L 14 Philadelphia (60,671) W *17 Pittsburgh (35,271)	
250 W-5, L-8, T-1	289

1965

	Т	om Landry, Head Coach	
w	*31	New York (59,366)	2
w	<b>*</b> 27	Washington (61,577)	7
L	13	St. Louis (32,034)	20
L	*24	Philadelphia (56,249)	35
L	17	Cleveland (80,451)	23
L	3	Green Bay (48,311)	13
L	13	Pittsburgh (37,804)	22
w	*39	San Francisco (39,677)	31
W	*24	Pittsburgh (57,293)	17
L	*17	Cleveland (76,251)	24
L	31	Washington (50,205)	34
w	21	Philadelphia (54,714)	19
w	*27	St. Louis (38,499)	12
w	38	New York (62,871)	20
	325	W-7, L-7, T-0	280
P		OFF BOWL GAME (Miami	
۰ <b>۲</b>	-	OFF BOWL GAME (Miami	0
L	3	Baltimore (65,569)	35

à

### 1966

	Т	om Landry, Head Coach	
w		New York (60,010)	
		Minnesota (64,116)	
		Atlanta (56,990)	
		Philadelphia (69,372)	
Т		St. Louis (50,673)	
L	21	Cleveland (84,721)	
Ŵ	*52	Pittsburah (58,453)	
		Philadelphia (60,658)	
	ŝĭ	Washington (50,927)	
w		Pittsburgh (42,185)	
w	*26	Cleveland (80,259)	14
w	*31	St. Louis (76,965)	
Ë	*3i		
	17	New York (62,735)	
**			
	445	W-10, L-3, T-1	239
	30/	6 CHAMPIONSHIP GAM	E
	1.40		5
	_	(Dallas)	

### L 27 Green Bay (75,504) ...... 34

#### 1967

	Т	om Landry, Head Coach	
w	21	Cleveland (81,037)	14
w	*38	New York (66,209)	24
Ĺ	*13	Los Angeles (75,229)	35
Ŵ	17	Washington (50,566)	14
		New Orleans (64,128)	
		Pittsburgh (39,641)	
Ĺ	14	Philadelphia (60,740)	21
Ŵ	*37	Atlanta (54,751)	7
Ŵ	27	New Orleans (83,437)	10
Ĺ	+20	Washington (75,538)	27
		St. Louis (68,787)	
L	17	Baltimore (60,238)	23
Ŵ	*38	Philadelphia (55,834)	17
L	16	San Francisco (27,182)	
	342	W-9, L-5, T-0	268

### 1967 EASTERN CHAMPIONSHIP GAME (Dallas)

#### 1967 CHAMPIONSHIP GAME (Green Bay)

L 17 Green Bay (50,861) ......21

### 1968

	т	om Landry, Head Coach
w		Detroit (61,382)
		Cleveland (68,733)
w	45	Philadelphia (60,858)
w	27	St. Louis (48,296)10
		Philadelphia (72,083)
		Minnesota (47,644) 7
L	*17	Green Bay (74,604)
w	17	New Orleans (84,728) 3
L	*21	New York (72,163)
w		Washington (50,816)
w	34	Chicago (46,667)
w	*29	Washington (66,076)
w	*28	Pittsburgh (55,069)
W	28	
	431	W-12, L-2, T-0 186
	1040	FACTERN CHAMPIONELUD

#### 1968 EASTERN CHAMPIONSHIP GAME (Cleveland)

L 31 Cleveland (81,497) ...... 20 PLAY-OFF BOWL GAME

### (Miami)

All Time Record (does not include two Eastern Play-Off games, two NFL Championship games or two Play-Off Bowl games) Won 56, Lost 63, Tied 5, Cowboys 2909, Opponents 2791.

# No. 1 Draft Choices (1960-1969)

1960—Billy Cannon, hb, LSU, Los Angeles

1961—Tommy Mason, hb, Tulane, Minnesota

1962—Ernie Davis, hb, Syracuse, Washington

1963—Terry Baker, gb, Oregon State, Los Angeles

1964—Dave Parks, e. Texas Tech, San Francisco

1965-Tucker Frederickson, hb, Auburn, New York

1966-Tom Nobis, Ib, Texas, Atlanta

1967—Bubba Smith, t, Michigan State, Baltimore

1968-Ron Yary, t, USC, Minnesota

1969-O. J. Simpson, rb, S. Calif., Buffalo

# 1968 League Leaders

## RUSHING

Player, Team—	Att.	Yds.	Avg.	Lq.	TD
Leroy Kelly, Cleveland	248	1,239	5.0	65	16
Kenneth Willard, S. F.	227	967	4.3	69	7
Tom Woodeshick, Phil.	217	947	4.4	54	3
Dick Hoak, Pittsburgh		858	4.9	77	3
Gale Sayers, Chicago	138	856	6.2	63	2
Don Perkins, Dallas		836	4.4	28	4
Willis Crenshaw, St. Louis	203	813	4.0	66	6
Bill Brown, Minnesota	222	805	3.6	32	Ð
Don Anderson, Green Bay	170	761	45	42	5

### PASSING

Player, Team —	Att.	Comp.	Pct.	Yds.	TD	Int.
Earl Morrall, Baltimore	317	182	57.4	2,909	26	17
Don Meredith, Dallas	309	171	55.3	2,500	21	12
John Brodie, San Francisco	404	234	57.9	3.020	22	21
Bart Starr, Green Bay	171	109	63.7	1,617	15	8
Fran Tarkenton, New York	337	182	54.0	2,555	21	12
Bill Nelsen, Cleveland	293	152	51.9	2,366	19	10
Bill Munson, Detroit	329	181	55.0	2,311	15	8
Sonny Jurgensen, Washington	292	167	57.2	1,980	17	11
Roman Gabriel, Los Angeles	366	184	50.3	2,364	19	16

### RECEIVING

Player, Team —	No.	Yds.	Avq. Gn.	Lq.	TD
Clifton McNeil, San Francisco	71	994	14.0	65	7
Roy Jefferson, Pittsburgh	58	1,074	18.5	62	H
Lance Rentzel, Dallas	54	1,009	18.7	65	6
Dan Abramowicz, N. O.	54	890	16.5	47	7
Bob Hayes, Dallas	53	909	17.2	54	10
Paul Warfield, Cleveland		1.067	21.3	65	12
Jackie Smith, St. Louis	49	789	16.1	65	2
Charlie Taylor, Wash.	48	650	13.5	47	5
Gene Washington, Minn.		756	16.4	61	6
SCOR	ING				
Diaman Tanan Ti	n	DAT	50		_

Player, Team —	TD	PAT	FG	Tot.
Leroy Kelly, Cleveland	20	0	0	120
Mike Clark, Dallas	0	54	17	105
Lou Michaels, Baltimore	0	48	18	102
Don Cockroft, Cleveland	0	46	18	100
Mac Percival, Chicago	0	25	25	100
Fred Cox, Minnesota	0	31	19	88
Bruce Gossett, Los Angeles	0	37	17	88
Jim Bakken, St. Louis	0	40	15	85

溢

PUNTING

ī.

	•••••	•			Had		
Player, Team —	No.		Avg.	Lg.	Blocked		
Billy Lothridge, Atlanta	. 75		44.3	70	0		
Mike Bragg, Washington			43.3	64	2		
Chuck Latourette, St. L.			41.6	55	0		
Tom McNeill, New Orleans			41.0	58	I		
Ron Widby, Dallas			40.9	84	0		
Sam Baker, Philadelphia			40.9	57	0		
Jerry DePoyster, Detroit			40.4	60	0		
Bobby Walden, Pittsburgh			40.4	57	Õ		
INT	ERCEPT	IONS					
Player, Team —	No.	Yds.	Avg.	Lg.	TD		
Willie Williams, New York	10	103	10.3	24	0		
Kermit Alexander, S. F.	9	155	17.2	66	1		
Ben Davis, Cleveland	8	162	20.3	44	0		
Bobby Boyd, Baltimore	8	160	20.0	49	I		
Carl Lockhart, New York	8	130	16.3	72	2		
Brig Owens, Washington	8	109	13.6	38	ō		
Lem Barney, Detroit	7	82	11.7	62	Ō		
Paul Krause, Minnesota	7	82	11.7	29	0		
Joe Williams, L. A.	7	51	7.3	36	õ		
Rick Volk, Baltimore	•	154	25.7	90	õ		
Chuck Howley, Dallas		115	19.2	58	ĩ		
-	NT RETI		17.4	50	•		
			<b>A</b>	1-	TD		
Player, Team	No.	Yds.	Avg.	Lg. 90	2		
Bob Hayes, Dallas	15	312 201	<b>20.8</b> 13.4	54	1		
Alvin Haymond, Phil.	28	345	12.3	86	1		
Chuck Latourette, St. L.		201	10.1	98	i		
Charles West, Minn. Roy Jefferson, Pitt.		274	9.8	80	i		
Eddie Meador, L. A.	17	136	8.0	40	ò		
Rick Volk, Baltimore		198	7.9	24	Ō		
Tom Brown, Baltimore		125	7.8	25	0		
Rickie Harris, Wash.	19	144	7.6	20	0		
Tom Brown, Green Bay	16	111	6.9	52	1		
Lance Rentzel, Dallas		93	6.6	27	0		
KICKOFF RETURNS							
Player, Team —	No.	Yds.	Avg.	Lg.	TD		
Preston Pearson, Balt.	15	527	35.1	102	2		
Tom Smith, Los Angeles	26	718	27.6	94	1		
Gale Sayers, Chicago		461	27.1	46	0		
Chuck Latourette, St. L.	46	1,237	26.9	75	0		
Lem Barney, Detroit	25	670	26.8	98	1		
Charles West, Minn.	22	576	26.2	82	0		
Craig Baynham, Dallas	23	590	25.7	<b>40</b> 49	<b>0</b> 0		
Rickie Harris, Wash.	23	579 682	25.2 24.4	49 80	0		
Don Shy, Pitt.	28	001	24.4	00	0		

# LEAGUE LEADERS BY YEARS

		TDs	PATs	FGs	Total
1932	Dutch Clark, Portsmouth	4	6	3	39
1933	Ken Strong, Giants	6	13	5	64
	Glenn Presnell, Portsmouth	6	10	6	64
1934	Jack Manders, Bears	3	31	10	79
1935	Dutch Clark, Lions	6	16	1	55
1936	Dutch Clark, Lions	7	19	4	73
1937	Jack Manders, Bears	5	15	8	69
1938	Clark Hinkle, Packers	7	7	3	58
1939	Andy Farkas, Redskins	11	2	0	68
1940	Don Hutson, Packers	7	15	0	57
1941	Don Hutson, Packers		20	0	95
1942	Don Hutson, Packers		33	1	138
1943	Don Hutson, Packers		36	3	117
1944	Don Hutson, Packers		31	0	85
1945	Steve Van Buren, Eagles	18	2	0	110
1946	Ted Fritsch, Packers	10	13	9	100
1947	Pat Harder, Cards	7	39	7	102
1948	Pat Harder, Cards		53	7	110
1949	Pat Harder, Cards	8	45	3	102
	Gene Roberts, Giants	17	0	0	102
1950	Doak Walker, Lions	11	38	8	128
1951	Elroy Hirsch, Rams	17	0	0	102
1952	Gordy Soltau, 49ers	7	34	6	94
1953	Gordy Soltau, 49ers	6	48	10	114
1954	Bob Walston, Eagles	11	36	4	114
1955	Doak Walker, Lions	7	27	9	96
1956	Bobby Layne, Lions	5	33	12	99
1957	Sam Baker, Redskins	1	29	14	77
	Lou Groza, Browns	0	32	15	77
1958	James Brown, Browns	18	0	0	108
1959	Paul Hornung, Packers	7	31	7	94
1960	Paul Hornung, Packers	15	41	15	+176
1961	Paul Hornung, Packers	10	41	15	146
1962	Jim Taylor, Packers		0	0	114
1963	Don Chandler, Giants		52	18	106
1964	Lenny Moore, Colts		0	0	120
1965	Gale Sayers, Bears Bruce Gossett, Rams	22	0	0	132
1966 1967	Jim Bakken, Cardinals	0	29 36	28 27	113
1968		20	0	0	117 120
* League	Record			-	

### PASSING

	Passes	Comp.	Yds.	TDs	Intep.
1932	Arnie Herber, Packers 101	37	639	9	
1933	Harry Newman, Giants 132	53	963	Ŕ	17
1934	Arnie Herber, Packers	42	799	Ř	12
1935	Ed Danowski, Giants	57	795	ĕ	'6
1936	Arnie Herber, Packers 173	77	1.239	é	12
1937	Sam Baugh, Redskins	81	1.127	ź	14
1938	Ed Danowski, Giants	70	848	Ŕ	17
1939	Parker Hall, Rams 208	106	1.227	ö	
1940	Sam Baugh, Redskins 117	iĭĭ	1.367	12	13
1941	Cecil Isbell, Packers 206	iiż	1,479	15	11

1942 1943	Cecil Isbell, Packers Sam Baugh, Redskins		146 133	2,021 1,754	24 23	14 19
1944	Frank Filchock, Redskins		84	1,139	13	. 9
1945	Sam Baugh, Redskins		128	1,669	iī	4
1946	Bob Waterfield, Rams		127	1,747	18	17
1947	Sam Baugh, Redskins		210	2,938	25	15
1948	Tommy Thompson, Eagles		141	1,965	25	iī
1949	Sam Baugh, Redskins	255	145	1,903	18	i4
1950	Norm Van Brocklin, Rams		127	2,061	18	i4
1951	Bob Waterfield, Rams		88	1.566	13	ió
1952	Norm Van Brocklin, Rams	205	113	1.736	i4	i7
1953	Otto Graham, Browns		167	2,722	ii	9
1954	Norm Van Brocklin, Rams		139	2,637	13	2 İ
1955	Otto Graham, Browns	185	98	1,721	is	<b>8</b>
1956	Ed Brown, Bears		96	1.667	iĭ	12
1957	Tommy O'Connell, Browns	110	63	1,229	9	8
1958	Eddie LeBaron, Redskins		79	1,365	- ti -	ıŏ
1959	John Unitas, Colts		193	2,899	32	14
1960	Milt Plum, Browns		151	2,297	21	5
1961	Milt Plum, Browns		177	2,416	ĩŝ	ıŏ
1962	Bart Starr, Packers		178	2,438	iž	ÿ
1963	Y. A. Tittle, Giants		221	3,145	*36	14
1964	Bart Starr, Packers	272	163	2,144	15	à
1965	Rudy Bukich, Bears		176	2.641	20	ó
1966	Bart Starr, Packers		156	2,257	14	á
1967	Sonny Jurgensen, Redskins		288	3,747	31	16
1968	Earl Morrall, Colts		182	2,909	26	17
* League		. 317	101	2,707	28	17

Windowski - Garan and Andreas and Andre

ı

# RECEIVING

		Caught	Yards	Avg. Gain	TDs
1932	Luke Johnsos, Bears	24	321	13.4	2
1933	John Kelley, Brooklyn	21	219	10.4	3
1934	John Kelley, Brooklyn Joe Carter, Eagles	16	237	14.8	3
1935	Tod Goodwin, Giants	26	432	16.6	4
1936	Don Hutson, Packers	34	526	15.5	9
1937	Don Hutson, Packers		552	13.5	ż
1938	Gaynell Tinsley, Cards		516	12.6	i
1939	Don Hutson, Packers	34	846	24.9	6
1940	Don Looney, Eagles		707	12.2	4
1941	Don Hutson, Packers		738	12.7	10
1942	Don Hutson, Packers		1.211	16.4	+iž
1943	Don Hutson, Packers		776	16.5	ii
1944	Don Hutson, Packers		866	14.6	9
1945	Don Hutson, Packers		834	17.1	ģ
1946	Jim Benton, Rams		981	15.5	6
1947	Jim Kearne. Bears		910	14.2	10
1948	Tom Fears, Rams		698	13.7	4
1949	Tom Fears, Rams		1.013	13.2	9
1950	Tom Fears, Rams	84	1.116	13.3	7
1951	Elroy Hirsch, Rams	66	*1,495	22.7	+17
1952	Mac Speedle, Browns		911	14.7	5
1953	Pete Pihos, Eagles		1.049	16.7	IÕ
1954	Pete Pihos, Eagles		872	14.5	10
			830	13.8	5
1955	Billy Wilson, 49ers Pete Pihos, Eagles	62	864	13.9	7
1956	Billy Wilson, 49ers	. Añ	889	14.8	5
1957	Billy Wilson, 49ers		757	14.6	ĕ
1958	Raymond Berry, Colts		794	14.2	, 9
	Pete Retzlaff, Eagles		766	13.7	ż
1959	Raymond Berry, Colts		959	14.5	14
1960	Raymond Berry, Colts		1.298	17.5	iò
1961	Jim Phillips, Rams		1.092	14.0	Š
1962	Bobby Mitchell, Redskins		1.384	19.2	- n
1963	Bobby Joe Conrad, Cardinals		967	13.2	10
1964	Johnny Morris, Bears	*93	1.200	12.9	iŏ
1965	David Parks, 49ers		1,344	16.8	12
1966	Charley Taylor, Redkins	72	1.119	15.5	iž
1967	Charles Tables B 112a	70	990	14.1	'5
1968	Clifton McNeil, 49ers	71	994	14.0	ź
* League	Decod Michaell, 47ers	11	777	14.0	'
. readne	Record				

# RUSHING

	•	Yds.	Attempts	Avg.	TDs
		504	104	4.8	
		737	146	5.1	
		,004	101	9.9	
		499	140	3.6	
		830	206	4.0	
		874	216	4.1	
		567	152	3.7	4
		699	121	5.8	7
		514	146	3.5	5
		486	iii	4.4	7
		696	162	4.3	5
		572	147	3.9	10
		737	196	3.8	9
		832	143	5.8	15
		604	146	4.1	
			217	4.6	14
•••••		945	201	4.7	io
1			263	4.4	11
		810	140	5.8	3
		971	271	3.6	7
		894	156	3.0 5.7	10
···· •				5.7	10
!			192		
1			173	6.1	8
			213	4.5	9
1			234	4.8	12
			202	4.7 5.9	9 17
			257 290	5.9	14
∵ i	់រំ	257	215	5.8	9
i			+305	4.6	8
1	1	474	272	5.4	*19
*i	21	863	291	6.4	12
- 1	1.	.446	280	5.2	7
Ì	. I,	,544	289	5.3	17
J	. J,	,231	229	5.4	. 8
		,205	235	5.1	11
1	١,	237	248	5.0	16
1	1,	239	24	B	8 5.0

1933	Jack Manders, Bears Glenn Presnell, Portsmouth	6 6	1949	Cliff Patton, Eagles 9 Bob Waterfield, Rams 9
1934	Jack Manders, Bears		1950	Lou Groza, Browns 13
1935	Armand Niccolai, Steelers		1951	Bob Waterfield, Rams
	Bill Smith, Cardinals	6	1952	Lou Groza, Browns 19
1936	Jack Manders, Bears	7	1953	Lou Groza, Browns
	Armand Niccolai, Steelers	7	1954	Lou Groza, Browns
1937	Jack Manders, Bears	8	1955	Fred Cone, Packers
1938	Ward Cuff, Giants	5	1956	Sam Baker, Redskins
1730	Ralph Kercheval, Brooklyn	5	1957	Lou Groza, Browns
1939	Ward Cuff, Giants	7	1958	Paige Cothren, Rams 14
	Clark Hinkle, Packers	ò		Tom Miner, Steelers
1940			1959	Pat Summerall, Giants
1941	Clark Hinkle, Packers	2	1960	Tommy Davis, 49ers
1942	Bill Daddio, Cardinals	5	1961	Steve Myhra, Colts
1943	Don Hutson, Packers	3	1962	Lou Michaels, Steelers
1944	Ken Strong, Glants	6	1963	Jim Martin, Colts
1945	Joe Aquirre, Redskins	7	1964	Jim Bakken, Cardinals
1946	Ted Fritsch, Packers	9	1965	Fred Cox, Vikings
1947	Pat Harder, Cardinals	7	1966	Bruce Gossett, Rams
1948	Cliff Patton, Eagles	8	1967	Jim Bakken, Cardinals 27
	e Record	-	1968	Mac Percival, Bears

# INTERCEPTIONS

		No.	Yards	Longest
1941	Marshall Goldberg, Cardinals	7	54	16
1942	Buildog Turner, Bears		96	42
1943	Sam Baugh, Redskins		112	23
1944	Howie Livingston, Giants	9	172	40
1945	Roy Zimmerman, Eagles	ż	90	23
1946	Bill Dudley, Steelers	10	242	80
1947	Frank Reagan, Giants	10	203	71
1948	Dan Sandifer, Redskins	13	258	54
1949	Bob Nussbaumer, Cardinals	13	157	
1950	Orben Sendere Verle	15		68
1951	Orban Sanders, Yanks	13	199	29
1952	Otto Schnellbacher, Giants		194	46
	Dick Lane, Rams	14	*298	80
1953	Jack Christiansen, Lions	12	238	92
1954	Dick Lane, Gardinals	10	181	64
1955	Willard Sherman, Rams	11	101	36
1956	Lindon Grow, Cardinals		170	42
	Milt Davis, Colts	10	219	75
1957	Jack Christiansen, Lions	10	137	52
	Jack Butler, Steelers	10	85	20
1958	Jim Patton, Giants	11	183	42
	Dean Derby, Steelers	7	127	24
1959	Milt Davis, Colts	7	119	57
	Don Shinnick, Colts	ż	. 70	23
1960	Dave Baker, 49ers		96	28
	Jerry Norton, Cardinals	10	96	26
1961	Dick Lynch, Giants	18	60	36
1962		~	132	
1963	Willie Wood, Packers	2		37
1703	Dick Lynch, Giants		251	82
	Roosevelt Taylor, Bears		172	46
1964	Paul Krause, Redskins		140	35
1965	Bobby Boyd, Colts	. 9	78	24
1966	Larry Wilson, Cardinals	10	180	91
1967	Lem Barney, Lions		232	71
	Dave Whitsell, Saints	10	178	41
1968	Willie Williams, Giants	10	103	24
• 102000	•			

### League Record

I i .

# **KICKOFF RETURNS**

	KICKOFF RETURNS			
		No.	Yards	Avg.
1942	Marshall Goldberg, Cardinals	15	393	26.2
1943	Ken Heineman, Dodgers		442	27.6
1944	Bob Thurbon, Steelers		291	24.2
1945	Steve Van Buren, Eagles		373	28.7
1946	Abe Karnofsky, Yanks		599	28.5
1947	Eddie Saenz, Redskins		797	27.4
1948	Joe Scott, Giants		569	28.5
1949	Don Doll, Lions		536	25.5
1950	V. T. Smith, Rams	22	742	33.7
1951	Lynn Chandnois, Steelers		390	32.5
1952	Lynn Chandnois, Steelers		599	35.2
1953	Joe Arenas, 49ers	16	551	34.4
1954	Billy Reynolds, Browns	14	413	29.5
1955	Al Carmichael, Packers	14	418	29.9
1956	Tom Wilson, Rams		477	31.8
1957	Jon Arnett, Rams	18	504	28.0
1958	Ollie Matson, Cardinals	14	497	35.5
1959	Abe Woodson, 49ers	13	282	29.4
1960	Tom Moore, Packers	12	397	33. i
1961	Dick Bass, Rams	23	698	30.3
1962	Abe Woodson, 49ers	37	1.157	31.3
1963	Abe Woodson, 49ers		935	32.2
1964	Clarence Childs, Giants	34	987	29.0
1965	Tom Watkins, Lions	17	584	34.4
1966	Gale Sayers, Bears	23	718	31.2
1967	Travis Williams, Packers		739	41.1
1968	Preston Pearson, Colts		527	35.1
	· · · · · · · · · · · · · · · · · · ·	· -		30.1

•

### CHAMPIONSHIP PLAYOFFS 1952-LIONS 17-Browns 7

- 1933-BEARS 23-Giants 21 1933—BEARS 23—Giants 21 1934—GIANTS 30—Bears 13 1935—LIONS 26—Giants 7 1936—PACKERS 21—Boston Redskins 6 1937—WASH. REDSKINS 28—Bears 21 1938—GIANTS 23—Packers 17 1939—PACKERS 27—Giants 0 1940—BEARS 73—Giants 9 1941—BEARS 37—Giants 9 1942—BEDSKINS (d. Boars 6 1942-REDSKINS 14-Bears 6 1942—REDSKINS 14—Bears 6 1943—BEARS 41—Redskins 21 1944—PACKERS 14—Giants 7 1945—CLEVE. RAMS 15—Redskins 14 1946—BEARS 24—Giants 14 1947—CARDS 28—Eagles 21 1948—EAGLES 7—Cards 0 1949—EAGLES 14—L. A. Rams 0 1950—BROWNS 30—Rams 28 1951—DAMS 24 Parame 17 1951-RAMS 24-Browns 17

- - PRO BOWL GAME RESULTS
- 1951—AMERICAN 28, National 27 1951—AMERICAN 28, National 27 1952—NATIONAL 39, American 13 1953—NATIONAL 27, American 7 1954—EASTERN 20, Western 9 1955—WESTERN 26, Eastern 19 1956—EASTERN 31, Western 30 1957—WESTERN 19, Eastern 10 1958—WESTERN 28, Western 21 1960—WESTERN 38, Eastern 21
- 1934—CHICAGO BEARS 0—All-Stars 0 1935—CHICAGO BEARS 5—All-Stars 0 1936—DETROIT 7—All-Stars 7 1936—DEIROII /—Ali-Stats / 1937—ALL-STARS 6—Green Bay 0 1938—ALL-STARS 28—Washington 16 1939—N. Y. GIANTS 9—All-Stars 0 1940—GREEN BAY 45—All-Stars 28 1941—CHICAGO BEARS 37—All-Stars 13 1942-CHICAGO BEARS 21-All-Stars 0 1943-ALL-STARS 27-Washington 7 1944-CHICAGO BEARS 24-All-Stars 21 1945-GREEN BAY 19-All-Stars 7 1946-ALL-STARS 16-Los Angeles 0 1947—ALL-STARS 16—Chicago Bears 0 1948-CHICAGO CARDS 28-All-Stars 0 1949-PHILADELPHIA 38-All-Stars 0 1950-ALL-STARS 17-Philadelphia 7 1951-CLEVELAND 33-All-Stars 0

- 1953—LIONS 17—Browns 16 1954—BROWNS 56—Lions 10 1955—BROWNS 38—Rams 14 1955—BROWNS 38—Rams 14 1956—GIANTS 47—Bears 7 1957—LIONS 59—Browns 14 \*1958—COLTS 23—Giants 17 1959—COLTS 31—Giants 16 1960—EAGLES 17—Packers 13 1961—PACKERS 37—Giants 7 1962—PACKERS 16—Giants 7 
   1963—BERS 14—Giants 10

   1963—BERS 14—Giants 10

   1964—BROWNS 27—Colts 0

   1965—PACKERS 23—Browns 12

   1966—PACKERS 34—Cowboys 27

   1967—PACKERS 21—Cowboys 17

   1968—COLTS 34—Browns 0

   1968—COLTS 34—Browns 0
   \* Sudden Death Playoff
- - Inc.
     RESTERN
     35,
     Eastern
     31

     1962--WESTERN
     31,
     Eastern
     30

     1963--EASTERN
     30,
     Western
     20

     1964--WESTERN
     31,
     Eastern
     17

     1965--WESTERN
     34,
     Eastern
     17

     1965--WESTERN
     36,
     Western
     7

     1967--EASTERN
     36,
     Western
     10

     1968--WESTERN
     38,
     Eastern
     20

     1968--WESTERN
     18,
     Eastern
     20

     1964---WESTERN
     10,
     Eastern
     7

# ALL-STAR GAME RESULTS

1952-LOS ANGELES 10-All-Stars 7 1953—DETROIT 24—All-Stars 10 1954—DETROIT 31—All-Stars 6 1955-ALL-STARS 30-Cleveland 27 1956—CLEVELAND 26—All-Stars 0 1957—NEW YORK 22—All-Stars 12 1958-ALL-STARS 35-Detroit 19 1959—BALTIMORE 29—All-Stars 0 1960—BALTIMORE 33—All-Stars 7 1960—BALTIMORE 33—All-Stars 7 1961—PHILADELPHIA 28—All-Stars 14 1962—GREEN BAY 42—All-Stars 20 1963—ALL-STARS 21—Green Bay 17 1964—CHICAGO 28—All-Stars 17 1965—CLEVELAND 24—All-Stars 16 1966—GREEN BAY 38—All-Stars 0 1967—GREEN BAY 27—All-Stars 17

## PLAYOFF BOWL

1961—LIONS 17, Browns 16 1962—LIONS 18, Eagles 10 1963—LIONS 17, Steelers 10 1964—PACKERS 40, Browns 23 1965—CARDINALS 24, Packers 17

1966—PACKERS 35, Chiefs 10 1967—PACKERS 33, Raiders 14

1966—COLTS 35, Cowboys 3 1967—COLTS 20, Eagles 14 1968—RAMS 30, Browns 6 1968—COWBOYS 17, Vikings 13

ŝ.,

# NFL-AFL CHAMPIONSHIP GAME

1968-JETS 16, Colts 7

EASTERN DIVISION CHAMPIONSHIP GAME 1967-COWBOYS 52, Browns 14 1968-BROWNS 31, Cowboys 20 WESTERN DIVISION CHAMPIONSHIP GAME 1967-PACKERS 28, Rams 7 1968-COLTS 24, Vikings 14

### 1968 ALL-NFL SELECTIONS

(Selected by Associated Press, United Press International and Newspaper Enterprises Association)

### OFFENSE

Clifton McNeil, San Francisco (AP, UPI, NEA) Wide Receiver Wide Receiver Paul Warfield, Cleveland (UPI, NEA) WIDE RECEIVER BOB HAYES, DALLAS (AP) John Mackey, Baltimore (AP, UPI, NEA) Tight End RALPH NEELY, DALLAS (AP, UPI, NEA) TACKLE Tackle Bob Brown, Philadelphia (AP, NEA) Tackle Bob Vogel, Baltimore (UPI) Guard Gene Hickerson, Cleveland (AP, UPI, NEA) Howard Mudd, San Francisco (AP, UPI, NEA). Guard Mick Tingelhoff, Minnesota (AP, UPI, NEA) Center Quarterback Earl Morrall, Baltimore (AP, UPI, NEA) Running Back Leroy Kelly, Cleveland (AP, UPI, NEA) Gale Savers, Chicago (AP, UPI, NEA) Running Back

### DEFENSE

Deacon Jones, Los Angeles (AP, UPI, NEA)	End
Carl Eller, Minnesota (AP, UPI, NEA)	End
Merlin Olsen, Los Angeles (AP, UPI, NEA)	Tackle
BOB LILLY, DALLAS (AP, UPI, NEA)	TACKLE
Dick Butkus, Chicago (AP, UPI, NEA)	Linebacker
Mike Curtis, Baltimore (AP, UPI)	Linebacker
CHUCK HOWLEY, DALLAS (AP, NEA)	LINEBACKER
Dave Robinson, Green Bay (UPI, NEA)	Linebacker
Lem Barney, Detroit (AP, UPI, NEA)	. Halfback
Bob Boyd, Baltimore (AP, UPI)	Halfback
CORNELL GREEN, DALLAS (NEA)	HALFBACK
Larry Wilson, St. Louis (AP, UPI, NEA)	Safety
Ed Meador, Los Angeles (AP)	Safety
Willie Wood, Green Bay (UPI)	Safety
Rick Volk, Baltimore (NEA)	Safety

# **Cowboys All-Time Pre-Season Results**

# 1960 (1-5-0)

10	San Francisco (22,000) @ Seattle	16
13	St. Louis (14,000) @ San Antonio	20
10	Baltimore (40,000) @ Dallas	14
14	New York (10,663) @ Louisville	3
14	Los Angeles (13,500) @ Pendleton	49
23	Green Bay (20,121) @ Minn.	28

### 1961 (2-3-0)

38	Minnesota (4,954) @ Sioux Fails	13
7	Green Bay (30,000) @ Dallas	30
10	N. Y. (21,500) @ Albuquerque	28
35	Baltimore (19,000) @ Norman	24
10	S. F. (22,130) @ Sacramento	24

### 1962 (0-5-0)

7	Green Bay (54,500) @ Dallas	31
24	Detroit (77,683) @ Cleveland	35
10	Baltimore (14,000) @ Roanoke	24
7	S. F. (20,000) @ Sacramento	26
26	Minnesota (12,500) @ Atlanta	45

### 1963 (3-2-0)

17	Los Angeles (70,675) @ L. A.	14
10	Green Bay (53,121) @ Dallas	31
17		20
37	S. F. (9,927) @ Bakersfield	24
27	Detroit (51,218) @ New Orleans	17

### 1964 (1-4-0)

6	Los Angeles (57,450) @ L. A.	17
34	S. F. (24,679) @ Portland	23
16	Los Angeles (30,565) @ Portland	25
3	Green Bay (60,057) @ Dallas	35
6	Chicago (35,000) @ New Orleans	21

### 1965 (2-3-0)

0	Los Angeles (31,579) @ L. A.	9
7	San Francisco (24,837) @ Portland	27
21	Green Bay (67,954) @ Dallas	12
17	Minn. (41,500) @ Birmingham	57
34	Chicago (33,525) @ Tulsa	21

## 1966 (5-0-0)

24	San Francisco (28,899)	@	S. F.	13
20	Los Angeles (44,217)	œ	L. A.	10
21	Green Bay (75,504)		Dallas	
20	Detroit (31,250)	@	Tulsa	10
28	Minnesota (58,316)	@	Dallas	24

### 1967 (2-3-0)

6	Los Angeles (57,595) @ L. A	. 20
30	San Francisco (31,212) @ S. F	
3	Green Bay (78,087) @ Dalla	s 20
30	Houston (53,125) @ Housto	n 17
7	Baltimore (58,492) @ Dalla	s 33

### 1968 (3-3-0)

30	Chicago (14,578) @ Canton	24
16	San Francisco (27,530) @ S. F.	14
42	Los Angeles (64,978) @ L. A.	10
31	Green Bay (72,014) @ Dallas	27
33	Houston (52,289) @ Houston	19
16	Baltimore (69,520) @ Dallas	10

### CLUB-BY-CLUB 1968 SEASON RECORDS

	ATLANTA			BALTIMORE			CHICAGO			CLEVELAND	
7	(2-12) Minnesota	47	27	(13-1)	10		(7-7) Washington	38	24	(10-4)	
	*Baltimore	47 28	27	San Francisco Atlanta	20	28	Detroit	38 42	24	New Orleans Dallas	10 28
13	San Francisco	28	41	Pittsburgh	7	27	Minnesota	17		Los Angeles	24
	°Green Bay	38	28	°Chicago	7	7	Baltimore	28	31	Pittsburgh	24
24 14	*New York Los Angeles	21 27	42 20	San Francisco °Cleveland	14 30	10 29	° Detroit	28 16	21 30	°St. Louis Baltimore	27
7	Cleveland	30	20	°Los Angeles	10		° Minnesota	24		°Atlanta	20 7
21	*Pittsburgh	41	26	New York	õ	13	Green Bay	10	33	San Francisco	21
	*Los Angeles	17	27	Detroit	10	27	°San Francisco	19		°New Orleans	17
16 12	Chicago St. Louis	13 17	27 21	°St. Louis °Minnesota	0	13	°Atlanta	16 34	45 47	Pittsburgh	24
0	Baltimore	44	44	°Atlanta	ő	3 23	°Dallas New Orleans	17		°Philadelphia °New York	13 10
7	* Detroit	24	16	Green Bay	3	17	Los Angeles	16	24	Washington	21
12	*San Francisco	14	28	Los Angeles	24	27	°Green Bay	28	16	St. Louis	27
170		389	402		144	250		333	394		273
	DALLAS			(4-8-2)			GREEN BAY (6-7-1)		1	LOS ANGELES	
59	• Detroit	13	13	Dallas	59	30	°Philadelphia	13	24	St. Louis	13
	*Cleveland	7	42	°Chicago	0	13	*Minnesota (Mil		45	°Pittsburgh	10
45 27	Philadelphia St. Louis	13	23 10	Green Bay	17	17 38	° Detroit Atlanta	23	24 24	Cleveland	6
	*Philadelphia	10 14	28	Minnesota Chicago	24 10	14	°Los Angeles	'	16	San Francisco Green Bay(Mil	10 ) 14
20	Minnesota	7		°Green Bay	14	• •	(Mil)	16	27	*Atlanta	14
17	*Green Bay	28	7	San Francisco	14	14	Detroit	14	10	Baltimore	27
17 21	New Orleans *New York	3	7	Los Angeles	10	28 10	Dallas °Chicago	17 13	10 17	° Detroit Atlanta	7
44	Washington	27 24		°Baltimore °Minnesota	17 13	10	Minnesota	14	20	San Francisco	10 20
34	Chicago	3	20	New Orleans	20	29	°New Orleans		24	*New York	21
29	*Washington	20	0	° Philadelphia	12		(Mil)	7	31	Minnesota	3
28 28	*Pittsburgh	7	24	Atlanta	7	27 20	Washington San Francisco	7 27	16 24	°Chicago °Baltimore	17 28
431	New York	10	3	Washington	14	- 20	°Baltimore	16	312	Baitimore	
431		186	207		241	28	Chicago	27	312		200
						281		227			
						201		221			
	MINNESOTA			NEW ORLEANS	5	201	NEW YORK	221		PHILADELPHI	4
47	(8-6) *Atlanta	7	10	(4-9-1) °Cleveland	24	34	(7-7) Pittsburgh	20	13	(2-12) Green Bay	30
26	(8-6) *Atlanta Green Bay(Mil)	13	10 37	(4-9-1) °Cleveland °Washington	24 17	34 34	(7-7) Pittsburgh Philadelphia	20 25	13 25	(2-12) Green Bay °New York	30 34
26 17 24	(8-6) *Atlanta Green Bay(Mil) *Chicago *Detroit		10	(4-9-1) °Cleveland °Washington °St. Louis	24 17 21	34 34 48	(7-7) Pittsburgh Philadelphia *Washington	20 25 21	13 25 13	(2-12) Green Bay *New York *Dallas	30 34 45
26 17 24 17	(8-6) *Atlanta Green Bay(Mil) *Chicago *Detroit New Orleans	13 27 10 20	10 37 20	(4-9-1) °Cleveland °Washington °St. Louis New York	24 17	34 34	(7-7) Pittsburgh Philadelphia °Washington °New Orleans Atlanta	20 25	13 25	(2-12) Green Bay *New York *Dallas Washington Dallas	30 34
26 17 24 17 7	(8-6) *Atlanta Green Bay(Mil) *Chicago *Detroit New Orleans *Dallas	13 27 10 20 20	10 37 20 21 20 16	(4-9-1) °Cleveland °Washington °St. Louis New York °Minnesota Pittsburgh	24 17 21 38 17 12	34 34 48 38 21 10	(7-7) Pittsburgh Philadelphia *Washington *New Orleans Atlanta *San Francisco	20 25 21 21 24 26	13 25 13 14 14 16	(2-12) Green Bay *New York *Dallas Washington Dallas *Chicago	30 34 45 17 34 29
26 17 24 17	(8-6) *Atlanta Green Bay(Mil) *Chicago *Detroit New Orleans *Dallas Chicago	13 27 10 20 20 26	10 37 20 21 20 16 17	(4-9-1) °Cleveland °Washington °St. Louis New York °Minnesota Pittsburgh St. Louis	24 17 21 38 17 12 31	34 34 48 38 21 10 13	(7-7) Pittsburgh Philadelphia *Washington *New Orleans Atlanta *San Francisco Washington	20 25 21 21 24 26 10	13 25 13 14 14 16 3	(2-12) Green Bay *New York *Dallas Washington Dallas *Chicago Pittsburgh	30 34 45 17 34 29 6
26 17 24 17 7 24 27 14	(8-6) *Atlanta Green Bay(Mil) *Chicago *Detroit New Orleans *Dallas Chicago *Washington *Green Bay	13 27 10 20 20	10 37 20 21 20 16	(4-9-1) °Cleveland °Washington °St. Louis New York °Minnesota Pittsburgh St. Louis	24 17 21 38 17 12	34 34 48 38 21 10	(7-7) Pittsburgh Philadelphia *Washington *New Orleans Atlanta *San Francisco	20 25 21 21 24 26	13 25 13 14 14 16	(2-12) Green Bay <sup>o</sup> New York <sup>o</sup> Dallas Washington Dallas <sup>o</sup> Chicago Pittsburgh <sup>o</sup> St. Louis	30 34 45 17 34 29 6 45
26 17 24 17 7 24 27 14 13	(8-6) *Atlanta Green Bay(Mil) *Chicago *Detroit New Orleans *Dallas Chicago *Washington *Green Bay Detroit	13 27 10 20 20 26 14 10 6	10 37 20 21 20 16 17 3 17 7	(4-9-1) *Cleveland *Washington *St. Louis New York *Minnesota Pittsburgh St. Louis *Dallas Cleveland Green Bay(Mill	24 17 21 38 17 12 31 17 35 29	34 34 48 38 21 10 13 0	(7-7) Pittsburgh Philadelphia *Washington *New Orleans Atlanta *San Francisco Washington *Baltimore Dallas *Philadelphia	20 25 21 24 26 10 26 21 6	13 25 13 14 14 16 3 17 10 6	(2-12) Green Bay *New York *Dallas Washington Dallas *Chicago Pittsburgh *St. Louis *Washington New York	30 34 45 17 34 29 6 45 16 7
26 17 24 17 24 27 14 13 9	(8-6) Atlanta Green Bay(Mil) *Chicago *Detroit New Orleans *Dallas Chicago *Washington *Green Bay Detroit BaltImore	13 27 10 20 20 26 14 10 6 21	10 37 20 21 20 16 17 3 17 7 20	(4-9-1) *Cleveland *Washington *St. Louis New York Minnesota Pittsburgh St. Louis *Dallas Cleveland Green Bay(Mil) Detroit	24 17 21 38 17 12 31 17 35 29 20	34 34 38 21 10 13 0 27 7 21	(7-7) Pittsburgh Philadelphia °Washington °New Orleans Atlanta °San Francisco Washington °Baltimore Dallas °Philadelphia Los Angeles	20 25 21 24 26 10 26 21 6 24	13 25 13 14 14 16 3 17 10 6 13	(2-12) Green Bay New York Dallas Washington Dallas Chicago Pittsburgh St. Louis Washington New York Cleveland	30 34 45 17 34 29 6 45 16 7 47
26 17 24 17 7 24 27 14 13	(8-6) Atlanta Green Bay(Mil) *Chicago *Datroit New Orleans *Dallas Chicago *Washington *Green Bay Detroit Baltimore *Los Angeles	13 27 10 20 20 26 14 10 6 21 31	10 37 20 21 20 16 17 3 17 7 20	(4-9-1) * Cleveland * Washington * St. Louis New York * Minnesota Pittsburgh St. Louis * Dallas Cleveland Green Bay(MII) Detroit * Chicago	24 17 21 38 17 12 31 17 35 29 20 23	34 34 48 38 21 10 13 0 27 7 21	(7-7) Pittsburgh Philadelphia °Washington °New Orleans Atlanta °San Francisco Washington °Baltimore Dallas °Philadelphia Los Angeles Cleveland	20 25 21 24 26 10 26 21 6 24 45	13 25 13 14 14 16 3 17 10 6 13	(2-12) Green Bay *New York *Dallas Washington Dallas *Chicago Pittsburgh *St. Louis *Washington New York Cleveland Detroit	30 34 45 17 34 29 6 45 16 7 47 0
26 17 24 17 24 27 14 13 9 3	(8-6) Atlanta Green Bay(Mil) *Chicago *Detroit New Orleans *Dallas Chicago *Washington *Green Bay Detroit BaltImore	13 27 10 20 20 26 14 10 6 21	10 37 20 21 20 16 17 3 17 7 20	(4-9-1) * Cleveland * Washington * St. Louis New York * Minnesota Pittsburgh St. Louis * Dallas Cleveland Green Bay(Mil) Detroit * Chicago Philadelphia	24 17 21 38 17 12 31 17 35 29 20	34 34 48 38 21 10 13 0 27 7 21 10 21	(7-7) Pittsburgh Philadelphia *Washington *New Orleans Atlanta *San Francisco Washington Baltimore Dallas *Philadelphia Los Angeles Cleveland *St. Louis	20 25 21 24 26 10 26 21 6 24	13 25 13 14 14 16 3 17 10 6 13	(2-12) Green Bay * New York Dallas Washington Dallas * Chicago Pittsburgh * St. Louis * St. Louis * Washington New York Cleveland Detroit * New Orleans	30 34 45 17 34 29 6 45 16 7 47
26 17 24 17 24 27 14 13 9 30	(8-6) Atlanta Green Bay(Mil) *Chicago *Datroit New Orleans *Dallas Chicago *Washington *Green Bay Detroit Baltimore *Los Angeles San Francisco	13 27 10 20 20 26 14 10 6 21 31 20	10 37 20 21 20 16 17 3 17 7 20 17	(4-9-1) *Cleveland *Uashington *St. Louis New York *Minnesota Pittsburgh St. Louis *Dallas Cleveland Green Bay(Mil) Detroit *Chicago Philadelphia *Pittsburgh	24 17 21 38 17 12 31 17 35 29 20 23 29	34 34 48 38 21 10 13 0 27 7 21	(7-7) Pittsburgh Philadelphia °Washington °New Orleans Atlanta °San Francisco Washington °Baltimore Dallas °Philadelphia Los Angeles Cleveland	20 25 21 24 26 10 26 21 6 24 45 28	13 25 13 14 16 3 17 10 6 13 12 29	(2-12) Green Bay *New York *Dallas Washington Dallas *Chicago Pittsburgh *St. Louis *Washington New York Cleveland Detroit *New Orleans *Minnesota	30 34 45 17 34 29 6 45 16 7 47 0 17
26 17 24 17 24 27 14 13 9 30 24	(8-6) *Atlanta Green Bay(Mil) *Chicago *Detroit New Orleans Oballas Chicago *Washington *Green Bay Detroit Baltimore *Los Angeles San Francisco Philadelphia PITTSBURGH (2-11-1)	13 27 10 20 26 14 10 6 21 31 20 17	10 37 20 21 20 16 17 3 17 20 17 27 24	(4-9-1) *Cleveland *Washington *St. Louis New York *Minnesota Pittsburgh St. Louis *Dallas Cleveland Green Bay(Mil) Detroit *Chicago Philadelphia *Pittsburgh ST. LOUIS	24 17 21 38 17 12 31 17 35 29 20 23 29 14	34 34 38 21 10 13 0 27 7 21 10 294	(7-7) Pittsburgh Philadelphia *Washington *New Orleans Atlanta *San Francisco Washington *Baltimore Dallas *Philadelphia Los Angeles Cleveland *St. Louis *Dallas	20 25 21 21 24 26 10 26 21 6 24 45 28 28 325	13 25 13 14 14 16 3 17 10 6 13 12 29 17	(2-12) Green Bay *New York *Dallas Washington Dallas *Chicago Pittsburgh *St. Louis *Washington New York Cleveland Detroit *New Orleans *Minnesota	30 34 45 17 34 29 6 45 16 7 47 0 17 47 0 17 24 351
26 17 24 17 7 24 27 14 13 9 30 24 282 20	(8-6) Atlanta Green Bay(Mil) *Chicago *Detroit New Orleans Chicago *Washington *Green Bay Detroit Baltimore *Los Angeles San Francisco Philadelphia PITTSBURGH (2-11-1) *New York	13 27 10 20 26 14 10 6 21 31 20 17	10 37 20 21 20 16 17 3 17 20 17 27 24	(4-9-1) *Cleveland *Washington *St. Louis New York *Minnesota Pittsburgh St. Louis *Dallas Cleveland Green Bay(Mil) Detroit *Chicago Philadelphia *Pittsburgh ST. LOUIS (9-4-1)	24 17 21 38 17 12 31 17 35 29 20 23 29 14	34 48 38 21 10 27 7 21 10 294 <b>S</b>	(7-7) Pittsburgh Philadelphia *Washington *New Orleans Atlanta *San Francisco Washington *Baltimore Dallas *Philadelphia Los Angeles Cleveland *St. Louis *Dallas	20 25 21 21 24 26 10 26 21 6 24 45 28 28 325	13 25 13 14 14 16 3 17 10 6 13 12 29 17	(2-12) Green Bay *New York *Dallas Washington Dallas *Chicago Pittsburgh *St. Louis *Washington New York Cleveland Detroit *New Orleans *Minnesota *MASHINGTOI (5-9) Chicago	30 34 45 17 34 29 6 45 16 7 47 0 17 47 0 17 24 351
26 17 24 17 24 27 14 13 9 30 24 282 20 10	(8-6) *Atlanta Green Bay(Mil) *Chicago *Detroit New Orleans Chicago *Washington *Green Bay Detroit Baltimore *Los Angeles PITTSBURGH (2-11-1) *New York Los Angeles	13 27 10 20 26 14 10 6 21 31 20 17 242 34 45	10 37 20 21 16 17 3 17 20 16 17 20 17 21 24 246	(4-9-1) *Cleveland *Washington *St. Louis New York *Minnesota Pittsburgh St. Louis *Dallas Cleveland Green Bay(MII) Detroit *Chicago Philadelphia *Pittsburgh ST. LOUIS (9-4-1) *Los Angeles San Francisco	24 17 21 38 17 12 31 17 35 20 23 29 14 327 24 35	34 48 38 21 10 13 3 0 27 7 21 10 21 10 21 294 <b>S</b> 10 35	(7-7) Pittsburgh Philadelphia *Washington *San Francisco Washington Baltimore Dallas *Philadelphia Los Angeles Cleveland *St. Louis *Dallas AN FRANCISCO (7-6-1) Baltimore *St. Louis	20 25 21 24 26 10 26 24 45 28 325 325 <b>:0</b>	13 25 13 14 14 16 3 17 10 6 13 12 29 17 202 38 17	(2-12) Green Bay * New York * Dallas Washington Dallas * Chicago Pittsburgh * St. Louis * St. Louis * Washington New York Cleveland Detroit * New Orleans * Minnesota WASHINGTOI (5-9) Chicago New Orleans	30 34 45 17 34 29 6 45 16 45 16 7 7 47 0 17 24 351 <b>V</b> 28 37
26 17 24 17 24 27 14 13 9 30 24 282 20 10 7	(8-6) Atlanta Green Bay(Mil) °Chicago Detroit New Orleans Oblailas Chicago °Washington °Green Bay Detroit Baltimore *Los Angeles San Francisco Philadelphia PITTSBURGH (2-11-1) *New York Los Angeles *Baltimore	13 27 10 20 26 14 10 6 21 31 20 17 242 34 45 41	10 37 20 16 17 37 20 17 20 17 20 17 24 246 13 246	(4-9-1) *Cleveland *Uashington *St. Louis New York *Minnesota Pittsburgh St. Louis *Dallas Cleveland Green Bay(Mil) Detroit *Chicago Philadelphia *Pittsburgh <b>ST. LOUIS</b> (9-4-1) *Los Angeles San Francisco New Orleans	24 17 21 38 17 12 317 35 29 20 23 29 20 23 29 14 327 24 327	34 34 48 38 10 13 0 27 7 21 10 294 <b>\$</b> 10 35 28	(7-7) Pittsburgh Philadelphia *Washington *San Francisco Washington *Baltimore Dallas *Philadelphia Los Angeles Cleveland *St. Louis *St. Louis *St. Louis *Atlanta	20 25 21 24 26 10 26 21 6 24 28 325 325 <b>:0</b>	13 25 13 14 14 16 3 17 0 6 13 12 297 17 202 387 202	(2-12) Green Bay *New York *Dallas Washington Dallas *Chicago Pittsburgh *St. Louis *Washington New York Cleveland Detroit *New Orleans *Minnesota *Minnesota	30 34 45 17 34 29 6 45 16 7 47 0 7 47 0 7 47 0 7 24 351 <b>N</b> 28 37 48
26 17 24 17 24 27 14 13 9 30 24 282 20 10 7 24 282	(8-6) *Atlanta Green Bay(Mil) *Chicago *Detroit New Orleans Oticago *Washington *Green Bay Detroit BaltImore *Los Angeles San Francisco Philadelphia PITTSBURGH (2-11-1) *New York Los Angeles *Baltimore Cleveland Washington	13 27 10 20 20 20 14 10 6 21 31 20 17 242 34 45	10 37 20 21 16 17 3 17 20 16 17 20 17 21 24 246	(4-9-1) *Cleveland *Washington *St. Louis New York *Minnesota Pittsburgh St. Louis *Dallas Cleveland Green Bay(Mil) Detroit *Chicago Philadelphia *Pittsburgh <b>ST. LOUIS</b> (9-4-1) *Los Angeles San Francisco New Orleans *Dallas Cleveland	24 17 21 38 17 12 31 17 35 20 23 29 14 327 24 35	34 48 38 21 10 13 3 0 27 7 21 10 21 10 21 294 <b>S</b> 10 35	(7-7) Pittsburgh Philadelphia *Washington *San Francisco Washington Baltimore Dallas *Philadelphia Los Angeles Cleveland *St. Louis *Dallas AN FRANCISCO (7-6-1) Baltimore *St. Louis *Atlanta Los Angeles	20 25 21 24 26 10 26 24 45 28 325 325 <b>:0</b>	13 25 13 14 14 16 3 17 10 6 13 12 29 17 202 38 17	(2-12) Green Bay *New York *Dallas Washington Dallas *Chicago Pittsburgh *St. Louis *Washington New York Cleveland Detroit *New Orleans *Minnesota <b>WASHINGTOI</b> (5-9) Chicago New Orleans New York *Philadelphia *Pittsburgh	30 34 45 17 34 29 6 45 16 45 16 7 7 47 0 17 24 351 <b>V</b> 28 37
26 17 24 17 24 27 13 9 30 24 282 20 10 7 24 282 20 10 7 24 13 282	(8-6) *Atlanta Green Bay(Mil) *Chicago *Detroit New Orleans Chicago *Washington *Green Bay Detroit Baltimore *Los Angeles San Francisco Philadelphia PITTSBURGH (2-11-1) *New York Los Angeles *Baltimore Cleveland Washington *New Orleans	13 27 10 20 20 20 20 20 20 20 20 20 20 20 20 20	10 37 20 16 17 7 20 17 20 17 7 24 246 13 17 21 10 0 27 24	(4-9-1) *Cleveland *Washington *St. Louis New York *Minnesota Pittsburgh St. Louis *Dallas Cleveland Green Bay(MII) Detroit *Chicago Philadelphia *Pittsburgh ST. LOUIS (9-4-1) *Los Angeles San Francisco New Orleans Cleveland *Dallas Cleveland *Dallas Cleveland *Dallas Cleveland *Dallas Cleveland *Dallas Cleveland *Dallas Cleveland *Dallas Cleveland *Dallas Cleveland *Dallas Cleveland *Dallas	24 17 21 38 17 12 31 17 35 20 23 29 14 327 24 35 20 27 21 14	34 34 48 38 21 10 27 7 21 10 21 10 214 10 294 <b>S</b> 10 3282 10 14 26	(7-7) Pittsburgh Philadelphia *Washington *New Orleans Atlanta *San Francisco Washington *Baltimore Dallas *Philadelphia Los Angeles Cleveland *St. Louis *Dallas <b>AN FRANCISC</b> (7-6-1) Baltimore *St. Louis *Atlanta Los Angeles *Atlanta New York	20 25 21 21 24 26 20 21 21 24 26 21 20 26 21 27 325 325 325 325 325 325 325 325 325 325	13 255 13 14 14 16 3 17 10 6 13 12 29 9 20 20 20 20 20 20 20 20 20 20 20 20 20	(2-12) Green Bay *New York Dallas Washington Dallas *Chicago Pittsburgh *St. Louis *Washington New York Cleveland Detroit *New Orleans New York (5-9) Chicago New Orleans New York *Philadelphia *Philadelphia *St. Louis	30 34 45 17 34 29 65 16 7 45 16 7 7 45 16 7 7 17 24 351 8 351 8 37 48 14 13 41
26 17 24 17 7 24 27 14 13 30 24 282 20 10 7 24 13 16	(8-6) *Atlanta Green Bay(Mil) *Chicago *Detroit New Orleans Chicago *Washington *Green Bay Detroit Baltimore *Los Angeles San Francisco Philadelphia <b>PITTSBURGH</b> (2-11-1) *New York Los Angeles *Baltimore Cleveland Washington *New Orleans *Philadelphia	13 27 10 20 20 26 44 14 10 20 26 41 31 20 27 242 34 45 41 31 16 16 3	10 37 20 21 20 16 17 7 7 20 17 17 24 246 13 17 21 10 27 41 13	(4-9-1) *Cleveland *Washington *St. Louis New York *Minnesota Pittsburgh St. Louis *Dallas Cleveland Green Bay(Mil) Detroit *Chicago Philadelphia *Pittsburgh <b>ST. LOUIS</b> (9-4-1) *Los Angeles San Francisco New Orleans *Dallas Cleveland *Washington *New Orleans	24 17 21 38 17 12 31 17 5 35 29 20 23 29 20 23 29 20 23 29 20 23 29 20 23 29 20 23 29 20 23 29 20 23 29 20 23 29 20 20 23 27 14 7 21 17 5 17 20 20 20 20 20 20 20 20 20 20 20 20 20	34 34 48 38 21 10 27 7 7 7 21 10 294 <b>S</b> 10 355 288 10 14 264 14	(7-7) Pittsburgh Philadelphia *Washington *San Francisco Washington *San Francisco Washington *Baltimore Dallas *Philadelphia Los Angeles Cleveland *St. Louis *Dallas AN FRANCISC (7-6-1) Baltimore *St. Louis *Atlanta Los Angeles *Baltimore New York Detroit	200 25 21 24 46 20 26 21 21 24 46 26 24 45 28 325 325 325 325 325 325 327 17 13 34 42 10 7 7	13 255 13 14 14 16 13 17 10 6 13 12 29 17 202 202 388 17 202 387 17 16 14 10 17 16 14 10	(2-12) Green Bay * New York * Dallas Washington Dallas * Chicago Pittsburgh * St. Louis * St. Louis * New York Cleveland Detroit * New Orleans * Minnesota <b>WASHINGTOI</b> (5-9) Chicago New York * Philadelphia * Pittsburgh St. Louis * New York	30 34 45 17 34 29 6 45 16 45 16 7 7 7 7 24 351 <b>N</b> 28 37 48 37 48 13 41 13
26 17 24 17 24 27 13 9 30 24 282 20 10 7 24 282 20 10 7 24 13 282	(8-6) *Atlanta Green Bay(Mil) *Chicago *Detroit New Orleans Chicago *Washington *Green Bay Detroit Baltimore *Los Angeles San Francisco Philadelphia <b>PITTSBURGH</b> (2-11-1) *New York Los Angeles *Baltimore Cleveland Washington *New Orleans *Philadelphia Atlanta St. Louis	13 27 10 20 20 20 20 20 20 20 20 20 20 20 20 20	10 37 20 16 17 7 20 17 20 17 7 24 246 13 17 21 10 0 27 24	(4-9-1) *Cleveland *Uashington *St. Louis New York *Minnesota Pittsburgh St. Louis *Dallas Cleveland Green Bay(Mil: Detroit *Chicago Philadelphia *Pittsburgh <b>ST. LOUIS</b> (9-4-1) *Dtos Angeles San Francisco New Orleans *Washington *Washington *New Orleans	24 17 21 38 17 12 31 17 35 29 20 23 29 20 23 29 20 23 29 20 23 29 14 327 21 1327 21 14 177 17 17 17 12 13 12 17 12 13 17 12 13 17 12 13 17 17 12 13 17 12 13 17 12 13 17 12 13 17 17 12 13 17 17 12 13 17 12 12 13 12 17 12 13 17 12 12 13 12 17 12 13 12 12 13 12 12 13 12 12 13 17 12 13 17 12 13 17 12 12 12 13 12 12 13 12 12 13 11 17 13 12 11 17 13 12 11 17 11 11 17 11 11 11 11 11 11 11 11	34 34 48 38 21 10 27 7 21 10 21 10 214 10 294 <b>S</b> 10 3282 10 14 26	(7-7) Pittsburgh Philadelphia *Washington *New Orleans Atlanta *San Francisco Washington *Baltimore Dallas *Philadelphia Los Angeles Cleveland *St. Louis *Dallas <b>AN FRANCISC</b> (7-6-1) Baltimore *St. Louis *Atlanta Los Angeles *Atlanta Los Angeles *Atlanta Los Angeles *Baltimore	20 25 21 21 24 26 20 21 21 24 26 21 20 26 21 27 325 325 325 325 325 325 325 325 325 325	13 255 13 14 14 16 3 17 10 6 13 12 29 9 20 20 20 20 20 20 20 20 20 20 20 20 20	(2-12) Green Bay *New York Dallas Washington Dallas *Chicago Pittsburgh *St. Louis *Washington New York Cleveland Detroit *New Orleans *Minnesota *Minnesota *Philadelphia *Pittsburgh St. Louis *New York	30 34 45 17 34 29 65 16 7 45 16 7 7 45 16 7 7 17 24 351 8 351 8 37 48 14 13 41
26 177 24 17 7 7 27 14 27 27 14 13 300 24 282 200 100 7 24 13 12 26 41 282	(8-6) *Atlanta Green Bay(Mil) *Chicago *Detroit New Orleans Oblicas Chicago *Washington *Green Bay Detroit BaltImore *Los Angeles San Francisco Philadelphia <b>PITTSBURGH</b> (2-11-1) *New York Los Angeles *Baltimore Cleveland Washington *New Orleans *Philadelphia Atlanta St. Louis *Cleveland	13 27 10 20 20 26 14 10 6 21 13 20 20 26 4 11 20 20 20 20 20 20 20 20 20 20 20 20 20	10 37 20 21 20 16 17 3 3 17 7 20 17 24 246 246 13 3 17 21 10 27 41 31 45 288 0	(4-9-1) *Cleveland *Washington *St. Louis New York *Minnesota Pittsburgh St. Louis *Dallas Cleveland Green Bay(Mil) Detroit *Chicago Philadelphia *Pittsburgh <b>ST. LOUIS</b> (9-4-1) *Los Angeles San Francisco New Orleans *Dallas Cleveland *Washington *New Orleans Philadelphia *Pittsburgh Baltimore	24 17 21 38 17 12 31 17 35 20 20 23 29 14 327 20 14 327 21 14 327 21 17 7 21 35 20 0 27 21 32 7 21 27 20 23 29 14 327 20 27 20 27 20 20 20 20 20 20 20 20 20 20 20 20 20	34 48 38 21 13 0 7 21 10 294 <b>\$</b> 10 355 288 10 355 280 14 264 21 19 20	(7-7) Pittsburgh Philadelphia *Washington *Sam Francisco Washington *Baltimore Dallas *Philadelphia Los Angeles Cleveland *Cleveland *Cleveland *Cleveland *Cleveland *Cleveland *Cr-6-1) Baltimore *St. Louis *Atlanta Los Angeles *Baltimore *Baltimore *St. Couis *Atlanta Los Angeles	200 255 211 211 24 26 21 6 6 21 6 6 21 6 6 21 5 28 8 28 28 325 5 0 7 7 13 32 27 17 7 33 227 20 25 21 21 21 21 21 25 21 21 25 25 21 25 25 21 21 25 25 25 25 25 25 25 25 25 25 25 25 25	13 25 13 14 14 16 3 17 10 6 13 12 29 9 29 20 20 20 20 20 20 20 20 20 20 20 20 20	(2-12) Green Bay *New York *Dallas Washington Dallas *Chicago Pittsburgh *St. Louis *Washington New York Cleveland Detroit *New Orleans *Minnesota *Minnesota *Philadelphia *Itusburgh St. Louis *New York *Philadelphia *Dallas	$\begin{array}{c} 30\\ 34\\ 45\\ 17\\ 34\\ 29\\ 6\\ 45\\ 16\\ 7\\ 47\\ 0\\ 17\\ 24\\ 351\\ 1\\ 351\\ 1\\ 28\\ 37\\ 48\\ 14\\ 13\\ 27\\ 10\\ 0\\ 44\\ 13\\ 41\\ 13\\ 27\\ 10\\ 0\\ 44\\ 14\\ 13\\ 27\\ 10\\ 0\\ 44\\ 14\\ 13\\ 27\\ 10\\ 0\\ 44\\ 14\\ 13\\ 27\\ 10\\ 14\\ 14\\ 14\\ 13\\ 27\\ 10\\ 14\\ 14\\ 14\\ 13\\ 27\\ 10\\ 14\\ 14\\ 14\\ 13\\ 27\\ 10\\ 14\\ 14\\ 14\\ 13\\ 27\\ 10\\ 14\\ 14\\ 14\\ 13\\ 27\\ 10\\ 14\\ 14\\ 14\\ 14\\ 14\\ 14\\ 14\\ 14\\ 14\\ 14$
26 177 24 17 24 27 14 13 30 24 282 200 7 7 24 41 13 12 282 200 7 7 24 41 282 200 7 7 24 282 200 10 7 24 282 200 20 24 24 282 20 20 24 24 24 24 24 24 24 24 24 24 24 24 24	(8-6) Atlanta Green Bay(Mil) Ochicago Detroit New Orleans Obalias Chicago Washington Green Bay Detroit Baltimore San Francisco Philadelphia PITTSBURGH (2-11-1) New York Los Angeles Baltimore Cleveland Washington New Orleans Philadelphia Atlanta St. Louis Claveland San Francisco	13 27 10 20 20 26 6 41 10 6 21 21 242 34 45 31 16 6 3 21 242 34 5 45 5	10 37 20 21 20 16 17 7 7 20 17 17 24 246 13 17 21 10 27 41 31 32 28 0 0 7 17	(4-9-1) *Cleveland *Washington *St. Louis New York *Minnesota Pittsburgh St. Louis *Dallas Cleveland Green Bay(MII) Detroit *Chicago Philadelphia *Pittsburgh <b>ST. LOUIS</b> (9-4-1) *Los Angeles San Francisco New Orleans *Dallas Cleveland *Dallas *Dallas *Dallas *Pittsburgh *Dallas *Pittsburgh Baltimore *Atlanta	24 17 21 38 17 12 31 17 7 35 20 23 29 14 327 20 23 29 14 327 21 14 17 7 7 12 20 20 23 29 14 327 20 12 327 20 12 32 7 20 12 32 7 20 20 20 20 20 20 20 20 20 20 20 20 20	34 34 38 38 21 100 27 7 21 100 294 <b>S</b> 100 355 288 100 355 288 100 355 288 100 14 264 14 264 204 14 204 204 204 204 204 204 204 204 204 20	(7-7) Pittsburgh Philadelphia *Washington *San Francisco Washington Baltimore Dallas *Philadelphia Los Angeles Cleveland *St. Louis *Dallas <b>AN FRANCISC</b> (7-6-1) Baltimore *St. Louis *Atlanta Los Angeles *Baltimore *St. Louis *Atlanta Los Angeles *Baltimore New York Detroit *Cleveland Chicago *Los Angeles	20 25 21 24 26 21 24 26 21 24 26 21 26 22 28 325 325 325 325 327 17 7 3 327 7 7 3 327 20 20 27 20 25 21 24 24 25 25 21 24 25 25 25 21 24 25 25 25 25 25 25 25 25 25 25 25 25 25	13 25 13 14 14 14 16 3 17 202 29 17 202 38 17 202 38 17 21 17 16 14 14 14 14 14 14 14 7	(2-12) Green Bay * New York * Dallas Washington Dallas * Chicago Pittsburgh * St. Louis * Washington New York Cleveland Detroit * New Orleans * Minnesota * Philadelphia * Philadelphia * Detissburgh St. Louis * New York * Philadelphia * Philadelphia * Detissent * New York * Chicago New York * Philadelphia * Philadelphia * Caren Bay	30 34 45 17 34 29 6 45 16 45 16 7 7 7 47 0 17 24 351 8 37 8 37 8 41 13 32 17 8 17 8 37 17 17 24 351 17 17 17 17 17 17 17 17 17 17 17 17 17
26 177 24 17 7 7 27 14 27 27 14 13 300 24 282 200 100 7 24 13 12 26 41 282	(8-6) *Atlanta Green Bay(Mil) *Chicago *Detroit New Orleans Oblicas Chicago *Washington *Green Bay Detroit BaltImore *Los Angeles San Francisco Philadelphia <b>PITTSBURGH</b> (2-11-1) *New York Los Angeles *Baltimore Cleveland Washington *New Orleans *Philadelphia Atlanta St. Louis *Cleveland	13 27 10 20 20 26 41 10 6 21 17 242 242 34 45 41 31 16 3 31 28 45 45 45 20	10 37 20 21 20 16 17 7 7 20 17 17 24 246 246 13 17 21 10 07 24 13 17 21 246 246 13 17 21 246 246 21 20 20 17 20 17 20 17 20 20 16 20 17 20 20 16 20 17 20 20 20 16 20 20 16 20 20 20 16 20 20 20 20 20 20 20 20 20 20 20 20 20	(4-9-1) *Cleveland *Washington *St. Louis New York *Minnesota Pittsburgh St. Louis *Dallas Cleveland Green Bay(Mil) Detroit *Chicago Philadelphia *Pittsburgh <b>ST. LOUIS</b> (9-4-1) *Los Angeles San Francisco New Orleans *Dallas Cleveland *Washington *New Orleans Philadelphia *Pittsburgh Baltimore *Atlanta Pittsburgh	24 17 21 38 17 12 35 29 23 29 23 23 29 4 327 24 327 21 4 177 17 20 27 214 177 17 28 20 27 21 20 20 23 29 20 23 20 23 20 23 20 23 20 23 20 23 20 23 20 23 20 23 20 23 20 23 20 23 20 23 20 23 20 23 20 23 20 23 20 23 20 20 23 20 20 20 20 20 20 20 20 20 20 20 20 20	34 48 38 21 10 21 10 29 <b>S</b> 10 355 28 10 14 29 45 20 14 20 5 27	(7-7) Pittsburgh Philadelphia *Washington *San Francisco Washington *San Francisco Washington *Baltimore Dallas *Philadelphia Los Angeles Cleveland *St. Louis *St. Louis *St. Louis *St. Louis *Atlanta Los Angeles Televeland C(7-6-1) Baltimore *St. Louis *Atlanta Los Angeles Baltimore New York Detroit *Cleveland Cleveland Cleveland *Cleveland *Cleveland *Cleveland *Green Bay	200 255 211 211 24 26 21 6 6 21 6 6 21 6 6 21 5 28 8 28 28 325 5 0 7 7 13 32 27 17 7 33 227 20 25 21 21 21 21 21 25 21 21 25 25 21 25 21 21 21 25 25 25 21 25 25 25 25 25 25 25 25 25 25 25 25 25	13 25 13 14 14 16 3 17 10 6 13 12 29 9 29 20 20 20 20 20 20 20 20 20 20 20 20 20	(2-12) Green Bay *New York *Dallas Washington Dallas *Chicago Pittsburgh *St. Louis *Washington New York Cleveland Detroit *New Orleans *Minnesota *Minnesota *Detroit (5-9) Chicago New York *Philadelphia *Dew York *Philadelphia *Dew York *New York *New York *New York *New York *Delladelphia *Green Bay Dallas	30 34 45 17 34 29 6 45 16 45 16 45 16 45 16 45 24 351 8 7 48 13 12 351 8 7 48 13 27 10 0 44 27 29 9 44 27 27 28 37 27 24 29 4 29 4 29 4 29 4 29 4 29 4 29
26 177 244 177 74 277 144 133 300 247 282 200 107 7 244 133 122 6 4 4 1282 200 107 7 244 133 200 1282 1282 128	(8-6) *Atlanta Green Bay(Mil) *Chicago *Detroit New Orleans *Washington *Green Bay Detroit Baltimore *Los Angeles San Francisco Philadelphia <b>PITTSBURGH</b> (2-11-1) *New York Los Angeles *Baltimore Cleveland Washington *New Orleans *Detrelanta Atlanta San Francisco *St. Louis	13 27 10 20 20 26 6 41 10 6 21 21 242 34 45 31 16 6 3 21 242 34 5 45 5	10 37 20 21 20 16 17 7 7 20 17 17 24 246 13 17 21 10 27 41 31 32 28 0 0 7 17	(4-9-1) *Cleveland *Washington *St. Louis New York *Minnesota Pittsburgh St. Louis *Dalias Cleveland Green Bay(Mil) Detroit *Chicago Philadelphia *Pittsburgh ST. LOUIS (9-4-1) *Los Angeles San Francisco New Orleans Cleveland *Dalias *Cleveland *Dalias *Cleveland *Dalias *Cleveland *Pittsburgh Baltimore *Atlanta Pittsburgh Baltimore *Atlanta Pittsburgh	24 17 21 38 17 12 31 17 7 35 20 23 29 14 327 20 23 29 14 327 21 14 17 7 7 12 20 20 23 29 14 327 20 12 327 20 12 32 7 20 12 32 7 20 20 20 20 20 20 20 20 20 20 20 20 20	34 34 38 38 21 100 27 7 21 100 294 <b>S</b> 100 355 288 100 355 288 100 355 288 100 14 264 14 264 204 14 204 204 204 204 204 204 204 204 204 20	(7-7) Pittsburgh Philadelphia *Washington *San Francisco Washington Baltimore Dallas *Philadelphia Los Angeles Cleveland *St. Louis *Dallas <b>AN FRANCISCO</b> (7-6-1) Baltimore *St. Louis *Atlanta Los Angeles *Atlanta Los Angeles *Baltimore *St. Louis *Atlanta Los Angeles Baltimore Baltimore *St. Louis *Atlanta Los Angeles Baltimore New York Detroit *Cleveland Chicago *Los Angeles *Baltimgeles Pittsburgh *Green Bay *Minnesota	200 255 211 214 226 210 225 211 221 216 216 216 216 216 216 217 217 217 217 217 217 217 217 217 217	13 25 13 14 14 14 3 17 10 6 13 12 29 17 202 202 202 202 17 21 17 17 16 14 14 16 14 14 16 24 27 202 27 202 202 202 202 202 202 202 2	(2-12) Green Bay * New York * Dallas Washington Dallas * Chicago Pittsburgh * St. Louis * Washington New York Cleveland Detroit * New Orleans * Minnesota * Philadelphia * Philadelphia * Dew York * Philadelphia * Dallas * Green Bay Dallas * Cleveland	30 34 45 17 34 29 6 45 16 45 16 7 7 7 47 0 17 24 351 8 37 8 37 8 41 13 13 27 8 10 44 42 9 9 6 45 17 7 4 29 9 6 45 17 7 4 42 9 17 4 45 17 4 4 29 9 6 45 17 4 4 5 17 4 4 5 17 4 4 5 17 4 4 5 17 4 4 5 17 4 4 5 17 4 4 5 17 4 4 5 17 4 4 5 17 7 4 4 5 17 7 4 4 5 17 7 4 4 5 17 7 4 4 5 17 7 4 4 5 17 7 4 4 5 17 7 4 4 5 17 7 4 4 5 17 7 4 17 17 17 17 17 17 17 17 17 17 17 17 17
266 177 244 177 7 244 277 144 133 300 244 282 200 100 7 7 4 411 282 6 6 411 288 200 100 7 7 4 410 7 7 7 4 7 7 7 4 7 7 7 7 4 7 7 7 7 7 7	(8-6) *Atlanta Green Bay(Mil) *Chicago *Datlas Chicago *Washington *Green Bay Detroit Baltimore *Los Angeles San Francisco Philadelphia *PitTSBURGH (2-11-1) *New York Los Angeles *Baltimore Cleveland Washington *New Orleans *New Orleans *New Orleans *New Orleans *Detroit Los Angeles *Baltimore Cleveland *San Francisco *San Francisco *San Francisco *San Francisco	13 27 10 20 20 20 20 20 20 20 20 20 20 20 20 20	10 37 20 21 16 17 7 24 24 6 13 17 24 6 13 17 27 41 1 0 27 41 13 17 20 27 20 27 20 27 20 27 27 20 27 20 27 20 26 27 20 20 20 20 20 20 20 20 20 20 20 20 20	(4-9-1) *Cleveland *Washington *St. Louis New York *Minnesota Pittsburgh St. Louis *Dallas Cleveland Green Bay(Mill Detroit *Chicago Philadelphia *Pittsburgh ST. LOUIS (9-4-1) *Los Angeles San Francisco New Orleans *Dallas Cleveland *Washington *New Orleans Philadelphia *Pittsburgh Baltimore *Atlanta Pittsburgh New York *Cleveland	24 17 21 388 17 17 12 231 17 20 23 29 20 23 29 20 23 29 20 23 29 20 23 29 20 23 29 20 20 23 20 20 23 20 20 20 20 20 20 20 20 20 20 20 20 20	344 48 38 211 10 27 71 210 294 <b>S</b> 100 294 <b>S</b> 10 35 288 100 294 14 26 14 20 24 5 27 27 20	(7-7) Pittsburgh Philadelphia *Washington *San Francisco Washington *Baltimore Dallas *Philadelphia Los Angeles Cleveland *St. Louis *Dallas *AN FRANCISC (7-6-1) Baltimore *St. Louis *Atlanta Los Angeles *Statlanta Los Angeles *Baltimore New York Detroit *Cleveland Chicago *Cangeles *Minnesota Atlanta	20 25 21 24 26 26 21 26 24 45 528 28 325 27 17 13 24 4 25 28 28 325 27 17 7 33 24 24 26 20 26 27 21 24 26 25 25 21 24 26 25 25 25 21 24 26 25 26 25 26 25 26 26 25 26 26 26 26 26 26 26 26 26 26 26 26 26	13 15 13 14 14 14 16 3 17 202 38 17 202 38 17 21 17 16 14 16 14 16 20 20 20 20 20 20 20 20 20 20 20 20 20	(2-12) Green Bay * New York Dallas Washington Dallas * Chicago Pittsburgh * St. Louis * Washington New York Cleveland Detroit * New Orleans * Minnesota * Philadelphia * Philadelphia * Detroit * Shew York St. Louis * New York St. Louis * Shew York Minnesota Philadelphia * Green Bay Dallas * Cleveland * Cleveland	$\begin{array}{c} 30\\ 34\\ 45\\ 17\\ 34\\ 29\\ 6\\ 45\\ 17\\ 34\\ 29\\ 6\\ 45\\ 17\\ 47\\ 7\\ 47\\ 7\\ 7\\ 47\\ 7\\ 351\\ 1\\ 351\\ 1\\ 3\\ 351\\ 1\\ 3\\ 13\\ 3\\ 41\\ 13\\ 3\\ 41\\ 13\\ 3\\ 41\\ 13\\ 3\\ 41\\ 13\\ 3\\ 41\\ 13\\ 3\\ 29\\ 24\\ 24\\ 24\\ 24\\ 24\\ 24\\ 24\\ 24\\ 24\\ 24$

\*Home Games

(All times local, Daylight or Standard)

-

SUNDAY, JUR Chicago at Green Bay	tan nines toca
China at Carsa Bass	
Unicado ar Green bay	1:00
Cleveland at Philadelphi	a 1:15
Cleveland at Philadelphi Detroit at Pittsburgh	1:15
Los Angeles at Baltimore	2:00
Los Angeles ar barnhore	2.00
Minnesota at New York	1:30
St. Louis at Dallas	1:30
San Francisco at Atlanta	1:30
Washington at New Orle	ans 1:30
SUNDAY, SEPT. 28 (SEC	long di la
San Francisco at Atlanta Washington at New Orle SUNDAY, SEPT. 20 (SEC) Atlanta at Los Angeles Baltimore at Minnesota	1:00
Baltimore at Minnesota	1:30
Dallas at New Orleans	1:30
New Yeak of Detroit	1:30
New fork at Detroit	1:15
Dallas at New Orleans New York at Detroit Pittsburgh at Philadelphi San Francisco vs. Green	a 1:15
San Francisco vs. Green	Bay
<ul> <li>San Francisco vs. Green lat Milwaukeel</li> <li>Washington at Cleveland</li> <li>SUNDAY, OCT. 5 (TH Baltimore at Atlanta</li> <li>Dallas at Philadelphia</li> <li>Detroit at Cleveland</li> <li>Green Bay at Minnesota</li> </ul>	1:00
Washington at Cleveland	1:30
SUNDAY, OCT, 5 (TH	IRD WEEK)
Baltimore at Atlanta	1:30
Dallas at Philadelphia	1:15
Detroit at Cleveland	1.15
Central Cleveland	1:30
	1:30
New Orleans at Los Ange	eles 1:00
St. Louis at Pittsburgh	1:15
St. Louis at Pittsburgh Washington at San Franci	isco I:00
Chicago at New York	8:00
Chicago at New York SUNDAY, OCT. 12 (FO	URTH WEEK)
Cleveland at New Orlean	is 1:30
Dallas at Atlanta	1:30
Green Bay at Detroit	1:15
Los Angeles at San Erand	1113
Minnesota at Chicago	isco I:00
SUNDAY, OCT. 12 (FO) Cleveland at New Orlean Dallos at Atlanta Green Bay at Detroit Los Angeles at San Franc Minnesota at Chicago Philadelphia at Baltimore Pittsburgh at New York St. Louis at Washington	1:00
Pittsburgh at New Yest	2:00
St Louis at New Tork	1:30
SATURDAY COT to (	1:15
Bittaburgh at OLL 18 (F	IFTH WEEK)
rinsburgh at Chicago	1:00
SUNDAY, OCT	. 19
Atlanta at San Francisco	1.00
	1:00
Baltimore at New Orlean	is 1:30
Altrisburgh at New York St. Louis at Washington SATURDAY, OCT. 18 (F Pittsburgh at Chicago SUNDAY, OCT Atlanta at San Francisco Baltimore at New Orlean Chicago at Detroit	is 1:30 1:15
Baltimore at New Orlean Chicago at Detroit Green Bay at Los Angele	I:50 I:30 I:15 I:00
Baltimore at New Orlean Chicago at Detroit Green Bay at Los Angele Minnesota at St. Louis	is 1:30 1:15 is 1:00
Baltimore at New Orlean Chicago at Detroit Green Bay at Los Angele Minnesota at St. Louis New York at Washington	is 1:30 1:15 is 1:15 1:00 1:00
Baltimore at New Orlean Chicago at Detroit Green Bay at Los Angele Minnesota at St. Louis New York at Washington Philadelphia at Dallas	is 1:30 1:15 is 1:15 1:00 1:00 1:15
Baltimore at New Orlean Chicago at Detroit Green Bay at Los Angele Minnesota at St. Louis New York at Washington Philodelphia at Dallas SUNDAY OCT 26 (S)	IS 1:30 1:15 IS 1:00 1:00 1:15 1:30
Baltimore at New Orlean Chicago at Detroit Green Bay at Los Angele Minnesota at St. Louis New York at Washington Philadelphia at Dallas SUNDAY, OCT. 26 (S) Atlanta at Green Bay	IS 1:30 1:15 IS 1:00 1:00 1:15 1:30 IXTH WEEK)
Baltimore at New Orlean Chicago at Detroit Green Bay at Los Angele Minnesota at St. Louis New York at Washington Philadelphia at Dallas SUNDAY, OCT. 26 (SI Atlanta at Green Bay Detroit at Minnocts	1:50 1:15 1:15 1:15 1:15 1:15 1:15 1:15 1:20 1:20 1:20
Green Bay at Los Angele Minnesota at St. Louis New York at Washington Philodelphia at Dallas SUNDAY, OCT. 26 (SI Atlanta at Green Bay Detroit at Winnesota	IS 1:00 1:00 1:15 1:30 IXTH WEEK) 1:00 1:30
Green Bay at Los Angele Minnesota at St. Louis New York at Washington Philodelphia at Dallas SUNDAY, OCT. 26 (SI Atlanta at Green Bay Detroit at Winnesota	IS 1:00 1:00 1:15 1:30 IXTH WEEK) 1:00 1:30
Green Bay at Los Angele Minnesota at St. Louis New York at Washington Philodelphia at Dallas SUNDAY, OCT. 26 (SI Atlanta at Green Bay Detroit at Winnesota	IS 1:00 1:00 1:15 1:30 IXTH WEEK) 1:00 1:30
Green Bay at Los Angele Minnesota at St. Louis New York at Washington Philodelphia at Dallas SUNDAY, OCT. 26 (SI Atlanta at Green Bay Detroit at Winnesota	IS 1:00 1:00 1:15 1:30 IXTH WEEK) 1:00 1:30
Green Bay at Los Angele Minnesota at St. Louis New York at Washington Philodelphia at Dallas SUNDAY, OCT. 26 (SI Atlanta at Green Bay Detroit at Winnesota	IS 1:00 1:00 1:15 1:30 IXTH WEEK) 1:00 1:30
Green Bay at Los Angele Minnesota at St. Louis New York at Washington Philodelphia at Dallas SUNDAY, OCT. 26 (SI Atlanta at Green Bay Detroit at Winnesota	IS 1:00 1:00 1:15 1:30 IXTH WEEK) 1:00 1:30
Green Bay at Los Angele Minnesota at St. Louis New York at Washington Philadelphia at Dallas SUNDAY, OCT. 26 (S) Atlanta at Green Bay Detroit at WMinnesota Los Angeles at Chicago New Orleans at Philadelp St. Louis at Cleveland San Francisco at Baltimor Washington at Pittsburgh	s 1:00 1:00 1:15 1:30 1:30 1:30 1:00 1:30 1:00 1:30 2:00 1:15 1:15
Green Bay at Los Angele Minnesota at St. Louis New York at Washington Philadelphia at Dallas SUNDAY, OCT. 26 (S) Atlanta at Green Bay Detroit at WMinnesota Los Angeles at Chicago New Orleans at Philadelp St. Louis at Cleveland San Francisco at Baltimor Washington at Pittsburgh	s 1:00 1:00 1:15 1:30 1:30 1:30 1:00 1:30 1:00 1:30 2:00 1:15 1:15
Green Bay at Los Angele Minnesota at St. Louis New York at Washington Philadelphia at Dallas SUNDAY, OCT. 26 (S) Atlanta at Green Bay Detroit at WMinnesota Los Angeles at Chicago New Orleans at Philadelp St. Louis at Cleveland San Francisco at Baltimor Washington at Pittsburgh	s 1:00 1:00 1:15 1:30 1:30 1:30 1:00 1:30 1:00 1:30 2:00 1:15 1:15
Green Bay at Los Angele Minnesota at St. Louis New York at Washington Philadelphia at Dallas SUNDAY, OCT. 26 (S) Atlanta at Green Bay Detroit at WMinnesota Los Angeles at Chicago New Orleans at Philadelp St. Louis at Cleveland San Francisco at Baltimor Washington at Pittsburgh	s 1:00 1:00 1:15 1:30 1:30 1:30 1:00 1:30 1:00 1:30 2:00 1:15 1:15
Green Bay at Los Angele Minnesota at St. Louis New York at Washington Philodelphia at Dallas SUNDAY, OCT. 26 (S) Atlanta at Green Bay Detroit at Minnesota Los Angeles at Chicago New Orleans at Philadelp St. Louis at Cleveland San Francisco at Baltimor Washington at Pittsburgh MONDAY, OCJ New York at Dallas SUNDAY, NOV. 2 (SEV Chicago at Minnesota Dallas at Cleveland	s 1:00 1:00 1:15 1:30 1:30 1:30 1:00 1:30 1:00 1:30 2:00 1:15 1:15
Green Bay at Los Angele Minnesota at St. Louis New York at Washington Philadelphia at Dallas SUNDAY, OCT. 26 (S) Atlanta at Green Bay Detroit at VMinnesota Los Angeles at Chicago. New Orleans at Philadelp St. Louis at Cleveland San Francisco at Baltimor Washington at Pittsburgh MONDAY, OCL New York at Dallas SUNDAY, NOV. 2 (SEM Chicago at Minnesota Dallas at Cleveland Detroit at San Francisco	s 1:00 1:00 1:15 1:30 1:15 1:30 1:00 1:00 1:30 1:00 1:30 1:00 1:30 1:15 1:15 1:15 1:15 1:15 1:15 1:15 1:1
Green Bay at Los Angele Minnesota at St. Louis New York at Washington Philodelphia at Dallas SUNDAY, OCT. 26 (S) Atlanta at Green Bay Detroit at WMinnesota Los Angeles at Chicago New Orleans at Philadelp St. Louis at Cleveland San Francisco at Baltimor Washington at Pittsburgh MONDAY, OC New York at Dallas SUNDAY, NOV. 2 (SEW Chicago at Minnesota Dallas at Cleveland Detroit at San Francisco	s 1:00 1:00 1:15 1:30 1:30 1:00 1:00 1:00 1:00 1:00 1:00
Green Bay at Los Angele Minnesota at St. Louis New York at Washington Philodelphia at Dallas SUNDAY, OCT. 26 (SI Atlanta at Green Bay Detroit at Minnesota Los Angeles at Chicago New Orleans at Philadelp St. Louis at Cleveland San Francisco at Baltimor Washington at Pittsburgh MONDAY, OCJ New York at Dallas SUNDAY, NOV. 2 (SEV Chicago at Minnesota Dallas at Cleveland Detroit at San Francisco Green Bay at Pittsburgh	s 1:00 1:00 1:15 1:30 1:15 1:30 1:00 1:00 1:00 1:00 1:00 1:00 1:00
Green Bay at Los Angele Minnesota at St. Louis New York at Washington Philodelphia at Dallas SUNDAY, OCT. 26 (SI Atlanta at Green Bay Detroit at Minnesota Los Angeles at Chicago New Orleans at Philadelp St. Louis at Cleveland San Francisco at Baltimor Washington at Pittsburgh MONDAY, OCJ New York at Dallas SUNDAY, NOV. 2 (SEV Chicago at Minnesota Dallas at Cleveland Detroit at San Francisco Green Bay at Pittsburgh	s 1:00 1:00 1:15 1:30 1:15 1:30 1:00 1:00 1:00 1:00 1:00 1:00 1:00
Green Bay at Los Angele Minnesota at St. Louis New York at Washington Philodelphia at Dallas SUNDAY, OCT. 26 (S) Atlanta at Green Bay Detroit at Minnesota Los Angeles at Chicago New Orleans at Philadelp St. Louis at Cleveland San Francisco at Baltimor Washington at Pittsburgh MONDAY, OCJ New York at Dallas SUNDAY, NOV. 2 (SEV Chicago at Minnesota Dallas at Cleveland Detroit at San Francisco Green Bay at Pittsburgh Los Angeles at Atlanta New Orleans at St. Louis Philodelptic	s 1:00 1:00 1:15 1:30 1:15 1:30 1:00 1:00 1:00 1:00 1:00 1:00 1:00
Green Bay at Los Angele Minnesota at St. Louis New York at Washington Philodelphia at Dallas SUNDAY, OCT. 26 (S) Atlanta at Green Bay Detroit at Minnesota Los Angeles at Chicago New Orleans at Philadelp St. Louis at Cleveland San Francisco at Baltimor Washington at Pittsburgh MONDAY, OCJ New York at Dallas SUNDAY, NOV. 2 (SEV Chicago at Minnesota Dallas at Cleveland Detroit at San Francisco Green Bay at Pittsburgh Los Angeles at Atlanta New Orleans at St. Louis Philodelptic	s 1:00 1:00 1:15 1:30 1:15 1:30 1:00 1:30 1:30 1:30 e 2:00 e 2:00 r. 27 8:30 ENTH WEEK) 3:30 1:15 1:30 1:15 1:15 1:15 1:15 1:10 1:15 1:15 1:1
Green Bay at Los Angele Minnesota at St. Louis New York at Washington Philodelphia at Dallas SUNDAY, OCT. 26 (S) Atlanta at Green Bay Detroit at Minnesota Los Angeles at Chicago New Orleans at Philadelp St. Louis at Cleveland San Francisco at Baltimor Washington at Pittsburgh MONDAY, OCJ New York at Dallas SUNDAY, NOV. 2 (SEV Chicago at Minnesota Dallas at Cleveland Detroit at San Francisco Green Bay at Pittsburgh Los Angeles at Atlanta New Orleans at St. Louis Philodelptic	s 1:00 1:00 1:15 1:30 1:30 1:30 1:00 1:30 1:00 1:30 1:15 1:15 1:15 1:00 1:30 1:00 1:30 1:15 1:15 1:15 1:15 1:15 1:15 1:15 1:1
Green Bay at Los Angele Minnesota at St. Louis New York at Washington Philodelphia at Dallas SUNDAY, OCT. 26 (S) Atlanta at Green Bay Detroit at Minnesota Los Angeles at Chicago New Orleans at Philadelp St. Louis at Cleveland San Francisco at Baltimor Washington at Pittsburgh MONDAY, OCJ New York at Dallas SUNDAY, NOV. 2 (SEV Chicago at Minnesota Dallas at Cleveland Detroit at San Francisco Green Bay at Pittsburgh Los Angeles at Atlanta New Orleans at St. Louis Philodelptic	s 1:00 1:00 1:15 1:30 1:15 1:30 1:00 1:30 1:00 1:30 2:00 1:15 1:15 1:15 1:15 1:15 1:15 1:15 1
Green Bay at Los Angele Minnesota at St. Louis New York at Washington Philodelphia at Dallas SUNDAY, OCT. 26 (S) Atlanta at Green Bay Detroit at Minnesota Los Angeles at Chicago New Orleans at Philadelp St. Louis at Cleveland San Francisco at Baltimor Washington at Pittsburgh MONDAY, OCJ New York at Dallas SUNDAY, NOV. 2 (SEV Chicago at Minnesota Dallas at Cleveland Detroit at San Francisco Green Bay at Pittsburgh Los Angeles at Atlanta New Orleans at St. Louis Philodelptic	s 1:00 1:00 1:15 1:30 1:15 1:30 1:00 1:30 1:00 1:30 2:00 1:15 1:15 1:15 1:15 1:15 1:15 1:15 1
Green Bay at Los Angele Minnesota at St. Louis New York at Washington Philodelphia at Dallas SUNDAY, OCT. 26 (S) Atlanta at Green Bay Detroit at Minnesota Los Angeles at Chicago New Orleans at Philadelp St. Louis at Cleveland San Francisco at Baltimor Washington at Pittsburgh MONDAY, OCJ New York at Dallas SUNDAY, NOV. 2 (SEV Chicago at Minnesota Dallas at Cleveland Detroit at San Francisco Green Bay at Pittsburgh Los Angeles at Atlanta New Orleans at St. Louis Philodelptic	s 1:00 1:00 1:15 1:30 1:30 1:30 1:00 1:30 1:00 1:30 1:15 1:15 1:15 1:00 1:30 1:00 1:30 1:15 1:15 1:15 1:15 1:15 1:15 1:15 1:1
Green Bay at Los Angele Minnesota at St. Louis New York at Washington Philodelphia at Dallas SUNDAY, OCT. 26 (S) Atlanta at Green Bay Detroit atyMinnesota Los Angeles at Chicago New Orleans at Philadelp St. Louis at Cleveland San Francisco at Baltimor Washington at Pittsburgh MONDAY, OCZ. New York at Dallas SUNDAY, NOV. 2 (SEW Chicago at Minnesota Dallas at Cleveland Detroit at San Francisco Green Bay at Pittsburgh Los Angeles at Atlanta New Orleans at St. Louis Philadelphia at New Yor Washington at Baltimore SUNDAY, NOV. 9 (EIG Atlanta at Detroit Cleveland at Minnesota	s 1:00 1:00 1:15 1:30 1:30 1:30 1:30 1:30 1:30 1:30 1:30
Green Bay at Los Angele Minnesota at St. Louis New York at Washington Philodelphia at Dallas SUNDAY, OCT. 26 (S) Atlanta at Green Bay Detroit atyMinnesota Los Angeles at Chicago New Orleans at Philadelp St. Louis at Cleveland San Francisco at Baltimor Washington at Pittsburgh MONDAY, OCZ. New York at Dallas SUNDAY, NOV. 2 (SEW Chicago at Minnesota Dallas at Cleveland Detroit at San Francisco Green Bay at Pittsburgh Los Angeles at Atlanta New Orleans at St. Louis Philadelphia at New Yor Washington at Baltimore SUNDAY, NOV. 9 (EIG Atlanta at Detroit Cleveland at Minnesota	s 1:00 1:00 1:15 1:30 1:30 1:30 1:30 1:30 1:30 1:30 1:30
Green Bay at Los Angele Minnesota at St. Louis New York at Washington Philodelphia at Dallas SUNDAY, OCT. 26 (S) Atlanta at Green Bay Detroit atyMinnesota Los Angeles at Chicago New Orleans at Philadelp St. Louis at Cleveland San Francisco at Baltimor Washington at Pittsburgh MONDAY, OCZ. New York at Dallas SUNDAY, NOV. 2 (SEW Chicago at Minnesota Dallas at Cleveland Detroit at San Francisco Green Bay at Pittsburgh Los Angeles at Atlanta New Orleans at St. Louis Philadelphia at New Yor Washington at Baltimore SUNDAY, NOV. 9 (EIG Atlanta at Detroit Cleveland at Minnesota	s 1:00 1:00 1:15 1:30 1:30 1:30 1:30 1:30 1:30 1:30 1:30
Green Bay at Los Angele Minnesota at St. Louis New York at Washington Philodelphia at Dallas SUNDAY, OCT. 26 (S) Atlanta at Green Bay Detroit atyMinnesota Los Angeles at Chicago New Orleans at Philadelp St. Louis at Cleveland San Francisco at Baltimor Washington at Pittsburgh MONDAY, OCZ. New York at Dallas SUNDAY, NOV. 2 (SEW Chicago at Minnesota Dallas at Cleveland Detroit at San Francisco Green Bay at Pittsburgh Los Angeles at Atlanta New Orleans at St. Louis Philadelphia at New Yor Washington at Baltimore SUNDAY, NOV. 9 (EIG Atlanta at Detroit Cleveland at Minnesota	s 1:00 1:00 1:15 1:30 1:30 1:30 1:30 1:30 1:30 1:30 1:30
Green Bay at Los Angele Minnesota at St. Louis New York at Washington Philodelphia at Dallas SUNDAY, OCT. 26 (S) Atlanta at Green Bay Detroit atyMinnesota Los Angeles at Chicago New Orleans at Philadelp St. Louis at Cleveland San Francisco at Baltimor Washington at Pittsburgh MONDAY, OCZ. New York at Dallas SUNDAY, NOV. 2 (SEW Chicago at Minnesota Dallas at Cleveland Detroit at San Francisco Green Bay at Pittsburgh Los Angeles at Atlanta New Orleans at St. Louis Philadelphia at New Yor Washington at Baltimore SUNDAY, NOV. 9 (EIG Atlanta at Detroit Cleveland at Minnesota	s 1:00 1:00 1:15 1:30 1:30 1:30 1:30 1:30 1:30 1:30 1:30
Green Bay at Los Angele Minnesota at St. Louis New York at Washington Philadelphia at Dallas SUNDAY, OCT. 26 (SI Atlanta at Green Bay Detroit at WMinnesota Los Angeles at Chicago New Orleans at Philadelp St. Louis at Cleveland MoNDAY, OCZ New York at Dallas SUNDAY, NOV. 2 (SEW Chicago at Minnesota Dallas at Cleveland Detroit at San Francisco Green Bay at Pittsburgh Los Angeles at Atlanta New Orleans at St. Louis Philadelphia at New Yor Washington at Baltimore SUNDAY, NOV. 9 (EIG Atlanta at Detroit Cleveland at Minnesota Green Bay at Baltimore New Orleons at Dallas New York at St. Louis Philadelphia at Weshingt hiladelphia at Chicago	s 1:00 1:00 1:15 1:30 1:30 1:30 1:30 1:30 1:30 1:30 1:30
Green Bay at Los Angele Minnesota at St. Louis New York at Washington Philodelphia at Dallas SUNDAY, OCT. 26 (S) Atlanta at Green Bay Detroit atyMinnesota Los Angeles at Chicago New Orleans at Philadelp St. Louis at Cleveland San Francisco at Baltimor Washington at Pittsburgh MONDAY, OCZ. New York at Dallas SUNDAY, NOV. 2 (SEW Chicago at Minnesota Dallas at Cleveland Detroit at San Francisco Green Bay at Pittsburgh Los Angeles at Atlanta New Orleans at St. Louis Philadelphia at New Yor Washington at Baltimore SUNDAY, NOV. 9 (EIG Atlanta at Detroit Cleveland at Minnesota	s 1:00 1:00 1:15 1:30 1:30 1:30 1:30 1:30 1:30 1:30 1:30

Y. NOV. S. SHERTH WEEKI
A NOV A HEEKI Baltimore at San Francisco 1:00 Chicago at Atlanta 1:15 Cleveland at Pittsburgh 1:15 Dallos at Washington 1:15 Los Angeles at Philadelphia 1:15 Minnesota vs. Green Bay Lat Miwaukea 1:00
Chicago at Atlanta
Cleveland at Pittsburgh
Dallas at Washington
Los Angeles at Philadelphia
Minnesota vs. Green Bay
Los Angeles al Finiade piña
New Orleans at New York
St. Louis at Detroit
AUNDAY, NOV. 23 (TENTH WEEK)
Atlanta at Washington
Baltimore at Chicago 1:00
Dallas at Los Angeles
Detroit at Green Bay 1:00
New York at Cleveland 1:30
Philadelphia at St. Louis 1:00
Pittsburgh at Minnesota
San Francisco at New Orleans
THURSDAY, NOV. 27 (ELEVENTH WEEK)
THURSDAY, NOV. 27 (ELEVENTH WEEK) (Thanksgiving) Minnesota at Detroit 12:15 San Francisco at Dallas 5:00 SUNDAY, NOV. 30 Atlanta at Baltimore 2:00 Cleveland at Chicago 1:00 Los Angeles at Washington 1:15 New York vs. Green Bay [at Milwaukee] 3:00 Philadelphia at New Orleans 1:00
Minnesota at Detroit
San Francisco at Dallas
SUNDAY, NOV. 30
Atlanta at Baltimore 2:00
Cleveland at Chicago 1:00
Los Angeles at Washington 1:15
New York vs. Green Bay
(at Milwaukee) 3:00
Philadelphia at New Orleans
Pittsburgh at St. Louis 1:00-
SATURDAY, DEC. 6 (TWELFTH WEEK)
Chicago at San Francisco
SUNDAY, DEC. 7
Dallas at Pittsburgh1:15
Defroit at Baltimore 2:00
Green Bay at Cleveland 1:30
Minnesota at Los Angeles
New Orleans at Atlanta 1:15
New Orleans at Atlanta 1:15 St. Louis at New York 1:30
New Orleans at Atlanta 1:15 St. Louis at New York 1:30 Washington at Philadelphia 1:15
New Orleans at Atlanta 1:15 St. Louis at New York 1:30 Washington at Philadelphia 1:15 SATURDAY, DEC. 13
New Orleans at Atlanta 1:15 St. Louis at New York 1:30 Washington at Philadelphia 1:15 SATURDAY, DEC. 13 (THIRTEENTH WEEK) Politimene at Dellar 2:00
New Orleans at Atlanta 1:15 St. Louis at New York 1:30 Washington at Philadelphia 1:15 SATURDAY, DEC. 13 (THIRTEENTH WEEK) Baltimore at Dallas 2:00 SUNDAY DEC. 14
New York vs. Green Bay (at Milwaukee)       3:00         Philadelphia at New Orleans       1:00         SATURDAY, DEC. 4 (TWELFTH WEEK)       SATURDAY, DEC. 7         Dallas at Pittsburgh       1:15         Detroit at Baltimore       2:00         New Orleans at Cleveland       1:30         Washington at Philadelphia       1:15         Detroit at Baltimore       1:30         Washington at Atlanta       1:15         St. Louis at New York       1:30         Washington at Philadelphia       1:15         SATURDAY, DEC. 13       (THIRTEENTH WEEK)         Baltimore at Dallas       2:00         SUNDAY, DEC. 14       1:15
New Orleans at Atlanta 1:15 St. Louis at New York 1:30 Washington at Philadelphia 1:15 SATURDAY, DEC. 13 (THIRTEENTH WEEK) Boltimore at Dallas 2:00 SUNDAY, DEC. 14 Atlanta at Philadelphia 1:15 Claudiade at St. Louiz 2:00
New Orleans at Atlanta 1:15 St. Louis at New York 1:30 Washington at Philadelphia 1:15 SATURDAY, DEC. 13 (THIRTEENTH WEEK) Baltimore at Dallas 2:00 SUNDAY, DEC. 14 Atlanta at Philadelphia 1:15 Cleveland at St. Louis 3:00 Greene Rw. at Chicage 1:00
New Orleans at Atlanta 1:15 St. Louis at New York 1:30 Washington at Philadelphia 1:15 SATURDAY, DEC. 13 (THIRTEENTH WEEK) Baltimore at Dallas 2:00 SUNDAY, DEC. 14 Atlanta at Philadelphia 1:15 Cleveland at St. Louis 3:00 Green Bay at Chicago 1:00 Los Angelse at Dattoit 1:10
New Orleans at Atlanta 1:15 St. Louis at New York 1:30 Washington at Philadelphia 1:15 SATURDAY, DEC. 13 (THIRTEENTH WEEK) Boltimore at Dallas 2:00 SUNDAY, DEC. 14 Atlanta at Philadelphia 1:15 Cleveland at St. Louis 3:00 Green Bay at Chicago 1:00 Los Angeles at Detroit 1:15
New Orleans at Atlanta       1:15         St. Louis at New York       1:30         Washington at Philadelphia       1:15         SATURDAY, DEC. 13       (11)         (THIRTEENTH WEEK)       Baltimore at Dallas       2:00         SUNDAY, DEC. 14       1:15         Cleveland at Philadelphia       1:15         Cleveland at St. Louis       3:00         Green Bay at Chicago       1:00         Los Angeles at Detroit       1:15         New Orleans at Washington       1:15
New Orleans at Atlanta       1:15         St. Louis at New York       1:30         Washington at Philadelphia       1:15         GATURDAY, DEC. 13       1:15         Baltimore at Dallas       2:00         SUNDAY, DEC. 14       1:15         Cleveland at St. Louis       3:00         Green Bay at Chicago       1:00         Los Angeles at Detroit       1:15         New Orleans at Washington       1:15         Sen Fracticeo at Minneeota       1:30
New Orleans at Atlanta       1:15         St. Louis at New York       1:30         St. Louis at New York       1:30         Washington at Philadelphia       1:15         SATURDAY, DEC. 13       (THIRTEENTH WEEK)         Boltimore at Dallas       2:00         SUNDAY, DEC. 14       1:15         Cleveland at St. Louis       3:00         Green Bay at Chicago       1:00         Los Angeles at Detroit       1:15         New Orleans at Washington       1:15         San Francisco at Minnesota       1:30         SUNDAY DEC       21
Atlanta at Philadelphia       1:15         Cleveland at St. Louis       3:00         Green Bay at Chicago       1:00         Los Angeles at Detroit       1:15         New Orleans at Washington       1:15         New York at Pittsburgh       1:15         San Francisco at Minnesota       1:30         SUNDAY, DEC, 21       (GOURDEENTH WEEN)
Atlanta at Philadelphia       1:15         Cleveland at St. Louis       3:00         Green Bay at Chicago       1:00         Los Angeles at Detroit       1:15         New Orleans at Washington       1:15         New York at Pittsburgh       1:15         San Francisco at Minnesota       1:30         SUNDAY, DEC, 21       (GOURDEENTH WEEN)
Atlanta at Philadelphia       1:15         Cleveland at St. Louis       3:00         Green Bay at Chicago       1:00         Los Angeles at Detroit       1:15         New Orleans at Washington       1:15         New York at Pittsburgh       1:15         San Francisco at Minnesota       1:30         SUNDAY, DEC, 21       (GOURDEENTH WEEN)
Atlanta at Philadelphia       1:15         Cleveland at St. Louis       3:00         Green Bay at Chicago       1:00         Los Angeles at Detroit       1:15         New Orleans at Washington       1:15         New York at Pittsburgh       1:15         San Francisco at Minnesota       1:30         SUNDAY, DEC, 21       (GOURDEENTH WEEN)
Atlanta at Philadelphia       1:15         Cleveland at St. Louis       3:00         Green Bay at Chicago       1:00         Los Angeles at Detroit       1:15         New Orleans at Washington       1:15         San Francisco at Minnesota       1:30         SUNDAY, DEC. 21       (FOURTEENTH WEEK)         Baltimore at Los Angeles       1:30         Cleveland at New York       1:30         Minneroti at Chicago       1:00
Atlanta at Philadelphia       1:15         Cleveland at St. Louis       3:00         Green Bay at Chicago       1:00         Los Angeles at Detroit       1:15         New Orleans at Washington       1:15         San Francisco at Minnesota       1:30         SUNDAY, DEC. 21       (FOURTEENTH WEEK)         Baltimore at Los Angeles       1:30         Cleveland at New York       1:30         Minneroti at Chicago       1:00
Atlanta at Philadelphia       1:15         Cleveland at St. Louis       3:00         Green Bay at Chicago       1:00         Los Angeles at Detroit       1:15         New Orleans at Washington       1:15         San Francisco at Minnesota       1:30         SUNDAY, DEC. 21       (FOURTEENTH WEEK)         Baltimore at Los Angeles       1:30         Cleveland at New York       1:30         Minneroti at Chicago       1:00
Atlanta at Philadelphia       1:15         Cleveland at St. Louis       3:00         Green Bay at Chicago       1:00         Los Angeles at Detroit       1:15         New Orleans at Washington       1:15         New York at Pittsburgh       1:15         SunDAY, DEC. 21       (FOURTERNTH WEEK)         Baltimore at Los Angeles       1:00         Cleveland at New York       1:30         Detroit at Chicago       1:00         Minnesota at Atlanta       1:15         Philadelphia at San Francisco       1:00         Mittsburgh at New Orleans       1:00
Atlanta at Philadelphia       1:15         Cleveland at St. Louis       3:00         Green Bay at Chicago       1:00         Los Angeles at Detroit       1:15         New Orleans at Washington       1:15         New York at Pittsburgh       1:15         SunDAY, DEC. 21       (FOURTERNTH WEEK)         Baltimore at Los Angeles       1:00         Cleveland at New York       1:30         Detroit at Chicago       1:00         Minnesota at Atlanta       1:15         Philadelphia at San Francisco       1:00         Mittsburgh at New Orleans       1:00
Atlanta at Philadelphia       1:15         Cleveland at St. Louis       3:00         Green Bay at Chicago       1:00         Los Angeles at Detroit       1:15         New Orleans at Washington       1:15         New York at Pittsburgh       1:15         SunDAY, DEC. 21       (FOURTERNTH WEEK)         Baltimore at Los Angeles       1:00         Cleveland at New York       1:30         Detroit at Chicago       1:00         Minnesota at Atlanta       1:15         Philadelphia at San Francisco       1:00         Mittsburgh at New Orleans       1:00
Atlanta at Philadelphia       1:15         Cleveland at St. Louis       3:00         Green Bay at Chicago       1:00         Los Angeles at Detroit       1:15         New Orleans at Washington       1:15         New York at Pittsburgh       1:15         SunDAY, DEC. 21       (FOURTERNTH WEEK)         Baltimore at Los Angeles       1:00         Cleveland at New York       1:30         Detroit at Chicago       1:00         Minnesota at Atlanta       1:15         Philadelphia at San Francisco       1:00         Mittsburgh at New Orleans       1:00
Atlanta at Philadelphia       1:15         Cleveland at St. Louis       3:00         Green Bay at Chicago       1:00         Los Angeles at Detroit       1:15         New Orleans at Washington       1:15         New York at Pittsburgh       1:15         SunDAY, DEC. 21       (FOURTERNTH WEEK)         Baltimore at Los Angeles       1:00         Cleveland at New York       1:30         Detroit at Chicago       1:00         Minnesota at Atlanta       1:15         Philadelphia at San Francisco       1:00         Mittsburgh at New Orleans       1:00
Atlanta at Philadelphia       1:15         Cleveland at St. Louis       3:00         Green Bay at Chicago       1:00         Los Angeles at Detroit       1:15         New Orleans at Washington       1:15         New York at Pittsburgh       1:15         SunDAY, DEC. 21       (FOURTERNTH WEEK)         Baltimore at Los Angeles       1:00         Cleveland at New York       1:30         Detroit at Chicago       1:00         Minnesota at Atlanta       1:15         Philadelphia at San Francisco       1:00         Mittsburgh at New Orleans       1:00
Atlanta at Philadelphia       1:15         Cleveland at St. Louis       3:00         Green Bay at Chicago       1:00         Los Angeles at Detroit       1:15         New Orleans at Washington       1:15         New York at Pittsburgh       1:15         SunDAY, DEC. 21       (FOURTERNTH WEEK)         Baltimore at Los Angeles       1:00         Cleveland at New York       1:30         Detroit at Chicago       1:00         Minnesota at Atlanta       1:15         Philadelphia at San Francisco       1:00         Mittsburgh at New Orleans       1:00
Atlanta at Philadelphia       1:15         Cleveland at St. Louis       3:00         Green Bay at Chicago       1:00         Los Angeles at Detroit       1:15         New Orleans at Washington       1:15         New York at Pittsburgh       1:15         SunDAY, DEC. 21       (FOURTERNTH WEEK)         Baltimore at Los Angeles       1:00         Cleveland at New York       1:30         Detroit at Chicago       1:00         Minnesota at Atlanta       1:15         Philadelphia at San Francisco       1:00         Mittsburgh at New Orleans       1:00
Atlanta at Philadelphia       1:15         Cleveland at St. Louis       3:00         Green Bay at Chicago       1:00         Los Angeles at Detroit       1:15         New Orleans at Washington       1:15         New York at Pittsburgh       1:15         SunDAY, DEC. 21       (FOURTERNTH WEEK)         Baltimore at Los Angeles       1:00         Cleveland at New York       1:30         Detroit at Chicago       1:00         Minnesota at Atlanta       1:15         Philadelphia at San Francisco       1:00         Mittsburgh at New Orleans       1:00
Atlanta at Philadeiphia       1:15         Cleveland at St. Louis       3:00         Green Bay at Chicago       1:00         Los Angeles at Detroit       1:15         New Orleans at Washington       1:15         New York at Pittsburgh       1:15         San Francisco at Minnesota       1:30         SUNDAY, DEC. 21       (FOURTEENTH WEEK)         Baltimore at Los Angeles       1:00         Detroit at Chicago       1:00         Minnesota at Atlanta       1:15         Philadelphia at San Francisco       1:00         Minnesota at Atlanta       1:15         Philadelphia at San Francisco       1:00         Woshington at Delas       1:30         SATURDAY, DECEMBER 27       WESTERN CONFERENCE CHAMPION-SHIP (Central vs. Coastal) at CENTRAL         DIVISION CHAMPION       SUNDAY, DECEMBER 28         EASTERN CONFERENCE CHAMPION-SHIP (Capitol vs. Century) at CAPITOL         SHUP (Capitol vs. Century) at CAPITOL
Atlanta at Philadeiphia       1:15         Cleveland at St. Louis       3:00         Green Bay at Chicago       1:00         Los Angeles at Detroit       1:15         New Orleans at Washington       1:15         New York at Pittsburgh       1:15         San Francisco at Minnesota       1:30         SUNDAY, DEC. 21       (FOURTEENTH WEEK)         Baltimore at Los Angeles       1:00         Detroit at Chicago       1:00         Minnesota at Atlanta       1:15         Philadelphia at San Francisco       1:00         Minnesota at Atlanta       1:15         Philadelphia at San Francisco       1:00         Woshington at Delas       1:30         SATURDAY, DECEMBER 27       WESTERN CONFERENCE CHAMPION-SHIP (Central vs. Coastal) at CENTRAL         DIVISION CHAMPION       SUNDAY, DECEMBER 28         EASTERN CONFERENCE CHAMPION-SHIP (Capitol vs. Century) at CAPITOL         SHUP (Capitol vs. Century) at CAPITOL
Atlanta at Philadeiphia       1:15         Cleveland at St. Louis       3:00         Green Bay at Chicago       1:00         Los Angeles at Detroit       1:15         New Orleans at Washington       1:15         New York at Pittsburgh       1:15         San Francisco at Minnesota       1:30         SUNDAY, DEC. 21       (FOURTEENTH WEEK)         Baltimore at Los Angeles       1:00         Detroit at Chicago       1:00         Minnesota at Atlanta       1:15         Philadelphia at San Francisco       1:00         Minnesota at Atlanta       1:15         Philadelphia at San Francisco       1:00         Woshington at Delas       1:30         SATURDAY, DECEMBER 27       WESTERN CONFERENCE CHAMPION-SHIP (Central vs. Coastal) at CENTRAL         DIVISION CHAMPION       SUNDAY, DECEMBER 28         EASTERN CONFERENCE CHAMPION-SHIP (Capitol vs. Century) at CAPITOL         SHUP (Capitol vs. Century) at CAPITOL
Atlanta at Philadelphia       1:15         Cleveland at St. Louis       3:00         Green Bay at Chicago       1:00         Los Angeles at Detroit       1:15         New Orleans at Washington       1:15         New York at Pittsburgh       1:15         SunDAY, DEC. 21       100         Cleveland at New York       1:30         Detroit at Chicago       1:00         Detroit at Chicago       1:00         Minnesota at Atlanta       1:15         Philadelphia at San Francisco       1:00         Minnesota at Atlanta       1:15         St. Louis at Green Bay       1:00         StHIP (Central vs. Coastal) at CENTRAL       1:30         SUNDAY, DECEMBER 27          WESTERN CONFERENCE CHAMPION-       SUNDAY, DECEMBER 28         EASTERN CONFERENCE CHAMPION-SHIP (Capitol vs. Century) at CAPITOL       DIVISION CHAMPION         SUNDAY, DECEMBER 28       EASTERN CONFERENCE CHAMPION-SHIP (Capitol vs. Century) at CAPITOL         DIVISION CHAMPION       SUNDAY, JANUARY 4         NFL CHAMPIONSHIP GAME IN HOME       CIUTY OF WESTERN CONFERENCE
Atlanta at Philadelphia       1:15         Cleveland at St. Louis       3:00         Green Bay at Chicago       1:00         Los Angeles at Detroit       1:15         New York at Pittsburgh       1:15         San Francisco at Minnesota       1:30         SUNDAY, DEC. 21       (FOURTEENTH WEEK)         Baltimore at Los Angeles       1:00         Cleveland at New York       1:30         Detroit at Chicago       1:00         Minnesota at Atlanta       1:15         Philadelphia at San Francisco       1:00         Winnesota at Atlanta       1:10         St. Louis at Green Bay       1:00         WGstington at Dallas       1:30         SATURDAY, DECEMBER 27       3:30         SATURDAY, DECEMBER 27       3:30         SATURDAY, DECEMBER 27       3:30         SATURDAY, DECEMBER 27       3:30         SUNDAY, DECEMBER 27       3:30         SUNDAY, DECEMBER 28       EASTERN CONFERENCE CHAMPION-         SUNDAY, DECEMBER 28       EASTERN CONFERENCE CHAMPION-         SUNDAY, JANUARY 4       SUNDAY, JANUARY 4         NFL CHAMPION       SUNDAY, JANUARY 4         NFL CHAMPION       SUNDAY, JANUARY 4         NFL CHAMPION       CONFER
Atlanta at Philadelphia       1:15         Cleveland at St. Louis       3:00         Green Bay at Chicago       1:00         Los Angeles at Detroit       1:15         New York at Pittsburgh       1:15         San Francisco at Minnesota       1:30         SUNDAY, DEC. 21       (FOURTEENTH WEEK)         Baltimore at Los Angeles       1:00         Cleveland at New York       1:30         Detroit at Chicago       1:00         Minnesota at Atlanta       1:15         Philadelphia at San Francisco       1:00         Winnesota at Atlanta       1:10         St. Louis at Green Bay       1:00         WGstington at Dallas       1:30         SATURDAY, DECEMBER 27       3:30         SATURDAY, DECEMBER 27       3:30         SATURDAY, DECEMBER 27       3:30         SATURDAY, DECEMBER 27       3:30         SUNDAY, DECEMBER 27       3:30         SUNDAY, DECEMBER 28       EASTERN CONFERENCE CHAMPION-         SUNDAY, DECEMBER 28       EASTERN CONFERENCE CHAMPION-         SUNDAY, JANUARY 4       SUNDAY, JANUARY 4         NFL CHAMPION       SUNDAY, JANUARY 4         NFL CHAMPION       SUNDAY, JANUARY 4         NFL CHAMPION       CONFER
Atlanta at Philadelphia       1:15         Cleveland at St. Louis       3:00         Green Bay at Chicago       1:00         Los Angeles at Detroit       1:15         New Orleans at Washington       1:15         New York at Pittsburgh       1:15         SunDAY, DEC. 21       100         Cleveland at New York       1:30         Detroit at Chicago       1:00         Detroit at Chicago       1:00         Minnesota at Atlanta       1:15         Philadelphia at San Francisco       1:00         Minnesota at Atlanta       1:15         St. Louis at Green Bay       1:00         StHIP (Central vs. Coastal) at CENTRAL       1:30         SUNDAY, DECEMBER 27          WESTERN CONFERENCE CHAMPION-       SUNDAY, DECEMBER 28         EASTERN CONFERENCE CHAMPION-SHIP (Capitol vs. Century) at CAPITOL       DIVISION CHAMPION         SUNDAY, DECEMBER 28       EASTERN CONFERENCE CHAMPION-SHIP (Capitol vs. Century) at CAPITOL         DIVISION CHAMPION       SUNDAY, JANUARY 4         NFL CHAMPIONSHIP GAME IN HOME       CIUTY OF WESTERN CONFERENCE

\_\_\_\_

MEDU.\_

\_

ALL - MAN

- 1